FC 4-760-10N 1 December 2013

# **FACILITIES CRITERIA (FC)**

# NAVY MUSEUMS AND HISTORIC RESOURCE FACILITIES



APPROVED FOR PUBLIC RELEASE; DISTRIBUTION UNLIMITED

## FACILITIES CRITERIA (FC)

#### NAVY MUSEUMS AND HISTORIC RESOURCE FACILITIES

Any copyrighted material included in this FC is identified at its point of use. Use of the copyrighted material apart from this FC must have the permission of the copyright holder.

#### U.S. ARMY CORPS OF ENGINEERS

NAVAL FACILITIES ENGINEERING COMMAND (Preparing Activity)

AIR FORCE CIVIL ENGINEER CENTER

Record of Changes (changes are indicated by  $1 \dots /1/$ )

Change No.	Date	Location

#### FOREWORD

Facilities Criteria (FC) provide functional requirements (i.e., defined by users and operational needs of a particular facility type) for specific DoD Component(s), and are intended for use with unified technical requirements published in DoD Unified Facilities Criteria (UFC). FC are applicable only to the DoD Component(s) indicated in the title, and do not represent unified DoD requirements. Differences in functional requirements between DoD Components may exist due to differences in policies and operational needs.

All construction outside of the United States is also governed by Status of Forces Agreements (SOFA), Host Nation Funded Construction Agreements (HNFA), and in some instances, Bilateral Infrastructure Agreements (BIA.) Therefore, the acquisition team must ensure compliance with the most stringent of the UFC (replace w/ FC), the SOFA, the HNFA, and the BIA, as applicable.

Because FC are coordinated with unified DoD technical requirements, they form an element of the DoD UFC system applicable to specific facility types. The UFC system is prescribed by MIL-STD 3007 and provides planning, design, construction, sustainment, restoration, and modernization criteria, and applicable to the Military Departments, Defense Agencies, and the DoD Field Activities. The UFC System also includes technical requirements and functional requirements for specific facility types, both published as UFC documents and FC documents.

FC are living documents and will be periodically reviewed, updated, and made available to users as part of the Services' responsibility for providing criteria for military construction. Headquarters, U.S. Army Corps of Engineers (HQUSACE), Naval Facilities Engineering Command (NAVFAC), and the Air Force Civil Engineer Center (AFCEC) are responsible for administration of the UFC system. Defense agencies should contact the preparing service for document interpretation and improvements. Technical content is the responsibility of the cognizant DoD working group. Recommended changes with supporting rationale should be sent to the respective service proponent office by the following electronic form: <u>Criteria Change Request</u>. The form is also accessible from the Internet site listed below.

FC are effective upon issuance and are distributed only in electronic media from the following source:

• Whole Building Design Guide web site <a href="http://dod.wbdg.org/">http://dod.wbdg.org/</a>.

Refer to UFC 1-200-01, *General Building Requirements*, for implementation of new issuances on projects.

#### AUTHORIZED BY:

JE ISM

JOSEPH E. GOTT, P.E. Chief Engineer Naval Facilities Engineering Command

#### FACILITIES CRITERIA (FC) NEW SUMMARY SHEET

#### Document: FC 4-760-10N, Navy Museums and Historic Resource Facilities

#### Superseding: None

**Description:** FC 4-760-10N, *Navy Museums and Historic Resource Facilities* represents an effort to establish uniform design and construction standards for Naval History and Heritage Command (NHHC) facilities including public museums, artifact storage and curatorial spaces, archives, secure archives, and administration. These standards will cover new construction, leased facilities and repair projects.

#### **Reasons for Document:**

• Many existing facilities are inadequate in size and condition, with insufficient heating, ventilating, and air conditioning systems. Many existing facilities are not conducive to the proper conservation, preservation, and storage of rare and historic archives, books, art and artifacts. Current storage conditions do not meet standards for collection management and risk permanent damage to artifacts.

#### Impact:

• Single, comprehensive, up-to-date criteria and standards will help to produce facilities that provide a safe, economical, and energy efficient environment for visitors, artifacts, historical documents, and art. These facilities will preserve and provide access to naval history and heritage for present and future generations.

## TABLE OF CONTENTS

CHAPTEF	R 1 INTRODUCTION	1
1-1	PURPOSE AND SCOPE	1
1-2	APPLICABILITY	2
1-3	GENERAL BUILDING REQUIREMENTS.	2
1-4	STANDARDS	2
1-4.1	National Archives and Records Administration (NARA)	2
1-4.2	National Park Service Title 36 – Parks, Forests, and Public Propert 79 (36 CFR 79).	
1-5	HISTORIC PRESERVATION COMPLIANCE.	
1-5.1	Stewardship	
1-5.2	Compliance with Laws	
1-5.3	Compliance with DoD Standards	
1-6	MUSEUM ACCREDITATION.	4
1-7	REFERENCES.	4
1-8	RESOURCES	4
1-9	GLOSSARY	4
CHAPTER	R 2 PLANNING AND LAYOUT	5
2-1	PLANNING CONSIDERATIONS	5
2-2	SPACE CRITERIA	5
2-3	FACILITY REQUIREMENTS	5
2-4	FACILITY TYPES	5
2-5	MUSEUMS	5
2-5.2	Site	6
2-5.3	Building Service Areas	7
2-5.4	Public/Private Areas.	7
2-6	HISTORIC RESOURCE FACILITIES (HRF).	
2-6.1	Administrative.	
2-6.2	Archives	11
2-6.3	Library	
2-6.4	Histories	13
2-6.5	Artifacts	13
2-6.6	Artifact Storage	

CHAPTER	3 GENERAL DESIGN REQUIREMENTS	
3-1	GENERAL	
3-2	CIVIL	
3-2.1	Site Design	
3-2.2	Water Distribution Systems	
3-2.3	Building Access.	
3-2.4	Service Areas/Loading Docks	
3-3	ARCHITECTURAL.	
3-3.1	Exterior Design	
3-3.2	Future Expansion Capability	24
3-3.3	Roofs	24
3-3.4	Windows	
3-3.5	Acoustics	25
3-3.6	Integrated Pest Management (IPM)	25
3-3.7	Interior Design.	
3-4	MECHANICAL	
3-4.1	Heating, Ventilation, and Air Conditioning (HVAC) Design	
3-5	PLUMBING	
3-5.1	Emergency Shower / Eyewash Stations and Floor Drains	
3-5.2	Compressed Air.	
3-5.3	Specialty Gases	
3-5.4	Critical Spaces	
3-6	FIRE PROTECTION.	
3-6.1	Fire Protection Design Objective.	
3-6.2	Fire Suppression Systems.	
3-6.3	Fire Alarm and Detection Systems.	
3-7	ELECTRICAL	
3-7.1	Lighting	
3-7.2	Power	
3-7.3	Emergency Power.	
3-7.3.1	Emergency Power Coordination with End User	
3-7.3.2	Connection Point Signage.	
3-7.4	Cable Television System (CATV).	

	3-7.5	Telecommunications	37
	3-8	PHYSICAL SECURITY	38
	3-8.1	Physical Security System	38
	3-8.2	Physical Security Requirements.	39
	3-8.3	Vaults	40
	3-8.4	Staff and Visitor Separation.	41
	3-8.5	Protected Area Perimeter.	41
	3-8.6	Electronic Security System (ESS)	43
C	HAPTER 4	SPECIFIC DESIGN REQUIREMENTS	47
	4-1	GENERAL	47
	4-2	MUSEUMS	47
	4-2.1	Civil	47
	4-2.2	Architectural	47
	4-2.3	Structural	51
	4-2.4	Mechanical	52
	4-2.5	Plumbing	52
	4-2.6	Fire Protection.	52
	4-2.7	Electrical	54
	4-2.8	Electronic Security System (ESS)	56
	4-3	HISTORIC RESOURCE FACILITIES (HRF).	58
	4-3.1	Civil	58
	4-3.2	Architectural	59
	4-3.3	Mechanical	62
	4-3.4	Plumbing	63
	4-3.5	Fire Protection.	63
	4-3.6	Electrical	65
	4-3.7	Electronic Security System (ESS)	66
	APPENDIX	A REFERENCES	69
	APPENDIX	B RESOURCES	75
	APPENDIX	C GLOSSARY	77
	C-1	ACRONYMS AND ABBREVIATIONS	77
	C-2	DEFINITIONS	83
	APPENDIX	D MUSEUM FUNCTIONAL DATA SHEETS	87

APPENDIX E HRF FUNCTIONAL DATA SHEETS 10	67
--	----

# FIGURES

Figure 2-1 Sample Macro Artifact Storage	14
Figure 2-2 Sample Micro Artifact Storage	14
Figure 2-3 Sample Artifact Processing Area	15
Figure 2-4 Sample UA Conservation Laboratory	16
Figure 2-5 Museum Adjacency Diagram	17
Figure 2-6 Historic Resource Facilities Adjacency Diagram	18
Figure 2-7 Archives, Library, and Histories Adjacency Diagram	19
Figure 2-8 Historic Resource Facilities – Artifact Storage Adjacency Diagram	20
Figure 2-9 Underwater Archaeology Adjacency Diagram	21
Figure 3-1 Diagram Physical Security Functions	39

## TABLES

Table 3-1   Light Sensitivity Categories	35
Table D-1 Museum – Vestibule	88
Table D-2 Museum – Lobby/Main Entrance/Visitor Services	89
Table D-3   Museum – Museum Store	91
Table D-4 Museum – Museum Store Manager Office	93
Table D-5 Museum – Security Office	94
Table D-6 Museum – Public Restrooms	95
Table D-7 Museum – Theater	
Table D-8 Museum – Docent Education/Training Room	
Table D-9    Museum – Museum Director Office	
Table D-10 Museum - Curatorial/Historian Office	
Table D-11 Museum - Computer/IT Office	
Table D-12 Museum – AV Supervisor Office	
Table D-13 Museum – Administrative Support Spaces	103
Table D-14   Museum – Conference Room	
Table D-15 Museum – Staff Break Room	105
Table D-16 Museum – Intern Staff Cluster	
Table D-17 Museum – Staff Restrooms	
Table D-18 Museum – Special Events Area	
Table D-19 Museum – Special Events Storage	110
Table D-20 Museum – Exhibit Area	
Table D-21    Museum – AudioVisual Room	
Table D-22 Museum – Education Space – Classrooms	114
Table D-23 Museum – Education Space – STEM Center	116
Table D-24 Museum – Education Space – Children's Area	118
Table D-25   Museum – Restaurant/Café	119
Table D-26 Museum – Kitchen/Catering Space	121
Table D-27 Museum – Food Service Manager Office	123
Table D-28 Museum – Exhibit Production/Maintenance	124

Table D-29 Museum – Exhibit Production Manager Office	126
Table D-29 Museum – Exhibit Production Manager Office	
Table D-30     Museum – Metal Shop       Table D-31     Museum – Lighting Shop	
Table D-32     Museum – Design and Printing	
Table D-33 Museum – Tool Room	
Table D-33     Museum – Tool Room       Table D-34     Museum – Sign and Framing Shop	
Table D-34     Museum – Sign and Framing Shop       Table D-35     Museum – Project Assembly Shop	
Table D-36 Museum – Exhibit Production Storage	
Table D-37 Museum – Collections Receiving	
Table D-37     Museum – Conections Receiving       Table D-38     Museum – Archival Collections Processing	
Table D-39 Museum – Holding and Staging Area	
Table D-40 Museum – Curatorial Research Lab	
Table D-40     Museum – Culatonal Research Lab       Table D-41     Museum – Artifact Storage (Clean Room)	
Table D-41     Museum – Annact Storage (Clean Room)       Table D-42     Museum – Building Manager Office	
Table D-42     Museum – Building Management Storage	
Table D-43     Museum – Building Management Storage       Table D-44     Museum – Janitorial Space	
Table D-44     Museum – Samonal Space       Table D-45     Museum – Break Room - Building Staff	
Table D-46 Museum – Elevators	
Table D-40     Museum – Elevators       Table D-47     Museum – Elevator Machine Room	
Table D-47 Museum – Electrical Room	
Table D-46     Museum – Electrical Room       Table D-49     Museum – Telecom Room	
Table D-49 Museum – Telecom Room.	
Table D-50     Museum – ESS Closet       Table D-51     Museum – Mechanical Rooms	
Table D-51     Museum – Mechanical Rooms       Table D-52     Museum – Stairwells	
Table D-52     Museum – Stanweits       Table D-53     Museum – Loading Dock(s)	161
Table D-53     Museum – Loading Dock(s)       Table D-54     Museum – Shipping and Receiving	
Table D-54     Museum – Shipping and Receiving       Table D-55     Museum – Equipment Storage	
Table D-35 Museum – Equipment Storage         Table E-1 HRF – Archives and Library – Unclassified Research Room	169
Table E-2 HRF – Archives – Reception Area	
Table E-2     Archives – Reception Area       Table E-3     HRF – Archives – Office Space	
Table E-3 TIKT – Archives – Office Space	
Table E-5 HRF – Archives – Classified Research	
Table E-6 HRF – Archives – Declassification	
Table E-7 HRF - Archives - Classified Cold Storage	
Table E-7     Tikit - Archives - Classified Cold Storage       Table E-8     HRF – Archives - Unclassified Cold Storage	
Table E-8     First - Archives - Unclassified Cold Storage       Table E-9     HRF - Archives - Unclassified Storage	
Table E-9 Tilt     Archives – Onclassified Storage       Table E-10 HRF – Archives – Classified Storage	
Table E-10     HRF – Archives – Secure Space	
Table E-11     HRF – Archives – Classified Processing	
Table E-12     First - Archives - Classified Frocessing       Table E-13     HRF – Archives - Decontamination Room	
Table E-14 HRF – Archives - Classified Receiving         Table E-15 HRF – Library – Office Space	
Table E-15       HRF – Library – Reference/Circulation Desk	
Table E-10     HRF – Library – Reference/Circulation Desk       Table E-17     HRF – Library – Catalog Area	
Table E-17     HRF – Library – Catalog Area       Table E-18     HRF – Library – Book Stack Area	106
Table E-10     HRF – Library – Book Stack Area       Table E-19     HRF – Library – Special and Rare Collection	
Table E-19 HRF – Library – Special and Rafe Collection	
$ a_{N}  \in L^{-2} \cup   N   = L D  a  y  =  A \in S(  D   \in U \setminus S(  a  ) \cap V(  A  ) =  A   a   a   a   a   a   a   a   a   a $	∠00

Table E 21 HDE Historica, Office Space	202
Table E-21 HRF – Histories – Office Space         Table E-22 HRF – Histories – Conference Room	
Table E-22 HRF – Histories – Conference Room	
Table E-24     HRF – Histories – Storage Room	
Table E-25     HRF – Histories – Oral History Room	
Table E-26       HRF – Histories – Classified Oral History Room	
Table E-27       HRF – Histories – Classified Office Space	
Table E-28       HRF – Artifact – Office Space	
Table E-29       HRF – Artifact – Conference Room	
Table E-30 HRF – Artifact – Record Storage	
Table E-31 HRF – Artifact – Technical Library	
Table E-32    HRF – Artifact – Conservation Area	
Table E-33 HRF - Artifact – Uniform and Textile Storage	
Table E-34 HRF – Artifact – Micro Artifact Storage	
Table E-35         HRF – Artifact – Processing Area	
Table E-36 HRF – Artifact – Macro Artifact Storage	
Table E-37 HRF – Artifact – Cold Storage	224
Table E-38 HRF – Artifact - Classified Storage	226
Table E-39 HRF – Artifact – Weapons Storage	
Table E-40 HRF – Artifact – Weapons Work/Research Area	230
Table E-41 HRF – Artifact – Photo Room	
Table E-42 HRF – Artifact – Artifact Loan Processing	234
Table E-43 HRF – Artifact – Decontamination Room	
Table E-44 HRF – Artifact – Accessioning Area	237
Table E-45 HRF – Artifact – Workshop	
Table E-46 HRF – Artifact – Shipping/Receiving Room	241
Table E-47 HRF – Artifact – Equipment Storage	
Table E-48 HRF – Artifact – Supply Storage	
Table E-49 HRF – Artifact – Exterior Storage Pad	
Table E-50 HRF - Art – Office Space	
Table E-51 HRF – Art – Artist-in-Residence	247
Table E-52 HRF – Art – Break Area	
Table E-53 HRF – Art – Framing Room	249
Table E-54 HRF – Art – Processing Area	250
Table E-55 HRF – Art – Accessioning Area	
Table E-56 HRF – Art – Storage	
Table E-57 HRF – Art – Secure Storage	256
Table E-58 HRF – Art – Crate Storage	
Table E-59 HRF – UA – Office Space	
Table E-60 HRF – UA – Director Office	
Table E-61 HRF – UA – Conference Room	
Table E-62 HRF – UA – Break Area	
Table E-63 HRF – UA – Secure Library	
Table E-64 HRF – UA – Map/Drafting/Archives Room	
Table E-65 HRF – UA – Collections Storage	
Table E-66     HRF – UA – Small Object Storage	
Table E-60     HRF – UA – Boat Storage	
Tuble L 07 That OA Doal Oloraye	21

	HRF – UA – Dive Locker and Remote Sensing Equipment	
	HRF – UA – Field Equipment	
Table E-70	HRF – UA – Demonstration Laboratory	275
Table E-71	HRF – UA – Conservation Laboratory	277
Table E-72	HRF – UA – Photo Room	279
Table E-73	HRF – UA – Cold Storage	281
Table E-74	HRF – UA – X-Ray Room	283
Table E-75	HRF – UA – Chemical Storage	285
Table E-76	HRF – UA – Outdoor Treatment Tanks and Equipment Storage	286
Table E-77	HRF – UA – Object Receiving/Processing	288
Table E-78	HRF – UA – Hazardous Material	290
Table E-79	HRF - Entries/Vestibule	291
Table E-80	HRF – Public Restroom	292
Table E-81	HRF – Staff Restrooms	293
	HRF – Janitorial Space	
Table E-83	HRF – Facilities Management Storage	295
Table E-84	HRF – Elevators	296
Table E-85	HRF – Freight Elevator	297
Table E-86	HRF – Elevator Equipment Room	298
Table E-87	HRF – Stairwells	299
	HRF – Electrical Room	
Table E-89	HRF – Telecommunications/Server Room	301
Table E-90	HRF – Server Room	302
Table E-91	HRF – ESS Closet	303
Table E-92	HRF – Mechanical Room	304
Table E-93	HRF – Shipping/Receiving	305
Table E-94	HRF – Recycling Room	306
Table E-95	HRF – Equipment Storage Area	307
Table E-96	HRF – Loading Dock	308

This Page Intentionally Left Blank

#### CHAPTER 1 INTRODUCTION

#### 1-1 PURPOSE AND SCOPE.

This FC provides requirements for evaluating, planning, programming, and designing two facility types:

- Navy Museum Protects and displays precious naval artifacts, documents and art portraying the Navy's rich military history and offers visitors, including Navy personnel, their families, retirees, recruits and the general public, an important glimpse into their cultural heritage.
  - Plans, designs, and fabricates exhibits and displays.
- Historic Resource Facility (HRF) There are several functional areas which are included in HRFs. Although HRF is listed as a facility type, its functional areas may be co-located within a single facility or built as separate structures. See Chapter 2 for additional planning information. HRFs serve the following functions:
  - As an archive depository that consists of operational and administrative records of SECNAV, fleet, major commands, and other organizations and individuals stored in paper, microform and electronic form.
  - As a library to hold collections of books, journals, maps, charts, records, and other valuable items deemed important to the Navy for the purpose of research, analysis, and writing about naval history and related topics as well as for the purpose of preserving important icons of the Navy's heritage.
  - Executes the responsibilities of the Director of NHHC/Curator of the Navy and ensures proper documentation, cataloging, accountability, and preservation of historical art, property, artifacts, and collections.
  - Develops and administers exhibit programs, including collecting, selecting, and researching exhibit materials.
  - Manages and oversees historical underwater archaeology, conservation projects, and activities that relate to the Curator of the Navy.

The information in this FC applies to the design of all new construction projects, to include additions, alterations, and renovation projects.

This FC is organized to provide the data and criteria needed at each stage of the project development process. It also applies to the procurement of design/build services for the above noted projects. Alteration and renovation projects should update existing

facilities to meet the guidance and criteria within budgetary constraints. Some Core UFCs provide guidance and requirements on renovation and alteration projects relative to thresholds and triggers. A list of the Core UFCs is included in UFC 1-200-01, *General Building Requirements*. This FC is not intended as a substitution during design for thorough review by individual program managers and operations staff.

## 1-2 APPLICABILITY.

This FC is intended as a source of basic architectural and engineering information for all individuals involved in the planning, design, construction or evaluation of museums and historic resource facilities. Architects and Engineers (A/Es) that provide design services will use this FC under the direction of NAVFAC. Installation and facility planning personnel will use this FC, in conjunction with other required planning documents, for programming new or replacement facilities, pre-design planning, or assessing the extent of improvements required in an existing museum or historic resource facility in order to achieve the standard established herein.

#### 1-3 GENERAL BUILDING REQUIREMENTS.

Comply with UFC 1-200-01, *General Building Requirements*. UFC 1-200-01 provides applicability of model building codes and government unique criteria for typical design disciplines and building systems, as well as for accessibility, antiterrorism, security, high performance and sustainability requirements, and safety. Use this FC in addition to UFC 1-200-01, as well as the UFCs and other government criteria referenced therein.

#### 1-4 STANDARDS.

Museum and Historical Resource Facility standards are critical to ensure the longevity of historical artifacts and to share U.S. naval history with the public. Museums and HRFs are not the Navy's typical operational facilities. These facilities require a unique set of standards to allow the Navy to meet its mission. The intent of this FC is to reference existing standards to the greatest extent possible, supplemented by new standards for these facilities which have unique requirements. Where conflicts occur between additional referenced documents, this FC will have precedence.

## **1-4.1** National Archives and Records Administration (NARA).

NARA standards are the guiding documents for the following functional areas which are included in this FC:

- Navy Museums Archival Processing
- Navy Historic Resource Facilities Archives, Library, and Histories, as well as for common functional space shared by these groups

NARA 1571 directive establishes structural, environmental control, fire safety, preservation, and security standards for archival storage conditions in NARA archival facilities. 36 CFR, Chapter XII, Subpart B, 1234.10-14, Facility Standards for Records Storage Facilities establishes civil, architectural, structural, environmental control, and fire safety standards for records storage in NARA storage facilities. 36 CFR 1234.20

explains what rules apply if there is a conflict between NARA standards and other regulatory standards that a facility must follow.

# 1-4.2 National Park Service Title 36 – Parks, Forests, and Public Property, Part 79 (36 CFR 79).

For purposes of this FC, 36 CFR 79, Curation of Federally-Owned and Administered Archaeological Collections, is federal law and therefore also applies to the artifacts and underwater archaeological collections under the jurisdiction of the NHHC.

The regulations in this part establish definitions, standards, procedures and guidelines to be followed by Federal agencies to preserve collections of prehistoric and historic material remains, and associated records, recovered under the authority of the Antiquities Act, the Reservoir Salvage Act, Section 110 of the National Historic Preservation Act or the Archaeological Resources Protection Act.

## 1-5 HISTORIC PRESERVATION COMPLIANCE.

#### 1-5.1 Stewardship.

The Department of Defense remains a leader in the federal government in balancing new construction projects with the protection of historic properties. According to SECNAVINST 4000.35A, "The DON is a large scale owner of historic buildings, districts, archaeological sites, ships, aircraft and other cultural resources. Protection of the components of the nation's heritage is an essential part of the defense mission, and the DON is committed to responsible cultural resources stewardship." The Department of Defense abides by federal legislation on protecting cultural resources, and issues its own complementary policies for stewardship.

## 1-5.2 Compliance with Laws.

Museum and Historic Resource Facility projects related to existing facilities on or eligible for the National Register of Historic Places must comply with federal laws regarding cultural resources including the National Historic Preservation Act and the Archaeological Resources Protection Act. Navy personnel need to determine possible adverse effects upon an historic structure and/or archaeological resource during project development and consult accordingly. The Navy is required to identify, protect and nominate historic properties to the National Register of Historic Places. NAVFAC HQ develops policy statements and other forms of guidance, maintains and interprets data, and produces reference and promotional materials.

## 1-5.3 Compliance with DoD Standards.

Conversely, historic preservation compliance does not negate the requirement to implement DoD policy. Federal agencies are always the decision maker in the Section 106 process of the National Historic Preservation Act. Navy Cultural Resource managers work directly with naval installations, state historic preservation offices and other interested parties to implement the Section 106 process.

## 1-6 MUSEUM ACCREDITATION.

One of the goals set forth in OPNAVINST 5450.342 for the NHHC's outreach mission is to sustain a fully accredited "Smithsonian class" Navy museum network. Use of this FC will provide facilities that meet requirements of the American Alliance of Museums' *National Standards and Best Practices.* Note that museum accreditation by the American Alliance of Museums involves a wide range of issues beyond planning and facility-related requirements such as a Code of Ethics, fundraising, and other operational needs.

#### 1-7 REFERENCES.

Appendix A contains a list of references used in this document. The publication date of the code or standard is not included in this document. In general, the latest available issuance of the reference should be used.

#### 1-8 RESOURCES.

Appendix B contains additional resource materials for planners and designers of Museums and Historic Resource Facilities.

#### 1-9 GLOSSARY.

Appendix C contains acronyms, abbreviations, and definitions.

## CHAPTER 2 PLANNING AND LAYOUT

## 2-1 PLANNING CONSIDERATIONS.

The content of Chapter 2 provides guidelines and information needed for planning and programming Navy Museums and Historic Resource Facilities. Development planning and the programming of facility space and other requirements may be different for each project depending upon the unique factors regarding each facility. Review applicable programmatic requirements based on facility location, master plan development, landmark status, or site security requirements that may be part of larger site context requirements.

## 2-2 SPACE CRITERIA.

Museum and Historic Resource Facility space needs are site and mission specific and must be individually programmed based on a facility study. Actual size must be determined during the planning phase using UFC 2-000-05N (P-80), *Facility Planning Criteria for Navy and Marine Corps Shore Installations* and UFC 3-101-01, *Architecture*.

## 2-3 FACILITY REQUIREMENTS.

In developing the space program for an individual facility, consider the issues of overall building design and relationships discussed in Chapters 3, 4 and 5. The adjacency diagrams at the end of Chapter 2 do not indicate sizes of spaces. The diagrams should be used as guidance for space functional relationships including adjacencies and flow.

## 2-4 FACILITY TYPES.

- Museums.
- Historic Resource Facilities.

## 2-5 MUSEUMS.

Each museum should be planned and sized based on the mission of the facility, the type and size of the planned collections, and the projected audience. Most museums have non-government organizations (NGO) which should be included in the planning, design and operations of revenue-generating spaces. These spaces may include, but are not limited to: parking, museum store, theater, food service, and special events area(s). See Figure 2-5, Museum Adjacency Diagram, for additional guidance.

The goals of museum planning are:

 to provide space and facilities that are both aesthetically pleasing and effective in preserving and interpreting museum collections for museum visitors; • to establish and/or maintain an institution which can perform these functions efficiently and sustainably.<sup>1</sup>

# 2-5.2 Site.

## 2-5.2.1 Location.

Visibility, access, and convenience are all contributing factors to the success of a museum. If possible, locate public museum facilities outside the secured perimeter of the base to enable unrestricted public access. If located on base, the museum should be readily accessible from the main entrance to the base. Locate museum facilities near existing transportation alternatives to provide various options for visitors. A museum's location along a prominent thoroughfare or in a key district of a community, such as a housing, shopping, or recreational area, increases its visibility to its audience. If the museum has multiple buildings, locate the museum and resource facilities near each other to reduce travel time between buildings and to minimize potential exposure of collections. Consider desirable natural site features such as terrain. Existing natural site features may be incorporated into required site elements like antiterrorism standoff distances or vehicle barriers that may help to blend the facility into the natural setting of the site. Though it may not be possible in certain areas, it is desirable to have the museum located above the 500 year flood pain or have critical artifacts protected to this level. See Chapter 3 for minimum design requirements.

# 2-5.2.2 Size.

It is desirable to have a minimum level terrain site area of approximately two or three times the gross area of the building. This size will allow for proper truck access to loading dock areas, parking and other site features such as attractive landscaping and monuments. More area may be needed if the site has any special features, such as natural ravines, existing specimen trees, or rock outcroppings to be preserved. The loading dock will serve as a space for material shipping and receiving, as well as a place for building waste removal. When sizing, consider shipments and large collection items that will enter the facility through the loading dock. A preliminary site design should be prepared to ensure the basic building and site criteria can be accommodated. Site size should provide for future expansion, if practical.

# 2-5.2.3 Access.

New construction, additions, and renovations of existing facilities must be designed and constructed to meet accessibility requirements of the Architectural Barriers Act Accessibility Standard (ABAAS) for DoD Facilities. All functional areas must be barrier-free and accessible to persons with disabilities. Site and building designs should enable persons with disabilities to act independently and enjoy the full range of programs provided. Level changes may be included but must be accommodated by ramps suitable for wheelchair users, both indoors and outdoors. Include access to all areas

<sup>&</sup>lt;sup>1</sup> B. Lord, G. Dexter Lord, L. Martin, "Museum Planning" in *MANUAL OF MUSEUM PLANNING*, 3rd Edition, 2012

and facilities, including staff and work areas, restrooms, water fountains, and communication devices.

Consider service road access for loading dock/service entrance and emergency vehicles. Along with parking area(s) and service road, consider group tour bus drop off area(s) with the access planning. When possible, provide two (2), two-way access drives to separate service vehicles/truck access from privately owned vehicle parking area access. Provide bicycle racks in a secure location near the facility entrance.

## 2-5.3 Building Service Areas.

Provide an interior off-loading area separated from the remainder of the building by a second overhead coiling door to accommodate the staging and delivery of materials and collections. After the items have been processed, they will proceed either to the collections or the exhibit areas. Minimum size of the overhead coiling door is 8 ft. (2.4m) wide by 8 ft. (2.4m) high, but larger sized doors may be required based on the size and type of collection materials. To accommodate the movement of items, the loading dock must be connected to each of these other spaces by corridors which have the same minimum width as the overhead coiling door. All interior doors and openings along these access routes must accommodate a minimum height dimension equal to the height of the overhead coiling door. The general collections storage space is required to be adjacent to the loading dock. To minimize the possibility of contamination of exhibits and collections due to a common path with the trash, locate a trash room separated from, but accessible to the loading dock. If the loading dock is used to receive food, provide a separate path of travel for food items to the food service area, thereby isolating museum exhibits and collection storage areas.

## 2-5.4 Public/Private Areas.

Separation between public and non-public, more secure spaces should be a planning consideration for museum facilities. Public functions, including exhibition halls, theaters, food service, public toilets and museum store should be located near the main building lobby. Elevators should be visible from the main entrance.

## 2-5.4.1 Public Areas.

## 2-5.4.1.1 Lobby.

Plan for all visitors to enter the museum through one common entrance unless the size of the facility and expected visitor count require a separate bus/group entrance. Visitor areas should be continuously monitored by the facility's video surveillance system. Provide space for possible security desk and screening equipment. If possible, provide queuing space in front of security/inspection stations inside lobby.

## 2-5.4.1.2 Museum Store.

The museum store must be in close proximity to the main entrance and lobby. Provide adjacent office for museum store manager, storage area and packing area.

## 2-5.4.1.3 Toilets.

In addition to public toilets, provide family toilets in the same area. For facilities where high visitation by children is anticipated, consider child-size toilet fixtures and mounting heights in family toilet. Provide drinking fountains in this area.

Provide separate staff-only restrooms in non-public areas of the building.

## 2-5.4.1.4 Visitor Services.

Plan visitor services area to include coatroom, storage for loaner wheelchairs, strollers, or walkers, and possible first aid room. Consider providing locker storage for visitor accommodation. Include display and storage space for printed materials for visitors, easily accessible to front visitor reception counter. Locate visitor services adjacent to lobby and public toilets.

#### 2-5.4.1.5 Food Service.

Any requirement for food service must be approved under a coordinated business financial management plan. Food service operations for each facility should be determined based on mission and projected visitor needs. Food service may range from vending machines/self-service café to full-service restaurant. Food service should be located adjacent to the lobby or special events area. Consider location of food service to allow for outdoor dining space as well as convenience to the education space. Food service must be separated from collections storage areas.

Locate separate catering kitchen and beverage vault adjacent to main food service facilities in order to isolate food preparation, storage, and service areas from the museum exhibits and collections. The catering kitchen should be zoned for possible after-hours use.

#### 2-5.4.1.6 Theater.

Theater should be sized and designed based on the museum exhibits, mission and expected visitor count. The theater should accommodate large presentations and varied media viewing. It should incorporate fixed seating, a focal point stage or platform, projection room, and AV systems. Theater location should be adjacent to lobby, special events area and exhibits, with the option for after-hours use. Consideration must be given to NFPA 101, Life Safety Code<sup>®</sup>, compliance regarding lobby design relative to required egress width from the theater.

## 2-5.4.1.7 Special Events Area.

Consider providing a space adjacent to the lobby which can function as a gathering space for larger group events such as change-of-command and retirement ceremonies, youth and educational functions, receptions and parties. This space can also serve as an exhibition hall for museum displays which provide a "wow-factor" and an enticing introduction to the overall museum collections. This area should be zoned to allow for after-hours use.

## 2-5.4.1.8 Exhibit Space.

The exhibit areas should consist of minimal fixed items. Recommend involvement of an exhibit designer early in the design process. Planning considerations which must be decided early in the process include the following:

- Determine if there will be fixed walls and/or panels.
- Determine if there will be an exposed or finished ceiling design (e.g. black or white box, high or low bay).
- Determine if the exhibits will follow a linear progression or an open plan.

Exhibit space should have a minimum clear ceiling height of 12 ft (3.7m).

## 2-5.4.1.9 Education Space.

Provide classroom space to educate young adults and children in naval history through special programs and outreach activities. Provide large, flexible space with folding partitions to accommodate smaller groups. Larger museum facilities may include Science, Technology, Engineering and Mathematics (STEM) laboratories, possibly located throughout the museum near specific exhibit areas. Provide outdoor education space if possible. The education space should be zoned to allow for after-hours use.

#### 2-5.4.2 Private Areas.

#### 2-5.4.2.1 A/V Room(s).

Locate near exhibit space and theater. Multiple A/V Rooms may be required based on exhibit layout.

## 2-5.4.2.2 Exhibit Production/Maintenance Spaces.

The size and functions within exhibit production and maintenance spaces will vary depending on whether exhibits are produced off-site or in-house. In-house exhibit production may require planning for separate spaces for the following functions:

- Tool Room
- Sign and Framing Shop
- Lighting Shop
- Metal Shop
- Project Assembly Room
- Dust Collection Room

#### 2-5.4.2.3 Collections Storage.

Collections storage should be located near exhibit space as well as the shipping/receiving area. If a freight elevator is required, it should be located in close

proximity to the collections storage area. The collections storage area must be located remotely from any break rooms, vending areas or food service operations.

## 2-5.4.2.4 General Storage.

Provide storage space for building maintenance supplies. Provide storage space for furnishings and equipment required for functions in the special events area and the catering kitchen.

## 2-5.4.2.5 Mechanical/Electrical.

Provide a buffer between mechanical and finished public space to prevent potential problems of noise, vibration and odors.

## 2-5.4.2.6 Office Space.

Design administrative space for long-term flexibility and possible future reconfigurations. Open plans, with a high use of workstations rather than closed offices, have a greater degree of efficiency and flexibility, and provide easier distribution of heating, cooling and natural light to the work areas. Where private office space is required, consider the use of demountable partitions for flexibility. Provide administrative support space adjacent to offices including conference rooms, training rooms, copy/mail rooms, file rooms, and supply rooms. Provide staff break room with refrigerator, microwave and sink. Follow planning guidance and criteria per UFC 4-610-01, *Administrative Facilities*.

# 2-6 HISTORIC RESOURCE FACILITIES (HRF).

Historic Resource Facilities should be planned and sized based on the site and missionspecific functions of the facility. Functional areas that may be a part of this facility include Administrative Space, Archives, Library, Histories, Artifacts, Art, and Underwater Archaeology. See Figure 2-6, Historic Resource Facilities Adjacency Diagram, for additional guidance.

## 2-6.1 Administrative.

Provide administrative and support space (break rooms, copy rooms, conference space, supply storage rooms) for the Historic Resource Facility. Note that a planning goal is to share as many administrative and support spaces as possible depending upon which functional groups are combined in one building. For example, Archives office space may be combined with Histories and Library office space if these functions are within one facility. Likewise, if NHHC Command Administration shares space in the HRF, common administration and support spaces may be shared with one or more of the other functional areas. Follow planning guidance and criteria per UFC 4-610-01, *Administrative Facilities*.

## 2-6.2 Archives.

Navy Archives mission is to collect, preserve, arrange, describe, catalog and make available for use the official documents, personal papers, and oral histories relating to the US Navy and Navy personnel. See Figure 2-7, Archives, Library, and Histories Adjacency Diagram, for additional guidance.

#### 2-6.2.1 Archives – Office Space.

Provide general administrative office space including reception area for Archives visitors. Locate adjacent to research area for unclassified documents. Locate adjacent to exterior walls to allow for windows and daylighting. Consider a separate staff entrance to reduce disruption to researchers in the reference and research areas.

#### 2-6.2.2 Archives – Classified Receiving.

Provide secure, open and flexible space adjacent to Loading Dock, Archives – Decontamination Area, and Archives – Classified Processing.

#### 2-6.2.3 Archives – Decontamination.

Provide a secure classified space for the inspection and decontamination of archives prior to entering the HRF. Note that unclassified materials may be handled in this classified space. Two separate decontamination spaces are not required for unclassified and classified decontamination. Locate adjacent to Archives - Classified Receiving and Archives - Classified Processing.

#### 2-6.2.4 Archives – Declassification.

Provide a secure classified space to be used for mandatory declassification reviews of archival materials. Locate adjacent to Archives – Classified Research.

## 2-6.2.5 Archives – Classified Research.

Secure Archives includes space for classified document research. This secure space should be located near Archives – Office Space, Archives - Classified Archives Storage, Archives – Declassification.

## 2-6.2.6 Archives and Library – Unclassified Research.

Provide a shared public research space for unclassified Archives and Library documents. This space should be located adjacent to the Entry, Archives – Office Space, and Library – Reference and Circulation for more convenient public access.

## 2-6.2.7 Archives – Unclassified Archives Storage.

Archives include space for unclassified archives storage. This space should be located adjacent to the Archives - Classified Processing, Archives – Unclassified Cold Storage, and Archives – Classified Storage.

## 2-6.2.8 Archives – Classified Archive Storage.

Secure Archives includes space for top secret archival storage. This secure space should be located adjacent to Archives –Classified Processing, Archives – Classified Cold Storage, and Archives – Unclassified Storage. Classified Archive Storage should be located near Archives – Office Space, Archives – Classified Research, and Archives - Declassification.

## 2-6.2.9 Archives – Secure Space.

Secure Space is a compartmented area located within Classified Archives Storage. Include JWICS access. Refer to the section in Chapter 3 entitled, "Physical Security Requirements" for additional security requirements for this space.

#### 2-6.2.10 Archives – Cold Storage.

Provide Archives – Cold Storage in a central, easy-to-access location due to heavy use of this functional area. Research and Reference areas should be adjacent, but separate. Provide both classified and unclassified Cold Storage for negatives, photos, microform, motion recordings and sound recordings.

#### 2-6.3 Library.

Navy Department Library is the only functional group that allows visitors direct access to research materials. The library should be located at the front of the facility because it requires the most public interaction. The library must have controlled access via a single location which includes inventory control sensors. Follow library planning guidance and criteria per UFC 4-740-20, *Libraries*. See Figure 2-7, Archives, Library, and Histories Adjacency Diagram, for additional guidance.

#### 2-6.3.1 Library – Reference/Circulation Area.

Provide reference/circulation area located adjacent to the main entry, book stacks, and Archives and Library - Unclassified Research Room. Rare books/special collections room and restricted research room should be located within clear visible sight from the reference/circulation area.

## 2-6.3.2 Library – Books Stacks.

Provide space for the book stacks located centrally in the space adjacent to the Reference/Circulation area and within easy access to the Archive and Library Unclassified Research Room.

## 2-6.3.3 Library – Rare Books/Special Collections Room.

Provide separate room for rare books and special collections with restricted access and alarm system. The rare books/special collections room should be located adjacent to the Restricted Research Room.

#### 2-6.3.4 Library – Restricted Research Room.

Provide restricted access research room located adjacent to the rare books/special collections room. This room should have interior windows visible from the circulation desk for monitoring.

#### 2-6.3.5 Library – Cataloging Area.

Provide cataloging area adjacent to or within the office space.

#### 2-6.3.6 Library – Office Space.

Provide general administrative office space for library staff with exterior windows for daylighting and views if possible.

#### 2-6.4 Histories.

Histories functional group researches and analyzes printed, artifact and oral sources as evidence for articles, reports, monographs and published books. Provide additional space in Historian Office area for numerous bookcases and storage cabinets. Provide separate room for Histories microform viewing and storage. Include separate spaces for conducting classified and unclassified oral histories. Include space for historian office within overall secure boundary. The Histories space is administrative and should be located adjacent to the Archives and Library functional areas. See Figure 2-7, Archives, Library, and Histories Adjacency Diagram, for additional guidance.

#### 2-6.5 Artifacts.

The Artifacts functional grouping is guided by the need for appropriate storage facilities for a wide variety of historic artifacts and modern conservation capabilities including Macro and Micro Artifact Storage, as well as the Navy Art Collection.

#### 2-6.6 Artifact Storage.

Artifact Storage includes general storage space for Macro and Micro Artifact collections as well as support spaces for Loan Artifact Processing, Shipping and Receiving, Technical Library, Record Storage, and Photo Room. Locate general and support spaces adjacent to both Macro Artifact Storage and Micro Artifact Storage. Provide for classified, sensitive, weapons and high-value storage.

#### 2-6.6.1 Macro Artifact Storage.

Provide room for Macro Artifact bulk storage. In addition, provide an area for Macro Artifact Processing. See Figure 2-1 for example of Macro Artifact Storage.



#### Figure 2-1 Sample Macro Artifact Storage

Maryland Archaeological Conservation Laboratory, Jefferson Patterson Park & Museum

#### 2-6.6.2 Micro Artifact Storage.

Provide room for Micro Artifact Storage to include area for Micro Artifact Processing. In addition, provide specialized areas for Conservation, Uniform/Textile Storage, Cold Storage, and Secure Weapons Storage. Specialized storage areas should be located adjacent to Micro Artifact Storage. See Figure 2-2 for example of Micro Artifact Storage. Storage. See Figure 2-2 for example of Micro Artifact Storage. Storage. See Figure 2-2 for example of Micro Artifact Storage. Storage. See Figure 2-3 for example of Artifact Processing Area. See Figure 2-8, Historic Resource Facilities – Artifact Storage Adjacency Diagram, for additional guidance.



## Figure 2-2 Sample Micro Artifact Storage

Museum Support Center, Fort Belvoir, VA



Figure 2-3 Sample Artifact Processing Area

Museum Support Center, Fort Belvoir, VA

#### 2-6.6.3 Navy Art Collection.

NHHC is the principal custodian of the Navy's art/painting heritage. The mission of the Navy Art Collection is to collect, document, preserve, and exhibit art that is significant to the history of the Navy for service personnel and for the public, as well as to promote the creation of art through the Navy Art Program.

The Art Collection space includes the following areas: Administrative space including studio for resident office, Processing, Art Gallery Art Storage, Framing Room, Accessioning, and Secure Storage. The collocation of the Navy Art Collection non-exhibit functions and the Artifacts conservation, distribution, and storage functions allows for a consolidated facility, appropriate storage methods, and improved distribution of Navy assets. Separate art galleries may be located at Navy museums.

#### 2-6.6.4 Underwater Archaeology.

Underwater Archaeology (UA) is the center of expertise and recognized authority for the Department of the Navy in all matters related to science of underwater archaeology, identification, research, analysis, interpretation, preservation, conservation, inventory, and management of Navy's historic ship and aircraft wrecks and their associated contents.

The functions of UA are not easily grouped with other functions found in the HRF. UA is most closely associated with the Artifact Storage function and has been shown in Figure 2-6 to be adjacent to Artifact Storage. There are also functional relationships between UA, NHHC Command Administration, and the museum functional group. See Figure 2-9, Underwater Archaeology Adjacency Diagram for additional guidance.

#### 2-6.6.4.1 UA - Administration.

Provide UA offices and support space to include a conference room, secure library, break room, map room, and copier room. Provide a demonstration lab space which is adjacent to the conservation laboratory space.

#### **2-6.6.4.2** UA – Conservation Laboratory.

Locate adjacent to UA offices and demonstration lab space in a visible way to facilitate tours. Conservation laboratory should be large enough to accommodate increasing collection. Locate lab adjacent to loading dock. Provide overhead crane. Provide adjacent space for equipment storage, forklift storage, boat storage, chemical storage, cold storage, x-ray machine, and dive operation facility with storage for dive gear and remote-sensing equipment. Plan for adjacent outdoor tanks. See Figure 2-4 for example of UA Conservation Laboratory.



#### Figure 2-4 Sample UA Conservation Laboratory

Maryland Archaeological Conservation Laboratory, Jefferson Patterson Park & Museum

#### 2-6.6.4.3 UA – Collections Storage.

Provide a large, open bay storage area with an adjacent space or space within the large storage area for smaller object storage.

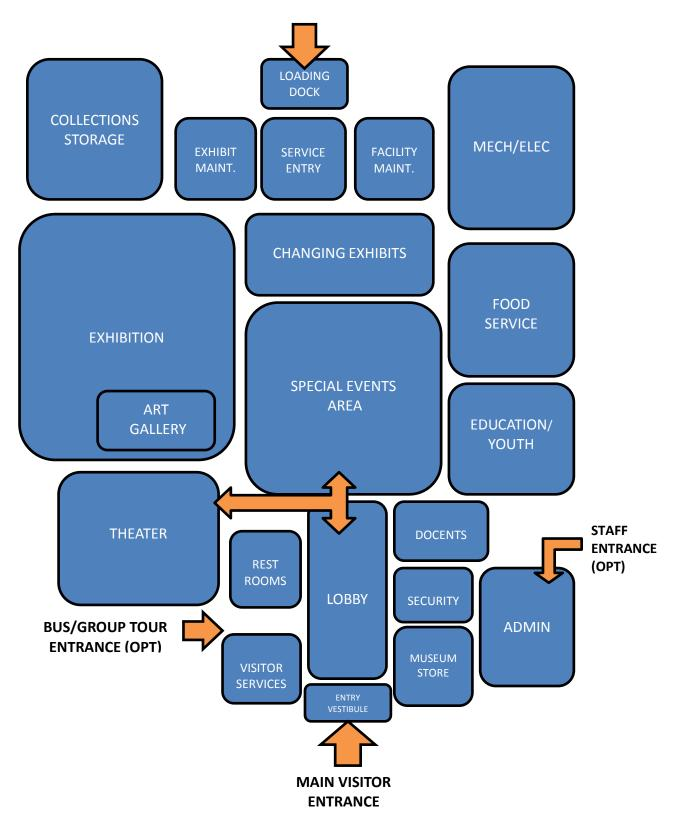


Figure 2-5 Museum Adjacency Diagram

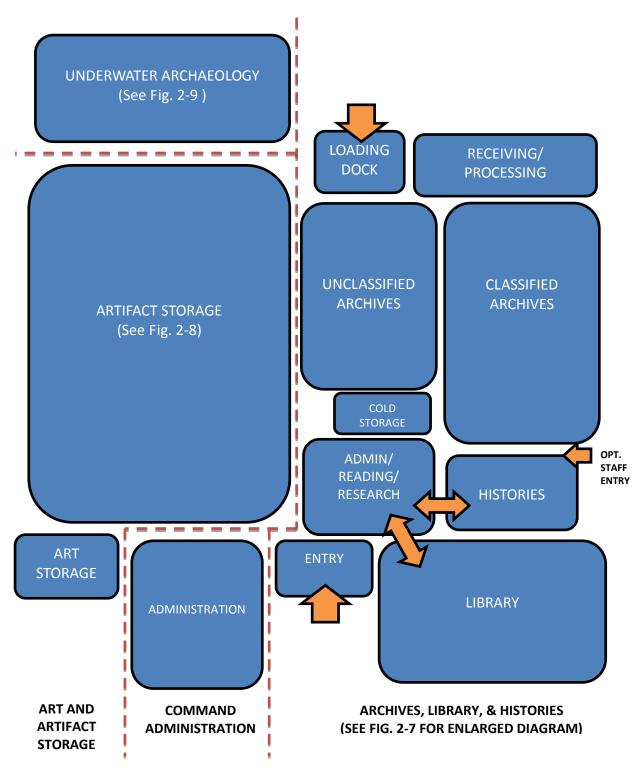


Figure 2-6 Historic Resource Facilities Adjacency Diagram

Note: Dashed lines indicate that these functional areas may be located in separate facilities.

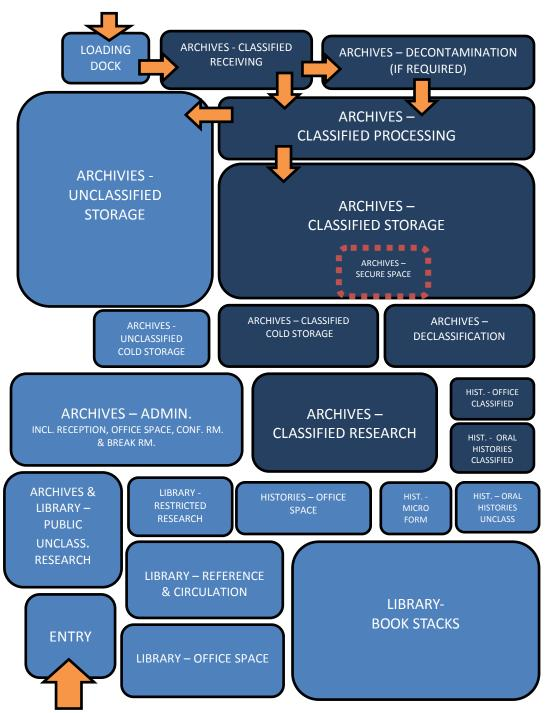
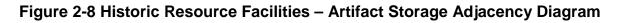
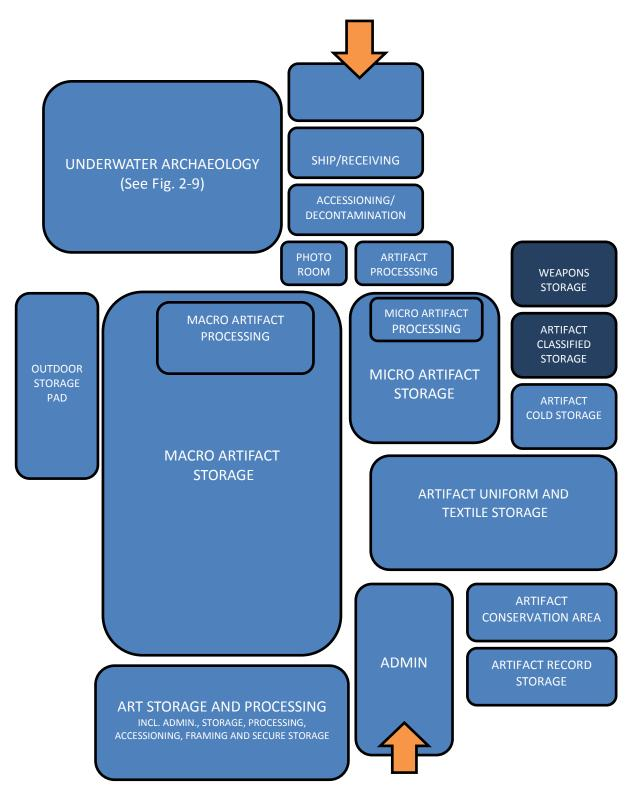


Figure 2-7 Archives, Library, and Histories Adjacency Diagram

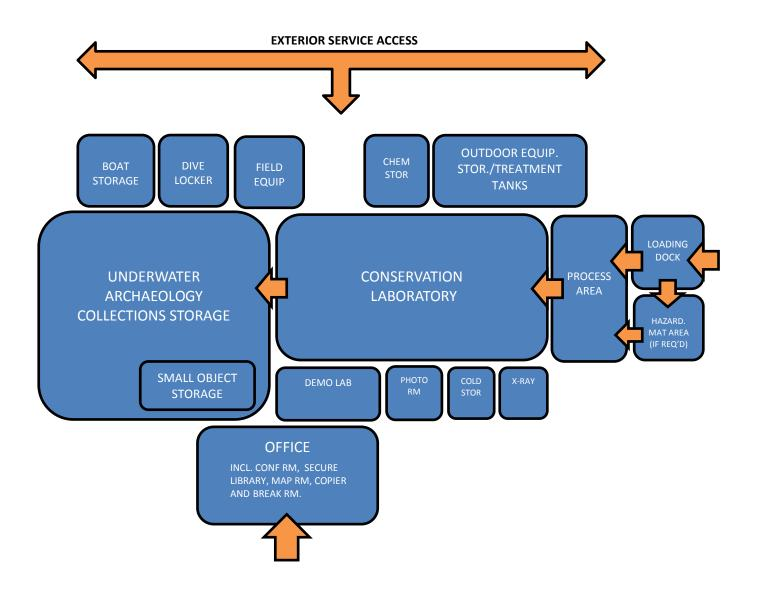
Note: Dark blue shading represents Top Secret/Open Storage functional areas and protected area perimeters. The dashed line represents a secure area boundary within a secure area. See Functional Data Sheets for more information.





Note: Dark blue shading represents special secure areas. See Functional Data Sheets for more information.





This Page Intentionally Left Blank

## CHAPTER 3 GENERAL DESIGN REQUIREMENTS

#### 3-1 GENERAL.

This chapter describes the general design criteria shared by Museums and Historic Resource Facilities.

## 3-2 CIVIL.

#### 3-2.1 Site Design.

Site design must be in accordance with UFC 3-201-01, *Civil Engineering*. Also, in addition to the requirements of UFC 1-200-01, *General Building Requirements*, the building must be sited a minimum of five feet (1.52m) above and 100 feet (30.48m) from any 100 year flood plain areas, or be protected by an appropriate flood wall that conforms to local or regional building codes. As noted in Chapter 2, it is desirable to have both museums and HRFs located above the 500 year flood plain or have critical artifacts and records protected to this level. Provide adequate parking for both staff and visitors based on historic and projected parking requirements with the appropriate access drives. Consult local planning documents for facilities located outside the secured perimeter of the base to ensure compliance with applicable regulations.

## **3-2.2 Water Distribution Systems.**

A dependable water supply free of interruption must be provided including a continuous site distribution loop connected to the water main and sized to support the facility with only one portion of the loop operational. Water supply and distribution systems must have the capacity to meet both fire hose and fire sprinkler requirements for 2 hours.

## 3-2.3 Building Access.

New construction, additions, and renovation of existing facilities must be designed and constructed to meet accessibility requirements of the Architectural Barriers Act Accessibility Standard (ABAAS) for DoD facilities. All functional areas must be barrier-free and accessible to persons with disabilities. Site and building designs should enable persons with disabilities to act independently and enjoy the full range of programs provided. Level changes may be included but must be accommodated by ramps suitable for wheelchair users, both indoors and outdoors. Include access to all areas and facilities, including staff and work areas, restrooms, water fountains, and communication devices.

#### 3-2.4 Service Areas/Loading Docks.

Provide appropriate access drives and loading docks/service entrances in compliance with UFC 4-440-01, *Design: Warehouses and Storage Facilities.* 

## 3-3 ARCHITECTURAL.

## 3-3.1 Exterior Design.

## **3-3.1.1** Landscaping.

All landscaping must adhere to guidelines found in UFC 3-201-02, *Landscape Architecture*, and local Installation Appearance Plans (IAP's). All design disciplines should coordinate planning and design efforts. Create design solutions that minimize adverse impacts on the natural environment. Landscaping should be compatible with existing surrounding landscapes. Use plant materials to screen undesirable views, land uses, utilities, and reduce visual impacts of parking lots. All landscaping must adhere to current AT standards.

Maximize low-maintenance landscapes. Use hardy, regionally native and droughttolerant plant material to the greatest extent possible. Where irrigation systems are required, install water-efficient systems.

#### 3-3.1.2 Site Amenities.

Site amenities include items such as benches, trash receptacles, planters, and flag poles. Use site amenities that are durable, well-constructed, and resistant to vandalism.

Provide bicycle racks in a secure location near the facility entrance.

#### 3-3.1.3 Exterior Signage.

An exterior signage system must be developed in accordance with UFC 3-120-01, *Design: Sign Standards*. Coordinate exterior sign programs with the exterior design of the building and local base standards. Signs must also identify the building, parking areas, service areas, and facilities for the disabled.

## 3-3.1.4 Exterior Screening.

Loading docks, trash dumpsters, and both ground and rooftop mechanical equipment must be screened from views at areas such as main entrance, courtyards, gathering areas, streets and parking lots. Screens should be compatible with main building materials.

## 3-3.2 Future Expansion Capability.

Plan for building design that permits additions as collections and storage needs grow. Design the structural system for easy expansion and additions, without over-designing the initial construction.

#### 3-3.3 Roofs.

Pitched roofs with exterior gutters and downspouts should be used whenever possible. Roof penetrations should be kept to a minimum to reduce potential leaks.

For storage occupancies, roof or ceiling slope above fire sprinkler systems must not exceed a pitch of 2 in 12 (a rise of 2 units in a run of 2 units, a roof slope of 16.7 percent). Coordinate with the project fire protection engineer.

# 3-3.4 Windows.

Windows should only be provided in administrative offices, break areas, vestibules, lobbies, classrooms and other public areas that do not house artifacts or archival materials. See Functional Data Sheets for specific locations where windows are permitted.

According to the IES HDBK, the potential damage that daylight can cause to sensitive materials is a concern in both museums and HRFs for the following reasons. Fading and bleaching is caused by the ultraviolet, visible, and infrared portions of the spectrum. Because daylit spaces generally have higher illuminance levels, it is logical that sensitive materials in daylit spaces are more likely to suffer fading and bleaching. In museums, light exposure is quantified in terms of lux-hours (with UV filters applied) and must be limited to protect preservation-worthy materials. This is why daylighting systems in museums often have sophisticated automated controls to maintain interior daylight values at or below specified target values. UV is a well-known cause of fading and is found at higher levels in daylight than in electric lighting (10 times higher than in incandescent lighting). The ratio of UV energy compared to visible energy is almost twice as high in diffuse skylight as it is in sunlight, however, sunlight is generally stronger and therefore provides more UV exposure when present. Coatings on glass can reduce the transmission of UV radiation by up to 75%. Additional absorptive films within laminated glass can further decrease UV transmission to a low as 1%. In instances such as renovations to existing facilities where windows are unavoidable use absorptive films on inside surface of laminated glass.

### 3-3.5 Acoustics.

Follow outside to inside noise control guidance and interior acoustic requirements per UFC 3-101-01, *Architecture*. Include the service of an acoustics consultant on the design team to properly address acoustics within the facilities.

Specific interior acoustic requirements are included in the Functional Data Sheets. These acoustic ratings (Noise Isolation Class or NIC) reference wall partition assemblies only.

### 3-3.6 Integrated Pest Management (IPM).

Apply a decision-making process that helps determine if, when, and where pest suppression is needed. Develop a strategy to keep pests from attacking collections. Use a variety of techniques to prevent and solve pest problems using pesticides only as a last resort. Consider knowledge of a pest's habits, ecology and the environment in which it thrives and survives. Using IPM provides a structure in which to make responsible decisions about treating pests. Use IPM to develop a site specific facility design to meet these goals:

- Protect the museum/resource facility and its collections from pests
- Reduce the amount of pesticides used in collections

## 3-3.7 Interior Design.

### 3-3.7.1 Interior Construction/Finishes.

Interior construction and finishes (floors, walls, and ceilings) must be durable, low maintenance and appropriate to the purpose of the facility. Select finish materials, adhesives and sealant systems that contain low to no VOCs to promote healthy indoor air quality. Per NARA 1571 and SI Facilities Design Guide, following is a list of materials that are not permitted in areas where records and artifacts are used, processed, exhibited and stored, including vaults, but may be used in other areas of the facility. These materials are prohibited due to properties that can rapidly degrade and negatively affect artifacts and archival materials:

- Asbestos
- Cellulose nitrate lacquers and adhesives
- Polyurethane products, including paints, varnishes and foams
- Acid-curing silicone sealants and adhesives
- Sulfur containing materials that could release sulfur dioxide (SO2) include, but are not limited to, vulcanized rubber and cadmium sulfide pigments
- Pressure sensitive (tacky) adhesives that release VOCs
- Unstable chlorine-containing polymers (polyvinyl chloride or PVCs)
- Formaldehyde (urea, phenol) emitting compounds, such as might be found in plywood, particle board and plastic laminates
- Vinyls
- Oil-based paints and varnishes and modified alkyd paints

Flooring materials throughout both facility types must be level to facilitate smooth transport of exhibit materials, archival records and artifacts.

### 3-3.7.2 Interior Signage.

Develop a comprehensive interior signage package for each facility type that addresses permanent spaces. Refer to UFC 3-120-01, *Design: Sign Standards*, when developing interior signage packages.

### 3-3.7.3 Wall and Door Protection.

Provide wall protection and corner guards in service corridors where high cart and equipment traffic may be present. Provide door and door frame protection at heavily traveled doors within service corridors, loading dock/service elevator areas, and artifact, exhibit, and record storage areas.

### **3-3.7.4 Window Treatments.**

Treatments should be provided at all exterior windows, to include storefronts or locations where control of daylight or privacy at night is required. Uniformity of window covering color and material should be maintained to the maximum extent possible throughout the facility.

### 3-3.7.5 Storage Systems.

Provide static or mobile specialty storage systems, as required, to properly house collections. Storage methods include, but are not limited to, flat files, warehouse pallet racks, file cabinets, electric lateral filing machines, specialty art storage racks, and various storage cabinets, some with filter vents for passive air purification. Consider using storage equipment that can be easily adapted for use as movable, high density storage systems.

Design and locations of high density mobile storage systems will require close coordination with structural, mechanical and fire protection engineers. Floor load limits within all storage areas must be established by a licensed structural engineer and will need to be calculated based on storage densities and the type of stored collection (paper-based and larger artifacts will be heavier). Fire suppression and mechanical distribution systems will impact cabinet/shelving heights and the overall design of the storage system. Lighting layouts will also need to be coordinated with these systems, typically running perpendicular to the storage system for optimal illumination of the aisles. When determining high density mobile shelving system requirements also consider:

- Shelving system must include mechanisms (such as bumpers or guards) to maintain a minimum 4 inch (102mm) to 6 inch (152mm) flue space between carriages to reduce the amount of potential fire damage.
- Manual operation of mobile shelving system is recommended due to lower maintenance requirements. However, the use of motorized system operation should be considered during design based on specific user requirements (for example, motorized operation may offer smoother and controlled carriage movement, thereby minimizing vibrations and jarring of fragile artifacts).
- Consider off-gassing of materials utilized in system components such as bumpers, gaskets, recessed tracks, and ball bearings.
- Cold storage areas (temperatures less than 50 degrees F (10 degrees C) should utilize open chrome-plated stainless steel wire racks which promote air circulation and prevent condensation on stored materials.
- Coordinate mobile shelving system design with the structural engineer with regard to floor slab loads, slab flatness, and insertion of recessed tracks. Consult NFPA 232, Standard for the Protection of Records, for additional guidance on construction of mobile shelving to withstand fire damage.

• Perforated shelving uprights and end panels will facilitate air flow circulation or flow of water in the event of fire.

# 3-4 MECHANICAL.

### 3-4.1 Heating, Ventilation, and Air Conditioning (HVAC) Design.

In addition to the criteria established in the section in Chapter 1 entitled, "General Building Requirements" and the stated and cross-referenced requirements for HVAC systems, comply with the following in the design of the mechanical system:

- UFC 3-410-04, Industrial Ventilation
- ASHRAE HVAC Applications Handbook Chapter, "Museums, Galleries, Archives, and Libraries"
- ASHRAE HVAC Applications Handbook Chapter, "Laboratories"
- ASHRAE Standard 62.1, "Ventilation for Acceptable Indoor Air Quality"
- NARA 1571, Archival Storage Standards

### **3-4.1.1** Humidification.

Do not use base steam.

### 3-4.1.2 Ductwork.

Coordinate duct layout with the end user and architect concerning heights of partitions, displays, shelves, and storage racks, to avoid the disruption of air distribution for spaces with ductwork intended for general air distribution. Provide maintenance access for personnel.

Where theft is a concern due to large duct access, coordinate with the user's security specialists on duct sizes and maintenance access points.

### **3-4.1.3** Sound and Vibration Isolation.

Mechanical systems must not transmit or radiate noise or vibrations. Provide an acoustical analysis to demonstrate how noise levels will be addressed.

## 3-4.1.4 Critical Spaces.

Roof penetrations, roof-mounted equipment, and water piping are prohibited above critical spaces.

Design spaces deemed critical by the end user and in the Functional Data Sheets of this FC at their respective indoor temperature and relative humidity requirements and categorize them as process requirements. Conditions in these spaces must be maintained 24 hours/day 365 days/year. Include these spaces in zones conditioned for specialized technical requirements. Air-side economizers are prohibited in these spaces. Perimeter fin-tube radiation and other sensible- only heating or cooling elements that can create local humidity extremes near collections are prohibited.

Coordinate with the electrical engineer to provide emergency power to maintain indoor requirements in these spaces. The HVAC systems for these spaces must be capable of achieving a gradual shift between the cooling and heating conditions, and must maintain these conditions as stated by the end user and in the Functional Data Sheets included in this FC.

### 3-4.1.4.1 Renovations.

Coordinate with the architect on protecting the building envelope and structure against moisture migration and condensation. In critical spaces, provide drain pans under all existing roof penetrations and piping containing water or other fluids, except for fire protection piping. Provide piping from drain pans to outdoors and discharge at grade.

Coordinate with the end user on the possible levels of climate control that can be achieved with the existing building(s) and their requirements.

### 3-4.1.4.2 Redundancy.

If required by the Commanding Officer due to the value of items in these spaces, provide 100% redundancy.

If chilled water systems are selected, size the chillers for 75% (60% allowable with approval) of peak load for the entire facility. Alternate the use of the chillers via a user programmable schedule and equalize run time to lengthen the life span and improve efficiency. Include in controls that in the event of a failure, non-critical loads can be dropped. Variant Refrigerant Volume (VRV) systems and glycol systems are prohibited.

### 3-4.1.4.3 Filtration.

Filter the combined supply air, including return and outside air, with a combination of prefilter(s) with a Minimum Efficiency Reporting Value (MERV) of 7 and final filter(s) with a MERV of 15 when tested in accordance with ASHRAE 52.2, "Method of Testing General Ventilation Air-Cleaning Devices for Removal Efficiency by Particle Size". Verify and coordinate with the user if a micro-environment is needed when critical spaces with collections require higher than MERV of 15 filtration. Provide minimal airflow and separate filtration at a HEPA level (99.97%).

Provide chemical filtration of outdoor air if there is a risk of ambient air pollution.

## **3-4.1.4.4** Contaminated Materials.

Contaminated materials must be stored in a separate space on a separate HVAC system.

### 3-4.1.4.5 **Positive Air Pressure.**

Provide positive air pressure as required in critical spaces where it is necessary to prevent particle pollution during entry and exit from these spaces.

Coordinate requirement for smoke control with the project fire protection engineer. Refer to the Section in Chapter 3 entitled, "Fire Protection".

### **3-4.1.4.6** Warehouse-type Storage Spaces.

- Infiltration rate Design for an infiltration rate of two air changes per hour. The rate is dependent upon the installation of dock door seals.
- Under floor heating system Investigate the use of an under floor heating system when outside design temperature is below -10 degrees F (-23 degrees C). Under floor heating systems must be between the bottom 2 inches (51mm) to 3 inches (76mm) of the floor slab.
- Ceiling fans Provide multi-speed ceiling fans with wall-mounted controls where required by the end user and in the Functional Data Sheets included in this FC.
- Space thermostat and humidistat In existing buildings where it is determined that object receiving areas cannot be separated from sensitive storage areas by dual bays/door locks, a switch activated by opening the dock doors should override the space thermostat and humidistat to stop the HVAC equipment. Provide a minimum temperature thermostat field set at 34 degrees F (1 degree C) to override the heating deactivation switch during door-open periods of subfreezing ambient temperatures. After the doors are closed, the space thermostat and humidistat should resume control. Maximum HVAC system recovery time should be 60 minutes after the doors are closed.
- HVAC zones Each module/bay must be on a separate HVAC zone. Coordinate with fire protection engineer for smoke management requirements.

## 3-4.1.4.7 Laboratories.

Coordinate with the end user on air filtration requirements at the diffusers for laboratories where dust control is critical.

## 3-4.1.4.8 Lobbies and Entrance Areas.

Provide and maintain positive air pressure in lobbies and entrance areas relative to the outside. Maintain lobbies at a negative pressure relative to the rest of the building. Air servicing the lobby must not circulate to other parts of the building. If feasible, the lobby should have a separate HVAC system.

## 3-4.1.4.9 Loading Docks.

If enclosed, provide and maintain positive air pressure in loading docks relative to the outside. Maintain loading docks at a negative pressure relative to the rest of the building. Air servicing the loading dock must not circulate to other parts of the building.

If the user requires an enclosed loading dock with HVAC, the loading dock must have a separate HVAC system.

### 3-4.1.5 Stairwells.

Provide heating and cooling in stairwells adjacent to critical spaces. Maintain stairwells not adjacent to critical spaces at mechanical room conditions. Special attention may be required for high humidity areas to prevent condensation in the stairwells.

### 3-4.1.6 Controls.

Specify direct digital control (DDC) system per UFGS 23 09 23.13 20, BACnet Direct Digital Control Systems for HVAC. Coordinate DDC specification to ensure proper interface to existing or planned base-wide DDC/EMCS system or UMCS/BAS, and remote network monitoring of temperature and relative humidity.

Due to the critical nature of these facilities, the end user, not the base EMCS office, must have direct control of the thermostats and humidistats. The end user must also have direct control of the cooling and heating utilities, not the base central plant. Coordinate locations of temperature and humidity data loggers, thermostats and humidistats, and DDC system temperature and humidity sensors with the end user in spaces that require them.

## 3-4.1.7 Exhaust Equipment.

Provide snorkel type localized exhaust systems with articulating arms that can be adjusted and manually set to desired positions of users where required in laboratories, conservation work spaces, restoration work spaces, and office spaces. Provide damper shutoff of snorkel type exhaust at the main trunk, not at the capturing hood. Verify during design if fume hoods and ventilated safety cabinets are also required by the end user.

### 3-5 PLUMBING.

In addition to the criteria established in the section in Chapter 1, entitled, "General Building Requirements", and cross-referenced requirements therein, include the following requirements:

## 3-5.1 Emergency Shower / Eyewash Stations and Floor Drains.

Provide emergency shower/eyewash stations and floor drains where required by the end user and in the Functional Data Sheets included in this FC. Coordinate locations of emergency shower/ eyewash stations with electrical equipment.

## 3-5.2 Compressed Air.

Provide compressed air where required by the end user and in the Functional Data Sheets included in this FC.

## **3-5.3** Specialty Gases.

Provide specialty gases where required by the end user and in the Functional Data Sheets included in this FC.

### 3-5.4 Critical Spaces.

Roof penetrations and all plumbing piping are prohibited above critical spaces.

### 3-5.4.1 Renovations.

In critical spaces, provide drain pans under all existing roof penetrations and plumbing piping containing water or other fluids. Provide piping from drain pans to outdoors and discharge at grade.

# **3-6** FIRE PROTECTION.

## **3-6.1** Fire Protection Design Objective.

The fire protection design objective is to minimize damage to, and loss of, historic artifacts and archive material by incorporating active and passive fire protection features. Active features include automatic fire sprinkler systems, smoke detection systems, and smoke control systems. Passive features include fire and smoke resistive construction to create protected fire compartments for the artifacts and archives. Additionally, these compartments are limited in size to minimize the maximum foreseeable loss if a fire event were to occur. The requirements specified herein blend requirements from the various references listed below to minimize the loss of items having cultural, historic, or strategic significance. Special occupancy requirements are included in Chapter 4.

## **3-6.1.1** Applicable Design References and Criteria.

- UFC 3-600-01, Fire Protection Engineering for Facilities
- 36 CFR 1234, Facility Standards for Records Storage Facilities
- National Park Service *Museum Handbook, Part 1: Museum Collections,* Chapter 9: Museum Collections Security and Fire Protection
- NFPA 232, Standard for the Protection of Records
- NFPA 909, Code for the Protection of Cultural Resource Properties Museums, Libraries, and Places of Worship

## **3-6.2** Fire Suppression Systems.

Facilities must be protected with wet pipe sprinkler systems to provide 100 percent coverage throughout the entire building. Areas subject to freezing or designated cold storage areas must be protected with dry pipe or preaction sprinkler systems as required by NFPA 13 and as appropriate for the protected area. Storage collection areas must be individually zoned with dedicated isolation valve and alarm flow switch. Refer to Chapter 4 for additional requirements.

## 3-6.2.1 Piping.

Sprinkler systems must be designed to minimize the risk of corrosion. Design must consider selection of piping material, pitching of piping, auxiliary drains, and other

methods as recognized by the applicable codes standards, and industry practices. Use of galvanized piping is prohibited. Use of non-ferrous piping materials must be approved by the cognizant NAVFAC fire protection engineer. Use of non-ferrous piping requires an analysis of dissimilar metal corrosion potential, along with mitigation measures if necessary. Where dry pipe or preaction systems are necessary, systems must be charged with nitrogen. For wet pipe system, nitrogen inerting may be considered as an acceptable method of minimizing internal corrosion of pipe. Consideration may be given to new technologies, such as nitrogen inerting of wet pipe sprinkler systems. When provided, nitrogen generation systems must comply with UFC 3-600-01.

## **3-6.3** Fire Alarm and Detection Systems.

All facilities must be protected with a voice evacuation fire alarm system. The system may serve as the MNS and public address functions as required or as necessary. Smoke detection is required throughout and may be provided with spot, optical beam, video, or early warning smoke detection as appropriate for the protected area. Additional specific design requirements are defined in Chapter 4 and the applicable Functional Data Sheets.

### 3-7 ELECTRICAL.

Provide site electrical utilities, interior distribution systems, and communications in accordance with UFC 3-501-01, *Electrical Engineering*, and the latest installation design requirements.

- Site Electrical Utilities include equipment, overhead power distribution, underground electrical systems, grounding, metering, and exterior site lighting.
- Interior distribution systems include distribution and service entrance equipment, surge protective devices (SPDs), wiring devices, raceways, conductors, interior lighting systems, lightning protection systems, and hazardous locations.
- Communications includes telecommunications systems, Cable Television System (CATV), and Closed Circuit Television (CCTV).

### 3-7.1 Lighting.

Provide lighting system designs in accordance with the above which includes UFC 3-530-01, *Design: Interior and Exterior Lighting and Controls*. Exceptions and additions are identified in this FC, and in the Functional Data Sheets.

For areas or rooms not specifically covered, comply with the requirements of the Illuminating Engineering Society of North America's (IESNA) *Lighting Handbook Reference and Application* (hereafter called the *Lighting Handbook*).

### 3-7.1.1 Exterior Lighting.

Provide vehicular traffic areas, parking facilities, pedestrian areas, and building lighting meeting the requirements for Lighting Zone 2 (LZ2).

### 3-7.1.1.1 Security Lighting.

Provide a Medium Level of Protection (MLOP) including the security lighting required by 36 CFR 1234.

### 3-7.1.2 Interior Lighting.

Conservation considerations are a primary concern when illuminating sensitive artifacts such as paintings, photographs, textiles, tapestries, furniture, rare books, scrolls, and other organic objects. Optical radiation may cause damage through photochemical action and radiant heating. Therefore, all light sources in areas displaying or storing sensitive objects must eliminate harmful ultraviolet (UV) and infrared (IR) wavelengths through ultraviolet filtering or choice of light source.

For the purposes of this FC, lighting for these areas, displaying, handling, or storing sensitive artifacts will be considered "Sensitive Lighting" (SL) and will be designated as requiring SL on the Functional Data Sheets.

## **3-7.1.2.1** Requirements for Sensitive Lighting (SL).

Provide SL systems with the following characteristics:

- Limiting UV light to less than 400 nm
- Limiting IR light greater than 700 nm
- Light sources with CRI's greater than 85
- When Life Cycle is cost effective, provide Light Emitting Diode (LEDs). They are an excellent choice for this application since most LED light sources do not emit UV and IR<sup>2</sup>.

## 3-7.1.2.2 Levels of Sensitive Lighting.

The levels are divided into three major categories based on the particular object being examined, stored, or on display. These categories are described in a variety of ways in the standards from organizations such as IESNA, Smithsonian, and Society of American Archivists (SSA). Table 3.1 identifies the sensitivity and recommended light levels for materials that will be displayed, handled, or stored in these facilities.

The levels and additional details identified in the FDSs are based on the interpretation of generalized room characteristics, and for archival and display spaces, the general visitors age and visibility limits. Coordinate the requirements herein with the user of the specific facility under design. Modifications may be made to the values, based on the

<sup>&</sup>lt;sup>2</sup> GATEWAY report for the J. Paul Getty Museum,

http://apps1.eere.energy.gov/buildings/publications/pdfs/ssl/getty\_museum\_gateway\_final.pdf.

additional age and visibility requirements identified in the IESNA *Lighting Handbook* for the specific rooms applicable to the project.

Note: There are numerous specialized reference documents available for additional information, such as the "Archival and Special Collections Facilities: Guidelines for Archivists, Librarians, Architects and Engineers". It provides extensive detailed information on lighting systems focusing on striking a balance between three essential goals of being "Economical, Safe, and Functional". It also includes detailed descriptions, lighting system considerations, and recommended light levels for many of the areas / rooms covered by this FC. However, the latest Lighting Handbook, included in our order of precedence requirements, continues to expand and currently addresses many of these issues with updated information as well.

Category	Example Materials	Maximum Recommended Light Level fc / (Lux)
Extremely Sensitive (Per IESNA - High Sensitivity)	Fragile textiles (e.g., silk) Wool Paper Dyed leather Feathers Natural-dyed materials Lacquer Composite objects utilizing any of the above materials	5 / (50)
Moderately Sensitive (unless qualified above) (Per IESNA - Low Sensitivity)	Bone, Ivory, Horn Textiles (Cotton, Linen) Cellulosic Materials (Wood, Tapa, Basketry, Reed, Grass) Leather, Parchment, Rawhide, Skin Fur Furniture Paintings	15 / (150)
Fairly Sensitive (unless qualified above) (Per IESNA – No Sensitivity)	Metal - unpainted Stone - unpainted Ceramic - unpainted Glass - unpainted	25 / (250) see Note 1

### Table 3-1 Light Sensitivity Categories

Note 1: Object Exposure may be unrestricted (up to 100 fc (1000 lux) max). Adjust fc / Lux accordingly. However, when in Museum setting, recommend limits be adhered to.

# 3-7.1.3 Areas Covered by CCTV.

When area covered by CCTV is unoccupied, provide ambient lighting with a minimum illumination level of 0.5 ft-candle (5 lux) average in the camera's field of view.

### 3-7.1.4 Additional Lighting Requirements.

In addition to the requirements covered by the core documents, provide the following:

- Emergency (battery backup) lighting in restrooms.
- Lighting systems in stack areas perpendicular to the stack arrangement.
- Special effects lighting in the theater, demonstration, ceremony and event areas, coordinated with the end user based on the planned museum and HRF functions and their missions.

#### 3-7.2 Power.

In addition to the power requirements covered by the core documents, provide the following:

- Dedicated electrical panels in areas such as Underwater Archeology Conservation Laboratory where there are significant electrical loads that need to be controlled from within that area. These areas are indicated on the FDSs.
- Ceiling mounted power cord reels in areas with individual workstations such as the Artifact Micro Artifact Processing Area and Art Framing Room when indicated on the Functional Data Sheets. See Figure 2-3 Sample Artifact Processing Area.
- Arc-Fault Circuit Interrupters (AFCIs) on circuits serving stack areas.
- Recessed in floor power in special areas, such as for stages and podiums. Coordinate with the end user and provide the flexibility for the variety of potential functions / events.
- Appropriate power and controls for specialty systems as designated by the end user (such as for the HVAC necessary for the micro-environment storage systems often used in areas like the Underwater Small Object Storage Area.)

### **3-7.3 Emergency Power.**

If required by Installation mission requirements due to the extreme fragility or historical significance of materials being stored, provide the service entrance with either an external temporary / portable emergency generator hook-up for the facility, or in rare instances, provide a permanent emergency power generator for the facility. Comply with paragraph entitled "Emergency Generators" in UFC 3-520-01, *Interior Electrical Systems*, and ensure the availability of a hard surface area adjacent to the building service entrance to accommodate the emergency power hookup when designating a temporary / portable generator.

Comply with UFC 3-540-01, *Engine Driven Generator Systems for Backup Power Applications*, when a permanent generator system is used. (Note: The final draft of this UFC is available on the Navy Design Build Master (NDBM) website.)

### 3-7.3.1 Emergency Power Coordination with End User.

Coordinate specific requirements with the end user on a case-by-case basis utilizing the information on the Functional Data Sheets. As a minimum, place the following loads on emergency power:

- Life safety loads, including elevators
- Emergency and Perimeter Lighting
- Sump pumps
- Head end communication systems
- Physical Electronic Security Systems (ESS), including IDS, ACS and CCTV
- Cold Storage

Validate the planned emergency operation process with the end user, including the following:

- Extent of Load: Is complete power needed for the designated area including air-conditioning/humidity control, or is power only needed for the critical component such as the walk in or portable freezer units for specimen isolation or film storage?
- When will it be needed immediately, or only if the outage is extended beyond a certain number of hours?
- How long will it be needed duration of outage or only until the critical articles are relocated?

### 3-7.3.2 Connection Point Signage.

When a portable generator connection point is provided, coordinate with end user to develop a written, manual load-shedding procedure for the facility. Document size of the generator required to support design conditions. Place signage at the connection point designating proper generator size.

## 3-7.4 Cable Television System (CATV).

Provide the infrastructure for a CATV system for utilization by specific groups to access cable television programs. This normally consists of the conduit, wire and outlets from the outside point of connection to the local provider, via the telecommunications room, to the individual locations identified in the FDSs. Coordinate with the local provider's requirements.

## **3-7.5** Telecommunications.

Provide the telecommunications (data and telephone) system infrastructure. Provide the infrastructure for the Secret Internet Protocol Router Network (SIPRNET) system and JWICS system in areas identified. Coordinate requirements with the end user's Certifying Tempest Technical Authority (CTTA). Provide Protected Distribution Systems (PDS) when required, in accordance with UFC 3-580-10, *Navy and Marine Corps Intranet (NMCI) Standard Construction Practices*. See FDSs for the identified rooms and spaces.

- Coordinate the quantities and locations of outlets with the end user to support the specific equipment requirements in the individual areas.
- Coordinate with the end user and provide recessed in floor telecommunication outlets in areas where special events and functions may be held.

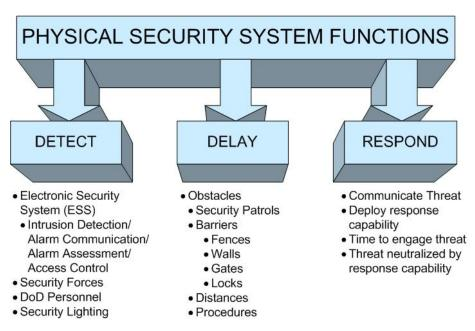
### 3-8 PHYSICAL SECURITY.

That part of security concerned with physical measures designed to safeguard personnel; to prevent or delay unauthorized access to equipment, installations, material, and documents; and to safeguard them against espionage, sabotage, damage, and theft.

### 3-8.1 Physical Security System.

A physical security system is comprised of people, equipment, and operational procedures that control access to critical facilities or assets. Electronic Security Systems (ESS) and security lighting are two of the elements that comprise the equipment component of a physical security system.

Design physical security systems to ensure protective measures work as an integrated system rather than separate elements. The system must detect threats, delay threats, and then respond to threats. This concept is referred to as detect, delay, and respond or detect, delay, and defend. To create an effective system, the time between detection and response by response capability must be less than the time it takes the threat to compromise the asset. Physical security systems accomplish this by detecting threats at the farthest possible distance from the asset and providing delays between the detection points and the asset giving the response capability time to neutralize the threat. Figure 3-1 diagrams some of the components of a physical security system.



### Figure 3-1 Diagram Physical Security Functions

### 3-8.2 Physical Security Requirements.

Museums and Historic Resource Facilities contain assets that must be protected against damage or theft.

### **3-8.2.1 Defining Physical Security Requirements.**

The requirement to protect assets such as classified materials or arms are defined in Director of National Intelligence (DNI), Secretary of the Navy (SECNAV), and Office of the Chief of Naval Operations (OPNAV) policies and Instructions. For assets not defined in policy, the requirements are determined by evaluating the value of the assets and the threats to those assets. Defining the requirements of a physical security system and its components involves an interdisciplinary team. The team should consider all interests relating to a project to determine how security fits into the total project design. The specific membership of the team will be based on local considerations, but in general, the following functions should be represented; facility user, antiterrorism officer, operations, security, logistics, architecture, engineering, life safety, and others as required. This team identifies the design criteria, which includes the assets to be protected, policy based requirements, threats to the identified assets (the Design Basis Threat), and the level of protection to be provided to protect the assets. For information on Security Engineering Planning and Design process, refer to UFC 4-020-01, DoD Security Engineering Facilities Planning Manual, and UFC 4-020-02, DoD Security Engineering Facilities Design Manual. In addition, the team must identify user constraints such as appearance, operational considerations, manpower requirements or limitations, energy conservation and sustainment costs when establishing the physical security system requirements.

When required, integrate physical measures into the site, building, room(s), or area(s) as applicable. Refer to the Specific Design Requirements and Functional Data Sheets (FDS) for specific area requirements.

## 3-8.2.1.1 Arms Storage.

Provide in accordance with OPNAV INSTRUCTION 5530.13C, Department of the Navy Physical Security Instruction for Conventional Arms, Ammunition, and Explosives.

### 3-8.2.1.2 Classified Materials Storage.

Provide in accordance with SECNAV M-5510.36, *Department of the Navy Information Security Program.* 

### 3-8.2.1.3 Archives Secure Space.

Provide in accordance with Intelligence Community Standard (ICS) 705-1 *Physical and Technical Security Standards for Sensitive Compartmented Information Facilities* and design in accordance with UFC 4-010-05, *Sensitive Compartmented Information Facilities Planning, Design, and Construction.* 

### 3-8.3 Vaults.

Vaults are required for arms storage. In addition, vaults may be required to store high value assets of historical significance. Vaults must be constructed to provide a minimum of 10 minutes' resistance to forced entry against an unlimited supply of hand and battery-operated tools.

### **3-8.3.1** Walls, Ceilings, and Floors.

Walls, ceilings, and floors must be constructed of 8-inch (20cm) reinforced concrete. Concrete must have a minimum strength of 2,500 psi (175 Kgf/sq cm). Reinforcing must be a minimum of 5/8-inch (16mm) diameter steel, 6 inches (15cm) on center each direction. Wall reinforcement must be tied into floors and ceilings. A modular vault meeting Federal Specification AA-V-2737 (with a GSA-approved Class 5 Armory Vault Door) may be used to meet this requirement.

### 3-8.3.2 Vault Doors.

Doors must be a GSA-approved Class 5 vault door that meets requirements of Federal Specification AA-D-600.

### 3-8.3.3 Locks.

Vault doors must be equipped with a combination lock meeting Federal Specification FF-L-2937.

## **3-8.4** Staff and Visitor Separation.

Staff only areas must be grouped to reduce access control requirements. The grouping of staff spaces must provide both vertical and horizontal access controls to enable adequate Public/Staff separation and Intrusion Detection System zoning. Egress paths from Public space must not pass through Staff only areas.

### **3-8.5 Protected Area Perimeter.**

The protected area may be defined as the entire facility, an area, or areas within the facility. The protected area perimeters and the penetrations in those perimeters are the primary focus of physical security design. The perimeter of protected areas must be designed for forced entry, covert entry, and visual evidence penetration.

### 3-8.5.1 Perimeter Walls.

Walls must go from floor slab (true floor) to underside of floor or roof deck (true ceiling). Perimeter walls, floor and ceiling must be permanently and solidly constructed and attached to each other. Openings which penetrate a perimeter wall (including HVAC ducts) and are larger than 96 sq inches (240sq cm) with any dimension being greater than 10 inches (25.4cm), must be protected with permanently affixed bars or grills.

- Bars must be a minimum of ½ inch (13mm) diameter steel, welded vertically and horizontally 6 inches (150mm) on center. A deviation of ½ inch (13mm) in vertical and/or horizontal spacing is permissible.
- Grills must be of <sup>3</sup>/<sub>4</sub> inch (20mm) #9 (10 gauge) case hardened expanded metal. When used, metal sound baffles or wave forms must be permanently installed and set no farther apart than 6 inches (150mm) in one dimension.

## **3-8.5.2** Perimeter Ceiling and Floors.

Ceilings and floors must meet the same requirements as walls with regard to forced entry, covert entry, and visual evidence penetration.

## 3-8.5.3 Primary Entrance.

Unless otherwise noted or approved, each protected area must have one primary entrance where visitor control is conducted. The primary entrance should incorporate a vestibule/lobby for reception desk, queuing, and future requirements such as magnetometer and bag screening equipment. Primary entrance must be:

- Equipped with an automated access control device.
- Equipped with a GSA-approved pedestrian door deadbolt meeting Federal Specification FF-L- 2890.

### 3-8.5.4 Perimeter Door.

Doors must be constructed of metal, metal clad or solid wood. At a minimum, wood doors must be 1-<sup>3</sup>/<sub>4</sub> inches (45mm) thick solid wood core (wood stave). At a minimum,

metal doors must have a 1-<sup>3</sup>/<sub>4</sub> inches (45mm) thick face steel equal to 18 gauge with a predrilled lock area or reinforced to 10 gauge. At least one perimeter door must be provided with an exterior key lock for emergency entrance purposes.

### **3-8.5.5 Emergency Exit Doors.**

Emergency exit doors must meet perimeter door requirements and:

- Be alarmed 24/7 and equipped with a local annunciation.
- Have no exterior hardware.
- Have delayed-egress with NFPA 101 compliance.
- Be secured with deadlocking panic hardware.

Delayed egress hardware must be specified with the activation switch incorporated into the door panic hardware. Delayed egress hardware that integrates the activation switch within the magnetic locking mechanism is not permitted.

### **3-8.5.6** Internal Security Doors.

Internal security doors are used to secure internal spaces such as closed exhibit or between public events areas and other areas within the facility. When required, internal security doors must meet the requirements of the perimeter door or may be a roll up security gate. Security gate must be one of the following:

- Interlocking perforated or non-perforated Slats: Galvanized ASTM A653/A653M Grade C or ASTM A240/A240M Stainless steel 300 series 16 gauge slats.
- Grille: Solid 5/16 inch (8mm) ASTM A641/A641M galvanized carbon steel wire. Maximum horizontal spacing of 6 inches (15cm) and a maximum vertical spacing of 2 inches (5cm).
- Roll-up security doors which are electrically operated must be provided with key-operated switch. The key-operated switch may be internal or external of protected area.

### 3-8.5.6.1 Locks.

All locking arrangements must meet the International Building Code and NFPA 101, Life Safety Code requirements and the following:

- Locks must be capable of receiving full size cylinders.
- Card access controlled doors must be provided with key cylinders on the unprotected side to permit bypass of inoperative card readers for emergency purposes. Use of key bypass will cause a forced entry alarm.
- Doors with automatic door openers (during public hours) must have a lock-down mechanism (e.g.: door deadbolt locks) for use after area/building is closed.

- Roll-up doors at perimeters which are electrically operated must be provided with key-operated electrical switches internal to the protected area.
- Electric locks should be coordinated with the architect, door hardware, and electronic security designer to ensure appropriate lock specification.

# 3-8.5.6.2 Hinges.

Hinges must be reinforced to 7 gauge and may be full mortise, half mortise, full surface, or half surface.

Hinge pins on perimeter doors must be tamper resistant unless mounted on the protected side of the door. Tamper resistant hinges must have non-removable pins, security pins, set screws, welded, or equipped with a safety stud.

## 3-8.5.6.3 Door Closures.

All perimeter doors must be equipped with a heavy duty door closure, reinforced to 12 gauge, automatic non-hold door-closer installed internal to the protected area.

## 3-8.5.7 Windows.

Windows in protected areas less than 18 feet (5.5m) (measured from the bottom of the window) above the ground or from the nearest platform; such as lower roof, canopy or mechanical equipment, which affords access to the window must be non-operable, have positive latch, or deadbolt to secure the window in the closed position. Positive latch must preclude opening with ordinarily obtainable tools. Where window hinges are on the exterior of the building and the hinge pins are capable of being removed, the hinge pins must be either fixed in place with a set screw which is inaccessible when the window is closed or welded in place.

## **3-8.6 Electronic Security System (ESS).**

ESS is the integrated electronic system that encompasses one or more of the following subsystems; access control system (ACS), intrusion detection system (IDS), and closed circuit television (CCTV) systems for assessment of alarm conditions. Refer to the Specific Design Requirements and Functional Data Sheets (FDS) for specific area requirements.

ESS must meet the policy based requirements for assets being protected and designed in accordance with UFC 4-021-02, *Security Engineering Electronic Security Systems*. For policy based requirement, refer to Physical Security Requirements in this chapter.

## 3-8.6.1 ESS Closet.

Provide ESS closets dedicated to ESS distribution equipment and workstations. ESS closets must be adjacent to telecommunications room and be stacked vertically in multifloor facilities. The minimum size of an ESS closet must be 40 sq feet (3.7sq m) with a minimum ceiling height of 8 feet (2.4m).

### 3-8.6.2 Intrusion Detection System (IDS).

All Interior areas of a Museum and Historic Resource Facilities through which reasonable access could be gained to works of art, archives, and artifacts must be protected by IDS.

#### 3-8.6.2.1 IDS Zones.

An IDS zone is a room or space within a building that can be armed and disarmed independently from all other zones. See Specific Design Requirements for IDS zoning. Regardless of IDS zoning, each sensor must annunciate as a discrete, identifiable alarm point.

#### **3-8.6.2.2** Motion Detection Sensors.

Must be UL 639 Listed.

### 3-8.6.2.3 Point Sensors.

Must be UL 634 high security switches (HSS) level 1 or 2. HSS Level 2 is preferred. Balanced Magnetic Switches meet HSS Level 2. Level 2 rated switches include only Balanced Magnetic Switches that pass additional performance testing.

#### **3-8.6.2.4** Local Annunciation.

The local alarm annunciation (sounder) must produce a minimum 92db local chime measured at 10 feet (3.0m) from the device. Provide local sounder at all card reader doors. Sounder should be mounted flush on a stainless steel single-gang box cover, on the protected side, above the door and below any ceiling or tiles and meet the following:

- Sounder must initiate with a Door prop-open alarms.
- Door held-open alarms may be incorporated with request-to-exit devices only if the device will provide the intermittent, chime alert that can be achieved by a stand-alone device.
- Local sounders must be programmed to automatically reset upon reset of door position (secured position).

#### 3-8.6.2.5 IDS Local Processor or Intrusion Panel.

Provide an IDS local processor or intrusion panel within the protected area. System must be configured to only allow cleared personnel located within the protected area to initiate changes in access modes or alarm conditions.

### 3-8.6.2.6 Sensor Cabling.

Cabling between all sensors and the IDS local processor or intrusion panel must be dedicated to the system and contained within the protected area. If the wiring cannot be contained within the protected area, provide tamper protection in accordance with UFC 4-021-02, *Electronic Security Systems*.

## **3-8.6.2.7** External Transmission Line Security.

IDS transmission lines leaving the protected area to the central monitoring station, must have line supervision. If line supervision is unavailable, two independent means of alarm signal transmission is required.

#### 3-8.6.2.8 Backup Power.

Provide 24 hours of uninterruptible backup power. This may be provided by internal batteries, uninterruptible power supply (UPS), generators, or any combination. Emergency backup power for IDS should not generate the requirement for a UPS or generator. If a generator or UPS is not available for backup, provide backup with internal batteries.

In the event of primary power failure, the IDS must:

- Automatically transfer to the emergency electrical power source without causing alarm activation.
- Initiate an audible or visual indicator at the IDS local processor or intrusion panel to provide an indication of the primary or backup electrical power source in use.
- Initiate an audible or visual indicator at the monitoring station indicating a failure in a power source or a change in power source.

### 3-8.6.3 Access Control System (ACS).

Provide ACS to ensure only authorized personnel are permitted ingress and egress into areas containing protected assets. The ACS should log and archive all transactions and alert authorities of unauthorized entry attempts. Equipment containing access-control software programs must be located in the protected area. Unless otherwise directed, the default ACS identifier credential should be the Common Access Card (CAC)<sup>3</sup>.

### **3-8.6.4 Closed Circuit Television (CCTV).**

Provide CCTV system for alarm assessment, routine, and event video archiving. CCTV system must be integrated to the IDS and ACS to access and archive events such as alarm conditions and unauthorized entry attempts.

### **3-8.6.4.1** CCTV Workstation.

Provide a minimum of one workstation for each CCTV system. Multiple workstations may be required for a large distributed system. Video management software must be compatible with all cameras, encoders, and recording devices.

<sup>&</sup>lt;sup>3</sup> Per DoD 5200.08-R

This Page Intentionally Left Blank

### CHAPTER 4 SPECIFIC DESIGN REQUIREMENTS

#### 4-1 GENERAL.

This chapter describes specific design requirements that only apply to each type of facility including:

- Museums.
- Historic Resource Facilities (HRF).

### 4-2 MUSEUMS.

4-2.1 Civil.

### 4-2.1.1 Service Areas/Loading Docks.

Provide a covered loading dock and adequate access for trucks to enable easy transfer of artifacts and supplies. When space allows, provide a separate service access from privately owned vehicle parking access. The size of required service vehicles should be verified by the designer prior to planning the service access areas. A back-up spur should be provided for dead-end and service drives that exceed 100 feet (30 meters) in length. Access should be near the loading dock and receiving area. Provide a service vehicle apron and consolidate service access, when possible. Screen or separate the service area from public use or traffic areas with attractive fences, depressions, berms and landscaping. Ensure proper drainage if depressions are used. Do not cross outdoor activity areas with service access. Ensure compliance with AT/FP standards, particularly for dumpster separation and access control. Consult installation fire officials concerning emergency access.

If the museum has food service which involves food deliveries and waste removal, a separate loading dock should be provided from the collections shipping and receiving dock.

#### 4-2.2 Architectural.

### 4-2.2.1 Exterior Design.

Museums are often thought of as important buildings due to their status as cultural landmarks. The exterior design may be either well integrated into the surrounding environment or more prominent if the decision is made to have the museum stand in contrast to its surroundings. If the museum is located on a base, the exterior design should comply with the Installation Appearance Plan (IAP).

### 4-2.2.1.1 Entrances.

Museum entrances should be clearly identifiable from parking areas with easy to follow directions to the main door. The building should have one primary means of public access unless a bus or group tour entrance is required to due facility size and expected visitor count. Provide drop-off areas to the primary entrance that are easily accessible

for people who are unable to walk from the parking lot. Consider covered waiting areas if people are expected to queue outside. Control all other service and emergency egress points with access limited to authorized individuals. Design the main entrance to be visible by inside staff. Incorporate a point of reference or landmark that serves as a welcome and transition location for visitors. Visually separate the primary entrance from other entrances and service areas.

Provide security doors or secure gates to exhibit areas and other non-public areas from public spaces that may be used after-hours. Locks must meet the requirements of the section in Chapter 3, entitled "Locks".

## 4-2.2.1.2 Exterior Materials/Architectural Character.

The museum should have a distinctive architectural character, whereby the architecture identifies the building as an impressive and inviting destination. Materials and detailing should be of high quality. The architectural character and the interior design of the museum should be integral and related. They both involve functional analysis and consideration of the appropriate environmental character, building organization, circulation, supervision, and flexibility requirements, as well as finishes and furnishings.

# 4-2.2.1.3 Exterior Signage.

Provide information regarding the museum's hours of operation on exterior signage that is visible to customers from their cars and at the entrance to the building.

# 4-2.2.1.4 Outdoor Public Areas.

Where site allows, provide outdoor gathering space for viewing exterior sculpture, works of art, or historical artifacts. These areas should include, as a minimum, specialty paving, benches, plantings, lighting and signage. Provide as much seclusion from adverse impacts (e.g. utility appurtenances, poor views, noise) as possible in order to create outdoor areas that lend themselves to quiet reflection.

## 4-2.2.2 Future Expansion Capability.

Plan for building design that permits additions as collections and storage needs grow. Design the structural system for easy expansion and additions, without over-designing the initial construction.

## 4-2.2.3 Building Circulation.

The museum should be designed with clarity of circulation in mind. Public circulation should flow with self-evident ease and without the need for extensive signage. Public circulation should be directed, but should also allow for some self-paced flexibility and choice among museum visitors, especially among repeat visitors.

## 4-2.2.4 Supervision and Security.

Provide only one main public entrance/exit that is a prominent architectural component to facilitate visitor wayfinding and supervision. A separate staff only entrance may also

be provided that is not in a prominent location, but near dedicated staff parking areas. All other exits should be for emergency use only and alarmed. Staff at the information/ticket desk should have visual control over the lobby, public toilets, museum store, special events area, and entrances to exhibit spaces. Provide closed circuit television (CCTV) monitoring capability for staff working at the information/ticket desk if a separate security room is not provided.

### 4-2.2.5 Windows.

Consider a larger storefront system in the lobby or special events area which could be temporarily removed or partially removed in order to accommodate the installation or removal of an oversized collection object.

### 4-2.2.6 Integrated Pest Management.

Food and beverage service, catering kitchens, vending areas and break rooms must be separated from all museum display and storage areas. Organic garbage disposal must be kept separate from museum collections areas. Loading docks should be dedicated to museum collections only. Collections storage rooms must include doors with closers and door sweeps.

### 4-2.2.7 Interior Design.

### 4-2.2.7.1 Interior Construction/Finishes.

Interior construction and finishes (floors, walls, and ceilings) should support the cultural theme of the museum facility and convey a cohesive image throughout. Museum facilities receive a tremendous amount of visitor traffic as well as heavy equipment traffic to facilitate exhibit changes. Durability is important when specifying materials for interior construction. Finishes should also be low maintenance and promote limited use of cleaning supplies and resources.

Interior finishes should provide a neutral backdrop for artwork and exhibits. Consider the mission of the museum when selecting interior finishes. Interactive, dramatic spaces may utilize dark ceiling and wall finishes creating a "black box" effect. Museums that are more informational or exhibit-based may use lighter tones on walls and ceilings to give the space a lighter feel, thereby allowing the exhibits and displays to stand out. The finishes within entry areas, lobbies and main halls should provide visual interest through the introduction of color and texture.

For more information on finishes in specific areas, see the Functional Data Sheets.

- Floors
  - Floor finishes should be durable, easy to maintain and provide slip resistance for those visiting the facility. Floors in main traffic areas (lobby, special events area, main corridors) should receive high-quality hard surface flooring materials such as epoxy terrazzo, stone, or porcelain tile. Utilize large format tiles to minimize grout lines, thereby reducing maintenance. Consider the introduction of

non-distracting flooring patterns for visual interest. Provide modular, recessed aluminum framed entrance floor mat systems at all major entries to deter the transition of exterior debris into the facility.

- Galleries and exhibit areas could utilize a variety of floor finishes (carpet tile, vinyl flooring materials, stone) to delineate specific collections or displays. Address flooring transitions to eliminate tripping hazards and ensure smooth transport of exhibit materials and artifacts.
- Where carpet is introduced, use tile products with 100% solutiondyed nylon fiber, multi-level loop construction. All carpets, backings and adhesive systems must be certified by Carpet and Rug Institute (CRI) Green Label Plus to ensure low VOCs, promoting healthy indoor air quality. The carpet tile backing system should be nonvinyl.
- Solid wood and composite wood flooring is not recommended for use in museum spaces.
- Walls
  - Wall finishes in public areas should be durable and promote an upscale image for the backdrop of the facility. Exterior wall finishes, such as brick or stone, could transition into interior spaces for visual flow and introduction of varying material textures. Consider the use of high performance coatings (pro-industrial, precatalyzed, water-based epoxy) on walls in high traffic and service areas. Fabric-wrapped wall panels may be introduced for acoustical benefit, visual interest or display requirements.
- Miscellaneous
  - Toilet partitions should be floor-mounted overhead-braced and constructed of stainless steel, solid plastic (HDPE) or color-through phenolic for durability and graffiti resistance.
  - Built-in casework and cabinetry should consist of plastic laminate base and wall cabinets with solid polymer (solid surfacing) material countertops. Provide integral solid surface material sinks at restrooms. Stainless steel sinks should be provided at all other locations.

## 4-2.2.7.2 Raised Access Flooring.

Raised access flooring may be introduced in changing exhibition spaces where flexibility of power and data accessibility is required. Consider load requirements as well as

equipment used for exhibit maintenance when selecting raised access floor product. Seal concrete under raised flooring with a clear water-borne sealer.

## 4-2.2.7.3 Interior Signage.

Develop a comprehensive interior signage package for the facility that addresses permanent spaces and facilitates visitor wayfinding which is critical to a positive museum experience. Consider low lighting levels within exhibit spaces and the impact on viewing critical directional or informational signage content.

Consider the use of digital signage and interactive floor plans, specifically at the main entry/lobby. The interior signage package should complement interior finishes and exhibit signage with regard to materials, fonts, and style.

## 4-2.2.7.4 Demountable and Operable Folding Partitions.

Consider the use of demountable partition systems in exhibit gallery spaces as well as office/administration areas. These partitions will add flexibility to areas that are prone to frequent reconfiguration. System should be non-progressive, moveable and easily reconfigurable unitized panels from a single manufacturer (SI Facilities Design Standards).

Consider the use of operable folding partitions to create temporary separate areas, such as within education/training spaces.

## 4-2.2.7.5 Fixed Theater Seating.

Provide fixed seating in theater spaces. Frame and upholstery finishes should be durable and easily cleaned. Design must comply with NFPA 101. Refer to SI Facilities Design Guide, Section 126100, Fixed Auditorium Seating, for recommended performance specifications. Ensure adequate positions are provided for wheelchairs.

## 4-2.2.7.6 Furniture, Fixtures and Equipment (FF&E).

Throughout the museum facility, it is crucial to provide enough seating, offering rest areas for visitors. This can be accomplished through the introduction of built-in or freestanding benches scattered within the facility. Consider FF&E construction and finish materials during the selection process to ensure off-gassing is kept to a minimum in all spaces.

For more information on FF&E in specific areas, see the Functional Data Sheets.

## 4-2.3 Structural.

## 4-2.3.1 Special Loading Conditions.

Floor live loads must be in accordance with UFC 3-301-01, *Structural Engineering*. Since locations of corridors are subject to change over time, use a minimum uniform live load of 100 pounds per square foot (4.79 kilopascals) over the entire floor area. Identify specific live loads based on the use of the space. Consider display size and weights along with potential equipment required to move or service the exhibits.

### 4-2.4 Mechanical.

### 4-2.4.1 Interior Design Conditions.

See Functional Data Sheets for additional requirements.

### 4-2.4.2 Temperature Control.

See Functional Data Sheets for additional requirements.

### 4-2.4.3 Humidity Control.

See Functional Data Sheets for additional requirements.

## 4-2.4.4 Heating, Ventilation, and Air Conditioning (HVAC) Design.

### 4-2.4.4.1 "Immersive" Experience Displays.

Coordinate with the end user on HVAC requirements needed in museum displays to create an "immersive" experience for the museum visitor (i.e., heating to simulate Vietnam, cooling to simulate Korea).

### 4-2.4.5 Acoustics and Noise.

See Functional Data Sheets for additional requirements.

## 4-2.5 Plumbing.

## 4-2.5.1 "Immersive" Experience Displays.

Coordinate with the end user on plumbing requirements needed in museum displays to create an "immersive" experience for the museum visitor (i.e., compressed air and hydraulics to simulate helicopter vibration).

### 4-2.6 Fire Protection.

### 4-2.6.1 Fire Protection Design.

Fire protection designs must incorporate the prescriptive-based options of NFPA 909. Performance-based options must not be considered without explicit approval of the NAVFAC Chief Fire Protection Engineer.

Designs must incorporate redundant fire protection concepts, employing active fire protection through automatic fire suppression and detection systems, passive fire barrier features, and limiting combustible fuel load in order to control and minimize potential injury to staff and losses to collections, mission, and infrastructure.

### 4-2.6.2 Applicable Guidance and Criteria.

- National Park Service *Museum Handbook, Part 1: Museum Collections,* Chapter 9: Museum Collections Security and Fire Protection
- NFPA 909, Code for the Protection of Cultural Resource Properties Museums, Libraries, and Places of Worship
- Smithsonian Institution Office of Safety, Health, and Environmental Management's Fire Protection and Life Safety Design Manual

### 4-2.6.3 Fire Alarm and Detection Systems.

Fire alarm and smoke detection systems must be provided throughout. Smoke detection in public exhibit and gathering spaces may be provided with spot, optical beam or early warning smoke detection as appropriate for the protected area. Serviceability and accessibility of detectors must be considered when selecting detector type. Incorporate necessary interfaces such that activation of the building fire alarm system automatically overrides theater A/V systems and other immersive type experiences.

## 4-2.6.4 Sprinkler Systems.

Fire Sprinkler System design criteria must comply with NFPA 13 –Installation of Sprinkler Systems, but must be designed for no less than Ordinary Hazard Group 2 criteria.

## 4-2.6.5 Passive Fire Protection.

Fire barriers must have a minimum one-hour fire resistive construction and be constructed as smoke barriers. Higher fire ratings may be required depending on the materials, process or hazards present, or as dictated by an applicable code or standard. In addition to fire separation requirements covered by the core documents, provide fire resistive barriers to separate and protect the following areas:

- Process areas or other rooms where collections will be inventoried, processed, restored, and cleaned.
- NGO spaces, such as the museum store or restaurant.

## 4-2.6.6 Interior Finishes and Decorative Materials.

- Wall and ceiling materials, paneling, and acoustical tile must be Class A or B, unless otherwise noted, with a maximum flame spread rating of 75 or less, and maximum smoke developed of 450 as tested in accordance with ASTM E84.
- Wood used for platforms, enclosures, cases over 100 cubic feet (or with heat producing equipment) or for other purposes must be fire retardant pressure impregnated lumber and markings clearly visible attesting to its fire retardant characteristics.

- Fire retardant coatings of intumescent paint or other fire retardant chemicals must not be used in lieu of fire retardant pressure impregnated treatment.
- Textiles or other materials treated with a fire retardant must be re-treated as per the recommended frequency by the treatment manufacturer. The building manager must maintain a record of the date and type of treatment for as long as the material is in use.
- Artificial rocks, faux environments, and similar construction must be fabricated of noncombustible materials to the greatest extent possible. Gypsum, glass fiber, metal lath and other noncombustible materials must be used in lieu of foamed plastics and other combustibles.
- Cellular or foamed plastics and expanded plastics must not be used unless they comply with the fire test criteria and limits on quantities in the IBC and in NFPA 101.

### 4-2.7 Electrical.

#### 4-2.7.1 Lighting.

Provide automatic controls to maintain minimum light levels throughout the facility and prevent the lights from completely turning off during occupied hours. Provide master control stations at main staff entrance and at information /ticket desk if a separate security room is not provided. See Functional Data Sheets for additional information.

### 4-2.7.2 Additional Lighting Requirements in Exhibit and Display Areas.

Provide SL for all of the various lighting systems used in the exhibit and display areas, addressing the following:

- Coordinate with the end user and exhibit designer to determine how much illuminance and how much exposure time is acceptable for the artifacts planned to be displayed in each area. Limit the maximum display illuminance based on sensitivity of the artifacts (See Table 3-1). The maximum is usually between 5 and 25 fc; (50 to 250 lux).
- Provide luminaire and light sources that provide a defused light pattern, appropriate warmth/coolness of light for the art, color rendering, and visual clarity.
- Provide sources that are suitable for illuminating color paintings and blackand-white prints.
- Limit the use of incandescent specialty lighting to prevent infrared (IR) damage. Use of incandescent lamps requires specific authorization from the end user.
- Provide adjustable lighting systems in rotating exhibit areas. Implement systems, such as Track lighting on a 10 ft. (3.0m) x 10 ft. (3.0m)

permanent grid, to accomplish the initial arrangement while building in flexibility to accommodate future display requirements.

- Comply with Accessibility Laws including provision of circulation pathway lighting into and out of exhibit areas with a minimum of 1 FC (10 lux).
- Incorporate specific pre-programmed controls to permit the light level to remain low or off until a visitor approaches.
- Fiber optics for displays are ideal and are usually integrated into the display cases. Coordinate with the end user, and incorporate the appropriate power and controls for these systems.
- Note: The exhibit systems are often provided via a separate contract, however, exhibit areas must still have a separate maintenance / ambient lighting system. Establish locations of controls and the planned control procedures so that both systems can be operated independently by the staff, at appropriate times.

### 4-2.7.3 Power.

All receptacles located in areas occupied by children, such as the Education Center, must be listed Tamper-Resistant (removable caps or plugs are not acceptable).

Coordinate with exhibit planners and provide dedicated sources of power to support the exhibit requirements. Ensure connection points, when concealed, are accessible to staff without disruption of planned exhibits. Provide modular underfloor or within floor power and communication systems in rotating exhibit areas, such as a 10 ft. (3.0m) x 10 ft. (3.0m) permanent underfloor grid, to accomplish the initial arrangement while building in flexibility to accommodate future display requirements.

# 4-2.7.4 CATV.

Coordinate with exhibit planners and provide infrastructure to support the educational interactive features planned for the exhibits.

See Functional Data Sheets for additional requirements.

## 4-2.7.5 Telecommunications.

Provide modular underfloor or within floor system in the rotating exhibit areas, such as a 10 ft. (3.0m) x 10 ft. (3.0m permanent underfloor grid, to accomplish the initial arrangement while building in flexibility to accommodate future display requirements. Provide recessed in floor telecommunication outlets in the Theatre, including at the stage and podium areas. Coordinate with the end user and provide the flexibility for the variety of potential functions / events.

See FDS for additional requirements.

### 4-2.7.6 Coordination.

The following items require interdiscipline coordination with the electrical design:

- Location of the cashier stations in museum stores that accommodate both data and telephone outlets.
- All power requirements for:
  - Lab equipment
  - Shop equipment
  - Food service equipment
  - Integration of food service equipment with fire suppression equipment

### 4-2.8 Electronic Security System (ESS).

See FDS for additional requirements.

### 4-2.8.1 ESS – Food Service and Museum Store.

When provided, ESS for the Food Service and Museum Store must be a standalone system. Coordinate requirements with service provider.

### 4-2.8.2 Intrusion Detection System (IDS).

- All Interior areas of a Museum through which reasonable access could be gained to works of art, artifacts, and archives must be protected by IDS.
- Provide point sensors on all windows, doors, and man-passable openings. Provide motion sensors within protected areas to protect all windows, doors, and man-passable openings and detect movement within the protected space.
- All emergency exit doors must be alarmed 24/7 and equipped with a local annunciation and delayed-egress is recommended with NFPA 101 compliance. Delayed egress hardware must be specified with the activation switch incorporated into the door panic hardware. Delayed egress hardware that integrates the activation switch within the magnetic locking mechanism is not permitted.

### 4-2.8.2.2 Exhibit Alarms.

Depending on value of the asset, some exhibit cabinets, wall mounted, or free standing exhibits may require IDS. When required, comply with the following:

- Exhibit cases must be protected with plunger or point sensor(s) on all doors/hatches and have vibration sensor(s) within the case. Sensors and wiring must be routed within the case, and protected from tampering.
- Wall mounted or free standing exhibits must be protected with plunger or point sensor and vibration sensor. In addition, wall mounted or free standing exhibits may utilize motion sensors with a curtain pattern to

create a detection zone around the asset. Protection patterns expand with distance from the detector. Therefore, careful detector placement is required to avoid inadvertent alarms. In most applications, floor mounted sensors are recommended. Movement within the detection zone should initiate a local sounder and alarm at the security office. In lieu of a toned alarm at the local sounder, consider a pre-recorded message such as "Please step back from the exhibit".

Provide a local sounder mounted at the exhibit to warn individuals who may have touched an exhibit case, wall mounted or free standing exhibits, or trespassed into an alarm zone. Provide a timer to silence the alarm after a preset time.

### 4-2.8.2.3 Local Annunciation.

A minimum of four local sounders should be placed in the corners of exhibit galleries. Additional sounders may be required in large galleries.

### 4-2.8.2.4 IDS Zones.

Staff only areas and public areas must be on separate IDS zones. In addition, the following areas will be on separate IDS Zones:

- Lobby, Special Events Area, Education Youth, and Theater
- Exhibition and Changing Exhibits
- Exhibit Alarms
- Collection Storage
- Exhibit Maintenance
- Facility Maintenance
- Loading Dock and Service Entrance

### 4-2.8.3 Access Control System (ACS).

At a minimum, provide card reader with keypad at the primary entrance, group tour entrance, primary staff entrance, loading dock entrance, ESS closet, the primary entrance of each protected area and IDS zone.

### 4-2.8.4 Closed Circuit Television (CCTV).

The following provides the minimum requirements.

### 4-2.8.4.1 Cameras.

Infrared (IR) illuminators are prohibited in areas that store or display IR sensitive objects or materials. Coordinate lighting design with camera locations; reference the Lighting in Areas Covered by CCTV section.

## 4-2.8.4.2 Cameras - Public Areas.

Provided camera coverage at the public entrances, lobby, emergency exits, loading dock, and in areas where the public has reasonable access to valuable assets. Provide a minimum of 75% camera coverage in the exhibit galley space with a combination of fixed and pan-tilt-zoom (PTZ) cameras. Cameras must provide coverage of:

- Alarmed cases and exhibits
- Museum windows
- Persons entering and exiting museum

### 4-2.8.4.3 Cameras - Non-Public Areas.

Provide camera coverage for the primary entrance to each protected area/IDS Zone, emergency exits, and within the protected area based on asset value.

### 4-2.8.4.4 CCTV Workstation.

Provide at locations indicated in FDS.

### 4-2.8.4.5 Video Recording.

System should have the capability to digitally record and store all cameras images for a minimum of seven days.

- On-demand and event activated recording must be 30 frames per second (fps)
- Routine recording should not be less than 10 fps
- Resolution should be no less than 720 X 480 pixels.

## 4-3 HISTORIC RESOURCE FACILITIES (HRF).

4-3.1 Civil.

### 4-3.1.1 Site Design.

All Historic Resource Facility site designs must be in accordance with Department of Defense (DoD) criteria. These criteria are based on national standards, private sector consensus standards, and model codes. Refer to UFC 4-440-01N, *Design: Warehouses and Covered Storage,* for additional design requirements.

### 4-3.1.2 Parking.

Provide parking for facilities staff and persons with disabilities within walking distance of the facility entrance. Parking areas should be separated from truck docks and other activity areas by some appropriate physical means. Provide access for the largest size truck expected to serve the facility along with materials handling apparatus and fire apparatus. Truck parking and turning space for the largest size truck expected must be provided.

# 4-3.1.3 Service Areas/Loading Docks.

Provide maneuvering space to facilitate loading and unloading operations at dock. Inside loading docks are preferable over outside docks. Outside docks should be protected by full width canopies to shield docks from precipitation. Protect building corners and dock areas from vehicle impact by using concrete filled bollards. Dock height will vary between 44 and 52 inches (1120 mm and 1320 mm) depending on the class of trucks served. Configure truck docks to conform to building, site, and traffic flow requirements. Provide dock levelers at all truck positions. Provide space to load and unload flatbed and low-boy trucks and to move material in and out of the facility using a hoist or similar material handling equipment. Specify dock leveler capacity to provide a minimum 20 year life.

### 4-3.2 Architectural.

### 4-3.2.1 Exterior Design.

If the historic resource facility is located on a base, the exterior design should comply with the Installation Appearance Plan (IAP).

### 4-3.2.2 Entrances.

Control all other service and emergency egress points, with access limited to authorized individuals. Design the main entrance to be visible by inside staff. Incorporate a point of reference or landmark that serves as a welcome and transition location for visitors. Visually separate the primary entrance from other entrances and service areas.

### 4-3.2.3 Roof and Rainwater Collection System.

Consider using the roof for the collection of rainwater for the Underwater Archaeology outdoor treatment tanks.

### 4-3.2.4 Future Expansion Capability.

Plan for building design that permits additions as collections and storage needs grow. Design the structural system for easy expansion and additions, without over-designing the initial construction.

## 4-3.2.5 Building Circulation.

The flow of an item or material into, through and out of the building must be considered during the design of a HRF. There should be direct, uninterrupted flow, without ramps, turns or steps, from the loading dock through shipping/receiving to packing/unpacking, holding, and final location.

## 4-3.2.6 Supervision and Security.

Provide only one main public entrance/exit that is a prominent architectural component to facilitate visitor wayfinding and supervision. A separate staff only entrance may also be provided that is not in a prominent location, but near dedicated staff parking areas.

All other exits should be for emergency use only and alarmed. Staff at the reception or security desk should have visual control over the entrance and access points to secured areas. Provide closed circuit television (CCTV) monitoring capability for staff working at the reception/security desk if a separate security room is not provided.

### 4-3.2.7 Integrated Pest Management.

Provide separate holding room for pest inspection and treatment of materials prior to entering the HRF.

Vending areas and break rooms must be separated from all collections and storage areas.

### 4-3.2.8 Interior Design.

### 4-3.2.8.1 Interior Construction/Finishes.

HRFs should incorporate the use of functional and practical interior construction and finishes. Interior construction materials and finishes should contain low to no Volatile Organic Compounds (VOCs). Off-gassing of VOCs could adversely affect historic artifacts and archival materials. Per NARA 1571, all interior finish materials used in areas where records are stored must be approved by NARA Preservation Programs (NWT). Ensure testing times are incorporated into project planning and construction schedules.

For more information on finishes in specific areas, see the Functional Data Sheets.

- Floors
  - Flat and smooth concrete floors must be utilized throughout storage and lab spaces. Ensure there are no changes in floor levels or materials in corridors or path of travel for collections. Coordinate with structural engineer. Use of carpet is not permitted in records storage areas, but may be used in other parts of the archival facility (such as administrative spaces and library areas).
  - Archival Storage Per NARA 1571, within archive/record areas, use a low VOC acrylic membrane curing compound for concrete floors, after which an epoxy should be applied. Limit off-gassing of any epoxy and floor coating used to less than 0.1 part per million by restricting the use of toluene and xylene in the floor coating mix.
  - Artifact Storage Per NPS Museum Handbook, within artifact storage and work areas, treat concrete floors with a sodium silicate sealing/curing agent which will harden and increase the density of the surface of the concrete. The floor should be easy to clean without the use of chemicals. Seal concrete floors with a water-borne sealer (deck gray or similar color so that dirt and wear will be evident) which does not off-gas during or after curing. Product

should be able to be reapplied once worn without the need to remove collections from the spaces.

- Ceilings
  - Do not install dropped ceilings in record storage areas since they obscure leaks, provide habitats for pests and acoustic tile material can generate dust and debris (National Park Service Museum Handbook, Part 1). Exposed ceiling structure (as well as all exposed ceiling pipes) must be painted with an acrylic water-reducible primer covered by two coats of latex paint (NARA 1571.12). Acoustical tile ceilings can be used in administrative spaces, corridors and other spaces where stacks are not present. Ceilings should be a light color.
- Walls
  - Per NARA 1571.12, use water-based latex paint for walls. Do not use oil-based or alkyd paints. All concrete block walls in storage areas must be primed and painted to prevent dust. Walls should receive a light color.
- Casework
  - Built-in casework and cabinetry should consist of plastic laminate base/wall cabinets with solid polymer (solid surfacing) material countertops. Countertops in lab spaces should be constructed of a material that is nonporous, heat- and scratch-resistant, such as stainless steel or epoxy resin. Provide integral solid surface material sinks at restrooms. Stainless steel sinks should be provided at all other locations.

## 4-3.2.8.2 Storage Systems.

- Archival Storage Systems
  - All archives/record storage shelving, racking and high density mobile shelving systems must meet National Archives and Records Administration (NARA) standards per 36 CFR 1234, Facility Standards for Records Storage Facilities. Per NARA 1571, all metal shelving surfaces within records storage areas must be factory-finished with a "powder-coating polymer that must be a polyester epoxy hybrid or best equivalent that passes NWTconducted or independent lab tests for hardness, coating stability, bending, coating adhesion, and coating durability." Paints must not exceed off-gassing limits specified in Appendix B of NARA 1571. Wood shelving is not permitted.
  - Shelving must be stabilized to prevent tipping. Seismic conditions must be considered during design. Air circulation around static

shelving in archival storage areas is critical. At perimeter shelving units, the use of perforated backs, coupled with placing units 6 inch (152mm) off walls, will facilitate air flow.

- Electronic media such as CDs, DVDs, and magnetic tapes may require specialized storage units with 4 inch (102mm) to 7 inch (178mm) high drawers, promoting vertical orientation of the media.
- Artifact Storage Systems
  - Micro artifact storage systems include cabinets, shelving units and racks depending on the type and size of the object or collection stored. Specialized storage cabinets can reduce artifact exposure to light, increase security with locking mechanisms, or create a micro-environment inside the cabinet to protect against dust, pollutants, and pests. Macro artifact storage requires the use of heavy-duty widespan shelving or warehouse pallet rack systems. Refer to UFC 4-440-01, *Design: Warehouses and Storage Facilities*, for additional information. Macro and micro storage units could also be designed as a high density mobile system. Incorporate aisles that allow for safe handling of artifacts as well as full operation of any drawers or doors. Macro artifact mobile systems would need to accommodate forklift-accessible crates.
  - The use of restraining bars or cords secured to edges of shelves is recommended to prevent objects from falling, especially for collections housed in mobile storage systems or in earthquake zones. Per the NPS Museum Handbook, consider raising static storage shelving and cabinets off the floor at least 4 inches (102mm), preferably 6 inches (152mm) on metal risers to protect against flooding, pests and to facilitate cleaning. Artifact storage units should be factory-finished to match the requirements for Archival Storage Systems as described above.

# 4-3.2.8.3 Furniture, Fixtures and Equipment (FF&E).

For information on FF&E in specific areas, see the Functional Data Sheets.

## 4-3.3 Mechanical.

# 4-3.3.1 Interior Design Conditions.

See Functional Data Sheets for additional requirements.

## 4-3.3.2 Temperature Control.

See Functional Data Sheets for additional requirements.

## 4-3.3.3 Humidity Control.

See Functional Data Sheets for additional requirements.

## 4-3.3.4 HVAC.

See Functional Data Sheets for additional requirements.

## 4-3.3.5 Acoustics and Noise.

See Functional Data Sheets for additional requirements.

# 4-3.4 Plumbing.

See Functional Data Sheets for additional requirements.

# 4-3.4.1 Underwater Archaeology Floor Drains.

For conservation areas, coordinate with the user on the extensive network of floor drains that include chemical traps and neutralizers, as well as the capacity to handle catastrophic failures of vats capable of holding hundreds of gallons of diluted solutions.

Provide piping from floor drains to separate chemical containment system that includes holding tank(s) sized to accommodate the site where the facility is located and the maintenance program for evacuating them on a periodic basis (i.e., monthly, biannually, as needed).

# 4-3.4.2 Access to Underwater Archaeology Holding Tank(s).

Provide personnel access to holding tank(s) for the disposal of chemicals.

# 4-3.4.3 Compressed Air System for Underwater Archaeology.

Centralize compressed air system for Underwater Archaeology. If feasible, provide air compressor and air dryer in the space for the remote sensing equipment and dive locker. If air compressor and air dryer are provided in the covered area used for the outdoor treatment tanks and equipment storage, provide outdoor rated system, mounted on a slab.

# 4-3.5 Fire Protection.

## 4-3.5.1 Fire Area Limitation.

The storage of collections and high-value items (including art, artifacts, rare books, archival materials, and objects of historic value) must be stored in fire compartments sized to minimize the maximum foreseeable loss of items stored in any one compartment from a single fire event.

• Artifacts Storage Areas: The maximum size of any single collection storage space must be 30,000 sf (2790 m2). Smaller spaces may be required, depending on the value of collection items stored.

Archival Material and Record Storage Areas (excluding Hazardous materials, including records on cellulose nitrate film): For storage of items deemed "vital" as defined in NFPA 232, the maximum storage volume of vital archival materials or records must not exceed 25,000 cubic ft (708 m3) in a single compartment. Items not deemed "vital" are considered "important" as defined in NFPA 232. The maximum storage volume of important archival materials or records must not exceed 125,000 cubic ft (3540 m3) in a single compartment.

# 4-3.5.2 Fire Area Separation.

The storage of collections and high-value items (including art, artifacts, rare books, archival materials, and objects of historic value) must be protected by passive and active fire protection measures. These measures include the following unless determined otherwise by the NAVFAC fire protection engineer:

- Separate storage areas from other areas with minimum 3-hour fire-rated construction. Barriers must also be constructed as smoke barriers. Higher fire ratings may be required depending on the materials stored and hazard presented.
- Items of extreme value must be stored in fire-resistive vaults, containers, or safes.
- Archival material and records deemed "vital" as defined in NFPA 232 must be separated from other areas with minimum four-hour rated construction.
- Collection storage rooms must be dedicated for such purpose. Artifact processing, packing, unpacking, crate and packaging storage, research performed on artifacts, and conservation of artifacts must not be conducted in collection storage rooms. Separate spaces must be incorporated into the design for these purposes.
- Each collection's storage area must have a separately zoned HVAC configured to go to full exhaust mode upon smoke detection operation in a corresponding HVAC zone. Coordinate design requirements and features with the project mechanical engineer.
- Artifacts process areas or other rooms where artifacts will be inventoried, processed, cleaned and restored must be separated from other areas by a minimum one-hour fire-rated construction. Barriers must also be constructed as smoke barriers. Higher fire ratings may be required depending on the materials in process and hazard present.

## 4-3.5.3 Fire Suppression.

• Wet-pipe fire sprinkler systems must be provided throughout unless ambient or design temperatures warrant consideration for freeze protection. Antifreeze systems are prohibited.

- The protection of artifact storage areas must be based on Class IV commodities, unless a more severe class of storage is anticipated. Use Early Suppression Fast Response (ESFR) protection methods.
- Storage areas utilizing high density mobile shelving systems must be protected with ESFR sprinklers. High density mobile storage of archival materials and records must comply with the provisions of NFPA 13 for "Mobile High Bay Records Storage". These requirements also apply to mobile storage units less than 12 ft (3.7m) high.
- Standpipe systems must be provided for storage areas utilizing compact mobile storage units. Fire department hose outlets must be spaced so that any point in the record storage area can be reached with a 50-foot (15.2m) hose stream from a 100-foot (30.4m) hose lay.
- Where books or records are stored in fixed open book shelves, the provisions of NFPA 909 and of NFPA 13 for "Library Stack Areas and Record Storage" apply. Performance-based options of NFPA 909 must not be considered without explicit approval of the NAVFAC Chief Fire Protection Engineer.
- Supplemental systems, such as clean agent fire extinguishing systems, may be considered based on hazard, risk, and value of the items stored. Clean agent fire extinguishing systems are not a substitute for required automatic sprinkler systems.

## 4-3.5.4 Fire Alarm and Detection.

Artifact and archive storage and processing areas must be protected with early warning smoke detection systems. Each storage area defined by fire rated partitions will be zoned separately. Alarm threshold activation will initiate HVAC smoke exhaust mode.

# 4-3.5.5 Special Occupancy Requirements.

Archival material and record storage areas must be designed and constructed in accordance with NFPA 232 for "vital" and "important" records defined except that fire area separation requirements for "important" records must be as required above.

The storage of records on cellulose nitrate film must be in accordance with NFPA 40, Standard for the Storage and Handling of Cellulose Nitrate Film.

The protection of laboratories using chemicals must be in accordance with NFPA 45, Standard on Fire Protection for Laboratories Using Chemicals.

# 4-3.6 Electrical.

## 4-3.6.1 Lighting.

See Functional Data Sheets for specific lighting requirements. Coordinate with the user, and provide lighting controls based on the specific area zoning requirements.

Include sequentially timed lighting activated as individuals progress through the zoned areas, where appropriate.

# 4-3.6.2 Power.

See Functional Data Sheets for specific additional power requirements.

# 4-3.6.3 CATV.

See Functional Data Sheets for additional requirements.

## 4-3.6.4 Telecommunications.

See Functional Data Sheets for additional requirements.

### 4-3.6.5 Coordination.

The following items require coordination with the electrical design:

All power requirements for:

- Lab equipment
- X-ray equipment
- Shop equipment

# 4-3.7 Electronic Security System (ESS).

See Functional Data Sheets for additional requirements.

## 4-3.7.1 Intrusion Detection System (IDS).

All Interior areas of a Historic Resource Facility through which reasonable access could be gained to works of art, artifacts, and archives must be protected by IDS.

- Provide point sensors on all windows, doors, and man-passable openings. Provide motion sensors within protected areas to protect all windows, doors, and man-passable openings and detect movement within the protected space.
- All emergency exit doors must be alarmed 24/7 and equipped with a local annunciation and delayed-egress is recommended with NFPA 101 compliance. Delayed egress hardware must be specified with the activation switch incorporated into the door panic hardware. Delayed egress hardware that integrates the activation switch within the magnetic locking mechanism will not be permitted.

## 4-3.7.1.2 IDS Zones.

Staff only areas and public areas must be on separate IDS zones. In addition, the following areas must be on separate IDS Zones:

- Underwater Archaeology
- Art Storage
- Artifact Storage
- Arms Storage
- Archives
- Top secret/Open Storage functional areas
- Archive Secure Space
- Loading Dock

# 4-3.7.2 Access Control System (ACS).

At a minimum, provide card reader with keypad at the primary entrance, staff entrance(s), loading dock entrance, ESS closet, and the primary entrance of each protected area and IDS zone.

# 4-3.7.3 Closed Circuit Television (CCTV).

The following provides the minimum requirement.

## 4-3.7.3.1 Cameras.

Cameras are prohibited in areas containing classified materials. IR cameras or IR illuminators are prohibited in areas that store or display IR sensitive objects or materials. Coordinate lighting design with camera locations; reference the Lighting in Areas Covered by CCTV section.

## 4-3.7.3.2 Cameras - Public Areas.

Provided camera coverage at the public/Staff entrances, emergency exits, loading dock, and in areas where the public has reasonable access to valuable assets.

#### 4-3.7.3.3 Cameras - Non-Public Areas.

Provide camera coverage for the primary entrance to each protected area/IDS Zone, emergency exits, and within the protected area based on asset value.

#### 4-3.7.3.4 CCTV Workstation.

Provide at locations indicated in FDS.

#### 4-3.7.3.5 Video Recording.

System must have the capability to digitally record and store all cameras images for a minimum of seven days.

• On-demand and event activated recording must be 30 frames per second (fps)

- Routine recording should not be less than 7 fps
- Resolution should not be less than 720 X 480 pixels

# APPENDIX A REFERENCES

## ADVISORY COUNCIL ON HISTORIC PRESERVATION

#### http://www.achp.gov

National Historic Preservation Act, http://www.achp.gov/nhpa.html

## AMERICAN ALLIANCE OF MUSEUMS

#### http://www.aam-us.org

National Standards and Best Practices for U.S. Museums

# AMERICAN SOCIETY OF HEATING, REFRIGERATION AND AIR CONDITIONING ENGINEERS (ASHRAE)

#### http://www.ashrae.org/

- ASHRAE HVAC Applications Handbook, Chapter, "Museums, Galleries, Archives, and Libraries"
- ASHRAE HVAC Applications Handbook, Chapter, "Laboratories"
- ASHRAE Standard 52.2, Method of Testing General Ventilation Air-Cleaning Devices for Removal Efficiency by Particle Size

ASHRAE Standard 62.1, Ventilation for Acceptable Indoor Air Quality

#### **ASTM INTERNATIONAL**

#### http://www.astm.org

- ASTM A240/A240M, Standard Specification for Chromium and Chromium-Nickel Stainless Steel Plate, Sheet, and Strip for Pressure Vessels and for General Applications
- ASTM A641/A641M, Standard Specification for Zinc–Coated (Galvanized) Carbon Steel Wire
- ASTM A653/A653M, Standard Specification for Steel Sheet, Zinc-Coated (Galvanized) or Zinc-Iron Alloy-Coated (Galvannealed) by the Hot-Dip Process
- ASTM E84, Standard Test Method for Surface Burning Characteristics of Building Materials

## CODE OF FEDERAL REGULATIONS

http://www.archives.gov/federal-register/cfr/

- 36 CFR 79, Curation of Federally-Owned and Administered Archaeological Collections
- 36 CFR 1234.10 to1234.14, *Facility Standards for Records Storage Facilities* (formerly numbered 36 CFR 1228.228 to 1228.232)
- 36 CFR 1234.20, Creation and Use of Data Files

## DEPARTMENT OF DEFENSE

Intelligence Community Standard (ICS) 705-1, *Physical and Technical Security Standards for Sensitive Compartmented Information Facilities* 

# DEPARTMENT OF DEFENSE, FEDERAL SPECIFICATIONS AND STANDARDS

http://quicksearch.dla.mil/index.cfm

- AA-D-600, Door, Vault, Security
- AA-V-2737, Modular Vault Systems
- FF-L-2890, Lock Extension (Pedestrian Door, Deadbolt)

FF-L-2937, Combination Lock, Mechanical

## DEPARTMENT OF DEFENSE, UNIFIED FACILITIES CRITERIA

#### http://dod.wbdg.org/

- UFC 1-200-01, General Building Requirements
- UFC 2-000-05N/P-80, Facility Planning for Navy and Marine Corps Shore Installations
- UFC 3-101-01, Architecture
- UFC 3-120-01, Design: Sign Standards
- UFC 3-201-01, Civil Engineering
- UFC 3-201-02, Landscape Architecture
- UFC 3-301-01, Structural Engineering
- UFC 3-410-04, Industrial Ventilation
- UFC 3-501-01, *Electrical Engineering*
- UFC 3-520-01, Interior Electrical Systems

UFC 3-530-01, Design: Interior and Exterior Lighting Controls

- UFC 3-540-01 (Final Draft dated 11/2013), *Engine Driven Generator Systems for Backup Power Applications* – (Note: this version is applicable on projects and is available on the Navy Design Build Master (NDBM) website until the official unified version is available. <u>http://www.wbdg.org/ndbm/design\_guidance.php</u>)
- UFC 3-580-10, Navy and Marine Corps Intranet (NMCI) Standard Construction Practices
- UFC 3-600-01, Fire Protection Engineering for Facilities
- UFC 4-010-05, Sensitive Compartmented Information Facilities Planning, Design, and Construction
- UFC 4-020-01, DoD Security Engineering Facilities Planning Manual
- UFC 4-021-02, Electronic Security Systems

UFC 4-440-01, *Design: Warehouses and Storage Facilities,* currently in Draft and anticipated to be published January 2014.

UFC 4-610-01, Administrative Facilities

UFC 4-740-20, Libraries

UFGS 23 09 23.13 20, BACnet Direct Digital Control Systems for HVAC

## DEPARTMENT OF THE NAVY

- OPNAVINST 5450.342, *Mission, Functions, and Tasks of the Naval History and Heritage Command*
- OPNAVINST 5530.13C Physical Security Instruction for Conventional Arms, Ammunition, and Explosives (AA&E)

SECNAVINST 4000.35A, Cultural Resources Program

SECNAVINST M-5510.36, Information Security Program

## ILLUMINATING ENGINEERING SOCIETY OF NORTH AMERICA (IES)

http://www.ies.org

Lighting Handbook Reference and Application

## INTERNATIONAL CODE COUNCIL

http://www.iccsafe.org

International Building Code

## NATIONAL ARCHIVES AND RECORDS ADMINISTRATION (NARA)

http://www.archives.gov

NARA 1571, Archival Storage Standards

## NATIONAL FIRE PROTECTION ASSOCIATION (NFPA)

#### http://www.nfpa.org

NFPA 13, Installation of Sprinkler Systems

NFPA 40, Standard for the Storage and Handling of Cellulose Nitrate Film

NFPA 45, Standard on Fire Protection for Laboratories Using Chemicals

NFPA 101, Life Safety Code

NFPA 232, Standard for the Protection of Records

NFPA 909, Code for the Protection of Cultural Resource Properties - Museums, Libraries, and Places of Worship

#### NATIONAL PARK SERVICE

Museum Handbook, Part 1: Museum Collections, http://www.nps.gov/museum/publications/MHI/mushbkl.html

Archaeological Resources Protection Act, http://www.nps.gov/archeology/tools/Laws/arpa.htm

# SMITHSONIAN INSTITUTION, OFFICE OF ENGINEERING DESIGN AND CONSTRUCTION (OEDC)

http://www.ofeo.si.edu/

Smithsonian Institution Facilities Design Standard

#### UNDERWRITER'S LABORATORIES

http://www.ul.com

UL 681, Installation and Classification of Burglar and Holdup Alarm Systems

## UL 2050, National Industrial Security Systems

## UNITED STATES ACCESS BOARD

Architectural Barriers Act, <u>http://www.access-board.gov/the-board/laws/architectural-barriers-act-aba</u>

Architectural Barriers Act Accessibility Standard, <u>http://www.access-</u> board.gov/guidelines-and-standards/buildings-and-sites/about-the-aba-standards This Page Intentionally Left Blank

## **APPENDIX B RESOURCES**

- Lord, B., Lord, G. D., & Martin, L. (Eds.). (2012). *Manual of Museum Planning: Sustainable Space, Facilities, and Operations.* (3<sup>rd</sup> ed.). Plymouth, UK: AltaMira Press.
- MSA's Manager's Guide: Basic Guidelines for the New Museum Store Manager and The New Store Workbook. Museum Store Association (MSA).
- Pacifico, M. & Wilsted, T. (Eds.). (2009). Archival and Special Collections Facilities: Guidelines for Archivists, Librarians, Architects, and Engineers. Chicago: Society of American Archivists.
- Wilsted, T. (2007). *Planning New and Remodeled Archival Facilities.* Chicago: Society of American Archivists.

This Page Intentionally Left Blank

## APPENDIX C GLOSSARY

#### C-1 ACRONYMS AND ABBREVIATIONS

- AAM American Alliance of Museums
- ACS Access Control System
- ACT Acoustic Ceiling Tile
- ABA Architectural Barriers Act
- ABAAS Architectural Barriers Act Accessibility Standard
- ADA Americans with Disabilities Act
- ADAAG Americans with Disabilities Act Architectural Guidelines
- AFCI Arc-Fault Circuit Interrupters
- A/E Architect/Engineer
- AFCEC Air Force Civil Engineer Center
- ANSI American National Standards Institute
- APF Appropriated Funds
- ASTM American Society for Testing and Materials
- AT Antiterrorism
- A/V Audio/Visual
- BAS Building Automation System
- BEAP Base Exterior Architectural Plan
- BFR Basic Facility Requirements
- C Celsius
- CAC Common Access Card
- CATV Cable Television
- CCTV Closed Circuit Television
- CD Compact Disk
- CD-ROM Compact Disk Read Only Memory

- CFR Code of Federal Regulations
- CID Comprehensive Interior Design
- cm Centimeter
- CONUS Continental United States
- CPSC U.S. Consumer Product Safety Commission
- CRI Color Rendering Index, Carpet and Rug Institute
- CTTA Certifying Tempest Technical Authority
- dB Decibels
- DDC Direct Digital Control
- DDN Defense Data Network
- deg Degrees
- DNI Director of National Intelligence or Director of Naval Intelligence
- DoD Department of Defense
- DODD Department of Defense Directive
- DODI Department of Defense Instruction
- DON Department of the Navy
- DVD-ROM Digital Versatile Disk Read Only Memory
- E-Mail Electronic Mail
- EMCS Energy Monitoring Control System
- EPA Environmental Protection Agency
- ESFA Early Suppression Fast Response
- ESS Electronic Security System
- ETS Electronic Transfer System
- F Fahrenheit
- FA/MNS Fire Alarm/Mass Notification System
- FC Facilities Criteria

- FDS Functional Data Sheet
- FED-STD Federal Standard
- FEMP Federal Energy Management Program
- FF&E Furniture, Fixtures and Equipment
- FIPS Federal Information Processing Standards
- FOA Field Operating Agencies
- FOIA Freedom of Information Act
- FPCON Force Protection Condition
- FPE Fire Protection Engineer
- fps Frames per second
- FRT Fire Retardant-Treated
- ft Foot or Feet
- FY Fiscal Year
- GFCI Ground-Fault Circuit Interrupter
- GSA General Services Administration
- GWB Gypsum Wall Board
- HDPE High Density Polyethylene
- HEPA High-Efficiency Particulate Air
- HQUSACE Headquarters, United States Army Corps of Engineers
- HRF Historic Resource Facility or Historic Resource Facilities
- HSS High Security Switches
- HVAC Heating, Ventilating, and Air Conditioning
- IAP Installation Appearance Plan
- IBC International Building Code
- ICS Intelligence Community Standard
- IDS Intrusion Detection System

- IESNA Illuminating Engineering Society of North America IPM Integrated Pest Management IR Infrared ISP Internet Service Provider IT Information Technology JWICS Joint Worldwide Intelligence Communications System Kgf Kilogram-force LAN Local Area Network LC Library of Congress LED Light Emitting Diode LEED Leadership in Energy and Environmental Design LID Low Impact Development LRC Learning Resource Center LZ2 Lighting Zone 2 Meter m Millimeters mm MERV Minimum Efficiency Reporting Value MILCON Military Construction MIL-HDBK Military Handbook MLOP Medium Level of Protection MSA Museum Store Association MWR Morale, Welfare, and Recreation NARA National Archives and Records Administration NATO North Atlantic Treaty Organization NAVFAC Naval Facilities Engineering Command
- NDBM Navy Design Build Master

- NEC National Electric Code
- NFPA National Fire Protection Association
- NGE Non-Governmental Entity
- NGO Non-Governmental Organization
- NHHC Naval History and Heritage Command
- NIC Noise Isolation Class
- NIPRNet Non-Secure or Non-Classified Internet Protocol Router Network
- NISO National Information Standards Organization
- NPS National Park Service
- NRC Noise Reduction Coefficient
- NWT NARA Preservation Programs
- OCONUS Outside Continental United States
- OMSI Operations and Maintenance Support Information
- OPNAV Chief of Naval Operations
- OSHA Occupational Safety and Health Administration
- PA Public Address
- PCAS Post-Construction Award Services
- PDS Protected Distribution System
- PME Professional Military Education
- PO Private Organization
- POS Point of Sale
- psi Pound per square inch
- PTS Performance Technical Specifications
- PTZ Pan-Tilt-Zoom
- PWS Performance Work Statement
- QA/QC Quality Assurance/Quality Control

- RFP Request for Proposal
- RH Relative Humidity
- SCIF Sensitive Compartmented Information Facility
- SECNAV Secretary of the Navy
- sf Square Feet
- SID Structural Interior Design
- SIPRNet Secret or Secure Internet Protocol Router Network
- SMACNA Sheet Metal and Air Conditioning Contractors' National Association
- SI Smithsonian Institution
- SL Sensitive Lighting
- SOW Statement of Work
- SPD Surge Protection Device
- SRAN Supply Record Account Number
- SAA Society of American Archivists
- STC Sound Transmission Coefficient
- UA Underwater Archaeology
- UFAS Uniform Federal Accessibility Standards
- UFC Unified Facilities Criteria
- UFGS Unified Facilities Guide Specifications
- UL Underwriters Laboratories
- UMCS Utility Monitoring Control System
- UPS Uninterruptable Power Supply
- US United States
- USAF United States Air Force
- USGBC United States Green Building Council
- UV Ultraviolet

VI	Visual Information
VOC	Volatile Organic Compound
VRV	Variable Refrigerant Volume
WBDG	Whole Building Design Guide
WBS	Work Breakdown Structure

# C-2 DEFINITIONS

**Accessioning.** The formal act of accepting an object(s) into the category of materials that a museum or historic resources facility holds in the public trust which typically includes the creation of an immediate, brief, and permanent record utilizing a control number for an object or group of objects. An accession record typically includes the accession number, the date and nature of acquisition (i.e. gift, excavation, purchase, bequest), the source, a brief identification and description, condition, place of origin, value, and name of staff member recording the accession.

**Archives.** An archive is a repository of historically significant material. The Archives Branch of the Naval History and Heritage Command collects, preserves, arranges, describes, catalogs and makes available for use material consisting of paper-based, photographic, and electronic documentation.

**Artifact.** An object created by people that is indicative of or exemplifies a specific period of time, culture, or activity.

**Cataloging.** The process of listing something for inclusion in a catalog. In library and information science, the process encompasses the production of bibliographic descriptions of books as well as other types of discovery tools for documents. Today cataloging study and practice has broadened and merged with that of metadata ("data about data contents").

**Cold Storage.** A Critical Space storage room for film and audio recordings where cold temperatures must be maintained in order to protect and preserve the collections.

**Collections.** Objects, documents, books, serials, and other media that museums, libraries, archives, manuscript repositories, and historic resource facilities hold in trust for the public. Items are usually considered a part of a collection once they are accessioned or cataloged.

**Conservation.** A process by which objects are treated with the goal of keeping them in their original or current condition in perpetuity.

**Critical Space.** An area or space where the respective indoor temperature and relative humidity requirements must be maintained 24 hours/day, 365 days/year in order to protect and preserve naval artifacts, archives, and art.

**Curator.** A curator is the keeper or custodian of a museum or other collection. The Curator Branch of the Naval History and Heritage Command ensures the proper documentation, care, and preservation of the Navy's historical artifacts, and makes them available to the Navy and to the public in order to develop a better understanding of and fuller support for the Navy.

**Electronic Security System (ESS).** The integrated electronic system that encompasses interior and exterior Intrusion Detection Systems (IDS), Closed Circuit Television (CCTV) systems for assessment of alarm conditions, Access Control Systems (ACS), Data Transmission Media (DTM), and alarm reporting systems for monitoring, control, and display.

**Historic Resource Facility.** A type of storage facility that may include one or more of the following functional areas: administrative, archives, artifacts (including historical art, property, artifacts and collections), exhibit programs, library and underwater archaeology.

**Histories.** Histories is a functional group within the Naval History and Heritage Command, which conducts historical research and analysis, and produces historical knowledge products ranging from scholarly monographs and policy papers, to on-line chronologies and blog postings. The Histories Branch also promotes and supports outside research of naval history.

**Immersive Experience.** Museum display that simulates an actual environment or historical event and provides the viewer with a feeling of being there.

**Integrated Pest Management.** The coordination of information about pests and environmental conditions with available pest control methods to prevent unacceptable levels of pest damage while minimizing hazards to people, property, collections, and the environment. IPM programs apply a holistic approach to pest management decision making and consider all appropriate options, including but not limited to pesticides.

**Intrusion Detection System (IDS).** A system consisting of interior and exterior sensors, surveillance devices, and associated communication subsystems that collectively detect an intrusion of a specified site, facility, or perimeter and annunciate an alarm.

**Library.** An organized collection of information resources made accessible to a defined community for reference or borrowing. It provides physical or digital access to material, and may be a physical building or room, or a virtual space, or both. A library's collection can include books, periodicals, newspapers, manuscripts, films, maps, prints, documents, microform, CDs, cassettes, videotapes, DVDs, Blu-ray Discs, e-books, audiobooks, databases, and other formats. A library is organized for use and maintained by a public body, an institution, a corporation, or a private individual. Public

and institutional collections and services may be intended for use by people who are unable to purchase an extensive collection themselves, who need material no individual can reasonably be expected to have, or who require professional assistance with their research. In addition to providing materials, libraries also provide the services of librarians who are experts at finding and organizing information and at interpreting information needs. Libraries often provide quiet areas for studying, and they also often offer common areas to facilitate group study and collaboration. Libraries often provide public facilities for access to their electronic resources and the Internet. Modern libraries are increasingly being redefined as places to get unrestricted access to information in many formats and from many sources. They are extending services beyond the physical walls of a building, by providing material accessible by electronic means, and by providing the assistance of librarians in navigating and analyzing very large amounts of information with a variety of digital tools.

**Macro Artifact.** Artifact that is larger in size than a micro artifact and may need a specialty built crate that takes up more than a 4 ft (1.2m) by 4 ft (1.2m) pallet on the floor. Examples of macro artifacts include large ordnance and cannons, ship control panels, anchors, submarine sails, boats, and submersibles.

**Micro Artifact.** Artifact that can be placed within a cabinet or storage rack, can be packaged together for bulk storage, or takes up no more than one standard 4 ft (1.2m) by 4 ft (1.2m) pallet. Examples of micro artifacts include objects as small as a uniform button up to objects such as ship's bells or other equipment.

**Micro-environment.** A climate-controlled and secure space for the display or storage of artifacts within a sealed case or frame. Micro-environments are utilized in facilities where environmental control is not feasible for entire rooms.

**Physical Security.** That part of security concerned with physical measures designed to safeguard personnel; to prevent or delay unauthorized access to equipment, installations, material, and documents; and to safeguard them against espionage, sabotage, damage, and theft.

**Preservation.** A branch of library and information science concerned with maintaining or restoring access to artifacts, documents, and records through the study, diagnosis, treatment and prevention of decay and damage. It should be distinguished from conservation, which refers to the treatment and repair of individual items to slow decay or restore them to a usable state.

**Processing.** A systematic means of bringing an artifact, document, or record into the collection. Processing includes formally accessioning the artifacts, documents, or records, cataloguing, photographing/scanning, packing and/or housing them for storage, and creating a written and/or electronic record of this documentation.

**Records.** All books, papers, maps, photographs, machine readable materials, or other documentary materials, regardless of physical form or characteristics, made or received by an agency of the United States Government under Federal law or in connection with

the transaction of public business and preserved or appropriate for preservation by that agency or its legitimate successor as evidence of the organization, functions, policies, decisions, procedures, operations, or other activities of the Government or because of the information value of data in them. Materials made or acquired or preserved solely for reference or exhibition purposes, extra copies of documents preserved only for convenience of reference, and stock of publications and of processed documents are not included.

**Security Lighting.** Security lighting provides illumination during periods of darkness or in areas of low visibility to aid in the detection, assessment, and interdiction of aggressors by security forces. Security Lighting is sometimes referred to as protective lighting.

**Sensitive Lighting (SL).** Lighting with special characteristics required to be used in areas displaying, handling or storing artifacts or archival materials. See the electrical paragraphs within this FC for detailed information.

**Storage Systems.** A system of stationary or mobile storage shelving units, cabinets, racks or other storage solutions. High-density mobile systems include storage units, in varying sizes and configurations, on wheeled carriages which travel on recessed or low-profile tracks. High-density mobile systems offer increased storage capacity and can be either motorized or manually operated.

**Underwater Archaeology.** Underwater Archaeology is a branch under the Naval History and Heritage Command that is tasked to manage and oversee historical underwater archaeology, conservation projects, and activities that relate to the Curator of the Navy. Underwater Archaeology conducts compliance and permitting responsibilities related to cultural resources management and Sunken Military Craft Act compliance as defined in the appropriate directives.

Vault. A room specifically designed to provide resistance to forced and covert entry.

#### APPENDIX D MUSEUM FUNCTIONAL DATA SHEETS

This appendix further identifies specific design needs for individual spaces within Museums. Building design criteria are provided in a standard Functional Data Sheet (FDS) table format that generally follows the Uniformat II/Work Breakdown Structure (WBS). The Interior Construction/Built-In Equipment category includes anything physically attached or plumbed to the building such as counters, cabinets, casework, toilet accessories, window shades or blinds, and recessed projection screens. The Furnishings and Equipment category includes loose or moveable items such as desks, chairs, and shelving.

The Functional Data Sheets are presented as a guide for the designer, planner, or RFP preparer. It is intended that the information in them are the minimum requirements for the respective rooms and spaces. These minimum requirements apply in addition to all other requirements of this FC and other referenced documents. In the event of a mutually exclusive conflict or where both requirements cannot be satisfied, the Functional Data Sheets take precedence. However, if in the best judgment of the designer, a more restrictive requirement is appropriate, the more restrictive requirement may be applied after consulting with the user. Note that blank spaces found in the Functional Data Sheets indicate building components or systems should follow standard guidance per UFC 1-200-01, *General Building Requirements*.

Table D-1 Museum – Vestibul
-----------------------------

Ceiling Height       8 ft. (2.4m) minimum.         Windows       Storefront system for daylighting and vision into lobby.         Doors       Heavy duty storefront system to accommodate high visitor traffic.         Interior Construction /       Provide recessed walk-off mat.         Built-In Equipment       Vuly storefront system such as wood, stone, or continuation of exterior finishes.         Floor       Hard surface (terrazzo, stone/porcelain tile, etc.).         Base       Terrazzo, stone (coordinate with floor material).         Ceiling       Painted plaster or GWB, or decorative ceiling treatment.         Plumbing       Provide per Chapter 3. Provide only heating in vestibule.         Pire Protection and Life       Provide per Chapter 3. Provide only heating in vestibule.         Safety       Provide per Chapter 3.         Power       Provide per Chapter 3.         Lighting       Provide per Chapter 3.         Mind advighting with dimmability controls.       Conmunication         Telephone       Data         CATV       Provide per Chapter 3 & 4.         ACS       Provide per Chapter 3 & 4.         ACS       Provide per Chapter 3 & 4.         ACS       Provide per Chapter 3 & 4.         Acoustics       Furnishings and         Equipment       Special Requirements	Deceminations (Illegan	V/actibula N			
Windows       Storefront system for daylighting and vision into lobby.         Doors       Heavy duty storefront system to accommodate high visitor traffic.         Interior Construction /       Provide recessed walk-off mat.         Built-In Equipment       Provide recessed walk-off mat.         Finishes       Walls       Upgraded wall finish system such as wood, stone, or continuation of exterior finishes.         Floor       Hard surface (terrazzo, stone/porcelain tile, etc.).         Base       Terrazzo, stone (coordinate with floor material).         Ceiling       Painted plaster or GWB, or decorative ceiling treatment.         Plumbing       Provide per Chapter 3. Provide only heating in vestibule.         Fire Protection and Life       Provide per Chapter 3.         Safety       Power         Provide per Chapter 3.       Provide per Chapter 3.         Lighting       Provide per Chapter 3 with the addition of an average of 5 fc (50 lux) ambient and daylighting with dimmability controls.         Communication       Telephone         Data       CATV         Security       IDS         Provide per Chapter 3 & 4.         ACS       Provide per Chapter 3 & 4.         Acoustics       For use during project execution by the appropriate Service         Special Requirements       Adjacent to Lobby/Main Entrance/Visitor Servi	Description / Usage	Vestibule. Main entrance to the museum.			
Doors       Heavy duty storefront system to accommodate high visitor traffic.         Interior Construction / Built-In Equipment       Provide recessed walk-off mat.         Finishes       Walls       Upgraded wall finish system such as wood, stone, or continuation of exterior finishes.         Floor       Hard surface (terrazzo, stone/porcelain tile, etc.).         Base       Terrazzo, stone (coordinate with floor material).         Ceiling       Painted plaster or GWB, or decorative ceiling treatment.         Plumbing       Provide per Chapter 3. Provide only heating in vestibule.         Fre Protection and Life       Provide per Chapter 3. Provide only heating in vestibule.         Power       Provide per Chapter 3.         Lighting       Provide per Chapter 3 with the addition of an average of 5 fc (50 lux) ambient and daylighting with dimmability controls.         Communication       Telephone         Data       CAT V         Security       IDS       Provide per Chapter 3 & 4.         ACS       Provide per Chapter 3 & 4.         Accs       Provide per Chapter 3 & 4.	Ceiling Height	8 ft. (2.4m) minimum.			
Interior Construction / Built-In Equipment       Provide recessed walk-off mat.         Finishes       Walls       Upgraded wall finish system such as wood, stone, or continuation of exterior finishes.         Floor       Hard surface (terrazzo, stone/porcelain tile, etc.).         Base       Terrazzo, stone (coordinate with floor material).         Ceiling       Painted plaster or GWB, or decorative ceiling treatment.         Plumbing       HVAC         Provide per Chapter 3. Provide only heating in vestibule.         Fire Protection and Life       Provide per Chapter 3.         Provide per Chapter 3.       Provide only heating in vestibule.         Provide per Chapter 3.       Provide per Chapter 3.         Lighting       Provide per Chapter 3 with the addition of an average of 5 fc (50 lux) ambient and daylighting with dimmability controls.         Communication       Telephone         Data       CATV         Security       IDS         IDS       Provide per Chapter 3 & 4.         ACS       Provide per Chapter 3 & 4.         CCTV       Provide per Chapter 3 & 4.         Accs       Adjacent to Lobby/Main Entrance/Visitor Services.	Windows	Storefront s	ystem for daylighting and vision into lobby.		
Built-In Equipment         Finishes       Walls       Upgraded wall finish system such as wood, stone, or continuation of exterior finishes.         Floor       Hard surface (terrazzo, stone/porcelain tile, etc.).         Base       Terrazzo, stone (coordinate with floor material).         Ceiling       Painted plaster or GWB, or decorative ceiling treatment.         Plumbing       Provide per Chapter 3. Provide only heating in vestibule.         Fire Protection and Life       Provide per Chapter 3. Provide only heating in vestibule.         Power       Provide per Chapter 3.         Lighting       Provide per Chapter 3.         Communication       Telephone         Data       CATV         Security       IDS       Provide per Chapter 3 & 4.         ACS       Provide per Chapter 3 & 4.         ACS       Provide per Chapter 3 & 4.         Accoustics       Furnishings and       Equipment         Special Requirements       Adjacent to Lobby/Main Entrance/Visitor Services.         For use during project execution by the appropriate Service         Occupancy       Staff	Doors	Heavy duty :	storefront system to accommodate high visitor traffic.		
Finishes       Walls       Upgraded wall finish system such as wood, stone, or continuation of exterior finishes.         Floor       Hard surface (terrazzo, stone/porcelain tile, etc.).         Base       Terrazzo, stone (coordinate with floor material).         Ceiling       Painted plaster or GWB, or decorative ceiling treatment.         Plumbing       Provide per Chapter 3. Provide only heating in vestibule.         Fire Protection and Life       Provide per Chapter 3.         Safety       Provide per Chapter 3.         Power       Provide per Chapter 3.         Provide per Chapter 3.       Provide per Chapter 3.         Lighting       Provide per Chapter 3.         Data       CaTV         Security       IDS       Provide per Chapter 3 & 4.         ACS       Provide per Chapter 3 & 4.         Accs       Provide per Chapter 3 & 4.         CCTV       Provide per Chapter 3 & 4.         CCTV       Provide per Chapter 3 & 4.         Accs       Provide per Chapter 3 & 4.         Accustics       Provide per Chapter 3 & 4.         Special Requirements       Adjacent to Lobby/Main Entrance/Visitor Servi	Interior Construction /	Provide rece	Provide recessed walk-off mat.		
continuation of exterior finishes.         Floor       Hard surface (terrazzo, stone/porcelain tile, etc.).         Base       Terrazzo, stone (coordinate with floor material).         Ceiling       Painted plaster or GWB, or decorative ceiling treatment.         Plumbing       Provide per Chapter 3. Provide only heating in vestibule.         Fire Protection and Life       Provide per Chapter 3. Provide only heating in vestibule.         Safety       Provide per Chapter 3.         Power       Provide per Chapter 3.         Lighting       Provide per Chapter 3.         Lighting       Provide per Chapter 3.         Communication       Telephone         Data       CATV         Security       IDS         Provide per Chapter 3 & 4.       CCTV         Acoustics       Provide per Chapter 3 & 4.         Furnishings and       CCTV         Equipment       Adjacent to Lobby/Main Entrance/Visitor Services.         Within Facility       For use during project execution by the appropriate Service         Occupancy       Staff	Built-In Equipment				
Floor       Hard surface (terrazzo, stone/porcelain tile, etc.).         Base       Terrazzo, stone (coordinate with floor material).         Ceiling       Painted plaster or GWB, or decorative ceiling treatment.         Plumbing       Provide per Chapter 3. Provide only heating in vestibule.         Fire Protection and Life       Provide per Chapter 3. Provide only heating in vestibule.         Safety       Provide per Chapter 3.         Power       Provide per Chapter 3.         Lighting       Provide per Chapter 3.         Communication       Telephone         Data       CATV         Security       IDS       Provide per Chapter 3 & 4.         ACS       Provide per Chapter 3 & 4.         Accs       Provide per Chapter 3 & 4.	Finishes	Walls	Upgraded wall finish system such as wood, stone, or		
Base       Terrazzo, stone (coordinate with floor material).         Ceiling       Painted plaster or GWB, or decorative ceiling treatment.         Plumbing       Provide per Chapter 3. Provide only heating in vestibule.         Fire Protection and Life       Provide per Chapter 3. Provide only heating in vestibule.         Safety       Provide per Chapter 3.         Power       Provide per Chapter 3.         Lighting       Provide per Chapter 3.         Data       CATV         Security       IDS       Provide per Chapter 3 & 4.         ACS       Provide per Chapter 3 & 4.         Accs       Provide per Chapter 3 & 4.         Adjacent to Lobby/Main			continuation of exterior finishes.		
Ceiling       Painted plaster or GWB, or decorative ceiling treatment.         Plumbing       Provide per Chapter 3. Provide only heating in vestibule.         Fire Protection and Life       Provide per Chapter 3. Provide only heating in vestibule.         Safety       Provide per Chapter 3. 4.         Power       Provide per Chapter 3.         Lighting       Provide per Chapter 3.         Domunication       Telephone         Data       CATV         Security       IDS       Provide per Chapter 3 & 4.         ACS       Provide per Chapter 3 & 4.         ACS       Provide per Chapter 3 & 4.         ACS       Provide per Chapter 3 & 4.         Cattv       Provide per Chapter 3 & 4.         Accs       Provide per Chapter 3 & 4.         Cattv       Provide per Chapter 3 & 4.         Accs       Provide per Chapter 3 & 4.         Adjacencies/Location       Adjacent		Floor	Hard surface (terrazzo, stone/porcelain tile, etc.).		
Itreatment.         Plumbing         HVAC       Provide per Chapter 3. Provide only heating in vestibule.         Fire Protection and Life       Provide per Chapter 3 & 4.         Safety       Power         Provide per Chapter 3.       Itelephone         Lighting       Provide per Chapter 3 with the addition of an average of 5 fc (50 lux) ambient and daylighting with dimmability controls.         Communication       Telephone         Data       Itelephone         CATV       Security         IDS       Provide per Chapter 3 & 4.         ACS       Provide per Chapter 3 & 4.         CCTV       Provide per Chapter 3 & 4.         Accoustics       Furnishings and         Equipment       Special Requirements         Adjacent to Lobby/Main Entrance/Visitor Services.       Adjacent to Lobby/Main Entrance/Visitor Services.         Within Facility       For use during project execution by the appropriate Service		Base	Terrazzo, stone (coordinate with floor material).		
Plumbing       Provide per Chapter 3. Provide only heating in vestibule.         Fire Protection and Life       Provide per Chapter 3 & 4.         Safety       Provide per Chapter 3.         Lighting       Provide per Chapter 3 with the addition of an average of 5 fc (50 lux) ambient and daylighting with dimmability controls.         Communication       Telephone         Data       CATV         Security       IDS       Provide per Chapter 3 & 4.         ACS       Provide per Chapter 3 & 4.         CCTV       Provide per Chapter 3 & 4.         Acoustics       Furnishings and         Equipment       Special Requirements         Adjacent to Lobby/Main Entrance/Visitor Services.       Adjacent to Lobby/Main Entrance/Visitor Services.         Within Facility       For use during project execution by the appropriate Service		Ceiling	Painted plaster or GWB, or decorative ceiling		
HVAC       Provide per Chapter 3. Provide only heating in vestibule.         Fire Protection and Life       Provide per Chapter 3 & 4.         Safety       Provide per Chapter 3.         Power       Provide per Chapter 3 with the addition of an average of 5 fc (50 lux) ambient and daylighting with dimmability controls.         Communication       Telephone         Data       CATV         Security       IDS       Provide per Chapter 3 & 4.         CCTV       Provide per Chapter 3 & 4.         Accs       Provide per Chapter 3 & 4.         CCTV       Provide per Chapter 3 & 4.         Accustics       Furnishings and         Equipment       Special Requirements         Adjacencies/Location within Facility       Adjacent to Lobby/Main Entrance/Visitor Services.         For use during project execution by the appropriate Service         Occupancy       Staff			treatment.		
Fire Protection and Life       Provide per Chapter 3 & 4.         Safety       Provide per Chapter 3.         Lighting       Provide per Chapter 3.         Lighting       Provide per Chapter 3 with the addition of an average of 5 fc (50 lux) ambient and daylighting with dimmability controls.         Communication       Telephone         Data       CATV         Security       IDS       Provide per Chapter 3 & 4.         CCTV       Provide per Chapter 3 & 4.         CCTV       Provide per Chapter 3 & 4.         Acoustics       Furnishings and         Equipment       Special Requirements         Adjacencies/Location within Facility       Adjacent to Lobby/Main Entrance/Visitor Services.         For use during project execution by the appropriate Service         Occupancy       Staff	Plumbing				
Safety       Provide per Chapter 3.         Lighting       Provide per Chapter 3 with the addition of an average of 5 fc (50 lux) ambient and daylighting with dimmability controls.         Communication       Telephone         Data       Data         CATV       Security         IDS       Provide per Chapter 3 & 4.         CCTV       Provide per Chapter 3 & 4.         CCTV       Provide per Chapter 3 & 4.         CCTV       Provide per Chapter 3 & 4.         Acoustics       Furnishings and         Equipment       Jacent to Lobby/Main Entrance/Visitor Services.         Within Facility       For use during project execution by the appropriate Service         Occupancy       Staff	HVAC	Provide per	Chapter 3. Provide only heating in vestibule.		
Power       Provide per Chapter 3.         Lighting       Provide per Chapter 3 with the addition of an average of 5 fc (50 lux) ambient and daylighting with dimmability controls.         Communication       Telephone         Data       Data         CAT V       Security         IDS       Provide per Chapter 3 & 4.         ACS       Provide per Chapter 3 & 4.         CCTV       Provide per Chapter 3 & 4.         Acoustics       Furnishings and Equipment         Special Requirements       Adjacent to Lobby/Main Entrance/Visitor Services.         Adjacent is during project execution by the appropriate Service         Occupancy       Staff	Fire Protection and Life	Provide per	Chapter 3 & 4.		
Lighting       Provide per Chapter 3 with the addition of an average of 5 fc (50 lux) ambient and daylighting with dimmability controls.         Communication       Telephone         Data       Data         CATV       Security         IDS       Provide per Chapter 3 & 4.         ACS       Provide per Chapter 3 & 4.         CCTV       Provide per Chapter 3 & 4.         Acoustics       CCTV         Furnishings and       Equipment         Special Requirements       Adjacent to Lobby/Main Entrance/Visitor Services.         within Facility       For use during project execution by the appropriate Service         Occupancy       Staff	Safety				
ambient and daylighting with dimmability controls.         Communication       Telephone         Data       CATV         Security       IDS       Provide per Chapter 3 & 4.         ACS       Provide per Chapter 3 & 4.         CCTV       Provide per Chapter 3 & 4.         Acoustics       CCTV         Furnishings and       Equipment         Special Requirements       Adjacent to Lobby/Main Entrance/Visitor Services.         within Facility       For use during project execution by the appropriate Service         Occupancy       Staff	Power	Provide per Chapter 3.			
Communication       Telephone         Data       Data         CATV       CATV         Security       IDS       Provide per Chapter 3 & 4.         ACS       Provide per Chapter 3 & 4.         CCTV       Provide per Chapter 3 & 4.         Acoustics       CCTV         Furnishings and       Equipment         Special Requirements       Adjacent to Lobby/Main Entrance/Visitor Services.         within Facility       For use during project execution by the appropriate Service         Occupancy       Staff	Lighting	Provide per Chapter 3 with the addition of an average of 5 fc (50 lux)			
Data       CATV         Security       IDS       Provide per Chapter 3 & 4.         ACS       Provide per Chapter 3 & 4.         CCTV       Provide per Chapter 3 & 4.         Acoustics       Furnishings and         Equipment       Adjacencies/Location         Adjacent to Lobby/Main Entrance/Visitor Services.         For use during project execution by the appropriate Service         Occupancy       Staff		ambient and	daylighting with dimmability controls.		
CATV         Security       IDS       Provide per Chapter 3 & 4.         ACS       Provide per Chapter 3 & 4.         CCTV       Provide per Chapter 3 & 4.         Acoustics       Furnishings and         Equipment       Adjacencies/Location within Facility         For use during project execution by the appropriate Service         Occupancy       Staff	Communication	Telephone			
Security       IDS       Provide per Chapter 3 & 4.         ACS       Provide per Chapter 3 & 4.         CCTV       Provide per Chapter 3 & 4.         Acoustics       Provide per Chapter 3 & 4.         Furnishings and Equipment       Adjacencies/Location within Facility       Adjacent to Lobby/Main Entrance/Visitor Services.         For use during project execution by the appropriate Service       Occupancy       Staff		Data			
ACS       Provide per Chapter 3 & 4.         CCTV       Provide per Chapter 3 & 4.         Acoustics       Provide per Chapter 3 & 4.         Furnishings and       Provide per Chapter 3 & 4.         Equipment       Adjacencies/Location         Adjacencies/Location       Adjacent to Lobby/Main Entrance/Visitor Services.         Within Facility       For use during project execution by the appropriate Service         Occupancy       Staff		CATV			
CCTV     Provide per Chapter 3 & 4.       Acoustics       Furnishings and       Equipment       Special Requirements       Adjacencies/Location       within Facility       For use during project execution by the appropriate Service       Occupancy     Staff	Security	IDS	Provide per Chapter 3 & 4.		
Acoustics         Furnishings and         Equipment         Special Requirements         Adjacencies/Location         within Facility         For use during project execution by the appropriate Service         Occupancy       Staff		ACS	Provide per Chapter 3 & 4.		
Furnishings and         Equipment         Special Requirements         Adjacencies/Location         within Facility         For use during project execution by the appropriate Service         Occupancy       Staff		ССТУ	Provide per Chapter 3 & 4.		
Equipment         Special Requirements         Adjacencies/Location within Facility         For use during project execution by the appropriate Service         Occupancy       Staff	Acoustics				
Special Requirements         Adjacencies/Location       Adjacent to Lobby/Main Entrance/Visitor Services.         within Facility       For use during project execution by the appropriate Service         Occupancy       Staff	Furnishings and				
Adjacencies/Location       Adjacent to Lobby/Main Entrance/Visitor Services.         within Facility       For use during project execution by the appropriate Service         Occupancy       Staff	Equipment				
within Facility     For use during project execution by the appropriate Service       Occupancy     Staff	Special Requirements				
within Facility     For use during project execution by the appropriate Service       Occupancy     Staff	Adjacencies/Location	Adjacent to Lobby/Main Entrance/Visitor Services.			
Occupancy Staff	within Facility				
		For use during project execution by the appropriate Service			
Other	Occupancy	Staff			
Other					
		Other			
Min. net ft <sup>2</sup> (m <sup>2</sup> )	Min. net ft <sup>2</sup> (m <sup>2</sup> )				

Description / Usage	Labby/Main Entropped/initer Services, Dravide dedicated group/tour			
Description / Usage	Lobby/Main Entrance/Visitor Services. Provide dedicated group/tour entrance as required.			
	· · · · · · · · · · · · · · · · · · ·			
Ceiling Height	Varies.			
Windows				
Doors				
Interior Construction /	•	ounter, building directory, bulletin boards, donor		
Built-In Equipment	recognition of	lisplay, monitor to display on-going visitor information.		
Finishes	Walls	Upgraded wall finish system such as wood, stone, or continuation of exterior finishes.		
	Floor	Hard surface (terrazzo, stone/porcelain tile, etc.).		
	Base	Terrazzo, stone (coordinate with floor material)		
	Ceiling	ACT, exposed structure, acoustic clouds or other		
		specialized ceiling treatments.		
Plumbing	Provide per of public toilets	Chapter 3. Provide electric water cooler in proximity of		
HVAC	Provide per Chapter 3. Critical area. Design lobby area to 72 deg F (22.2 deg C) dry bulb and 50% RH for indoor design cooling conditions, and 68 deg F (20 deg C) dry bulb and 40% RH for indoor design heating conditions. Temperature and relative humidity operating ranges must be 70 deg F (21.1 deg C) to 74 deg F (23.3 deg C) and 45% RH to 53% RH for indoor cooling conditions, and 66 deg F (18.9 deg C) to 70 deg F (21.1 deg C) and 37% RH to 45% RH for indoor heating conditions.			
Fire Protection and Life	Provide per Chapter 3 & 4. FA/MNS flush-mounted remote panel			
Safety	with microphone located at the reception counter.			
Power	Provide per Chapter 3. Coordinate with power requirements for additional special systems.			
Lighting	Provide per Chapter 3 with the additions of 5 fc (50 lux) ambient, day			
	lighting penetrations, and dimmability w/photosensors.			
Communication	Telephone         Provide at reception counter.			
	Data	<ul> <li>Provide at reception counter. Coordinate requirements for ticket sales system.</li> </ul>		
	CATV	V I		
Security	IDS	Provide per Chapter 3 & 4.		
-	ACS	Provide per Chapter 3 & 4. Locate ACS workstation at		
		reception counter unless directed otherwise.		
	CCTV Provide per Chapter 3 & 4.			

Acoustics			
Furnishings and	Benches, Au	tomated External Defibrillator (AED)	
Equipment			
Special Requirements	Consider areas for visitor queuing, wheelchair storage, and visitor screening (x-ray). Include space for visitor coat and personal effects storage.		
Adjacencies/Location	Vestibule, Museum Store, Public Restrooms, Security, Special		
within Facility	Events Area, Theater		
	For use during project execution by the appropriate Service		
Occupancy	Staff		
	Other		
Min. net ft <sup>2</sup> (m <sup>2</sup> )			

Table D-3 Museum -	- Museum Store
--------------------	----------------

Description / Llogge	Mus sum St	Consists of rotal area and inventory atorage area	
Description / Usage	Museum Store. Consists of retail area and inventory storage area for museum merchandise. Include shipping/wrapping area and		
	Point of Sale (POS) register area.		
Colling Hoight	10 ft. (3.0 m) minimum.		
Ceiling Height	``	,	
Windows	Provide, if possible, for views and daylighting.		
Doors		d storefront system for visibility.	
Interior Construction /		er to accommodate POS register. Modular display and	
Built-In Equipment	storage syst		
Finishes	Walls	Paint - egghell/satin finish.	
	Floor	Carpet tile or resilient flooring material (linoleum, luxury	
		vinyl tile/plank).	
	Base	Resilient.	
	Ceiling	ACT, exposed structure, acoustic clouds or other	
		specialized ceiling treatments.	
Plumbing			
HVAC	Provide per	•	
Fire Protection and Life	Provide per Chapter 3 & 4.		
Safety			
Power	Provide per Chapter 3 with the addition of power panels.		
Lighting	Provide per Chapter 3 with the additions of 40 fc (400 lux) ambient,		
		penetration, dimmability w/ photosensors, and	
	coordination	with store display lighting as appropriate.	
Communication	Telephone	Telephone Provide per Chapter 3.	
	Data	Provide per Chapter 3 and with the addition of	
	infrastructure for non-NMCI system and credit card		
		processing.	
	CATV	CATV Provide per Chapter 3.	
Security	IDS		
	ACS		
	ссти		
Acoustics		· · ·	
Furnishings and	Stool at sales counter.		
Equipment			
Special Requirements	May require coordination with NGO. Refer to Museum Store		
	Association (MSA) standards for additional information. Provide		
	storefront wall at front of store for display visibility. Provide		
	storefront door, gate or coiling grille to secure space after-hours, if		
	open to lobby.		
Adjacencies/Location	Lobby/Main Entrance.		
within Facility			

	For use during project execution by the appropriate Service		
Occupancy	Staff		
	Other		
Min. net ft <sup>2</sup> (m <sup>2</sup> )			

Table D-4	Museum –	Museum	Store	Manager	Office
-----------	----------	--------	-------	---------	--------

Description / Usage	Museum Stor	re Manager Office. Office can be located within or near		
j	Museum Store.			
Ceiling Height	8 ft. (2.4m) minimum			
Windows	Provide, if po	ssible, for views and daylighting.		
Doors				
Interior Construction /				
Built-In Equipment				
Finishes	Walls	Paint - eggshell/satin finish.		
	Floor	Carpet tile.		
	Base	Resilient.		
	Ceiling	ACT.		
Plumbing				
HVAC	Provide per C	Chapter 3.		
Fire Protection and Life	Provide per C	Provide per Chapter 3 & 4.		
Safety				
Power	Provide per Chapter 3.			
Lighting	Provide per Chapter 3.			
Communication	TelephoneProvide per Chapter 3.			
	Data	Provide per Chapter 3 with the addition of infrastructure for		
		possible Non-NMCI data system connection.		
	CATV			
Security	IDS			
	ACS			
	ССТУ			
Acoustics		·		
Furnishings and	Freestanding	desking system, task lighting, ergonomic desk chair, side		
Equipment	chairs, filing/storage, safe.			
Special Requirements	May require coordination with NGO.			
Adjacencies/Location	Museum Store. Main lobby.			
within Facility				
	For use during project execution by the appropriate Service agency			
Occupancy	Staff			
	Other			
Min. net ft <sup>2</sup> (m <sup>2</sup> )				

Description / Usage	Socurity Offi	ce. Optional office for security personnel (in larger		
Description / Usage	museum facilities only).			
Cailing Haight				
Ceiling Height	8 ft. (2.4 m) minimum.			
Windows				
Doors				
Interior Construction /	Built-in cons	ole for monitoring equipment.		
Built-In Equipment				
Finishes	Walls	Paint - eggshell/satin finish.		
	Floor	Carpet tile.		
	Base	Resilient.		
	Ceiling	ACT		
Plumbing				
HVAC	Provide per (	•		
Fire Protection and Life	Provide per Chapter 3 & 4.			
Safety	FA/MNS Rer	FA/MNS Remote Panel with microphone.		
Power	Provide per Chapter 3. Coordinate requirements for radio			
	charging system.			
Lighting	Provide per Chapter 3 and dimmable lighting.			
Communication	Telephone         Provide per Chapter 3.			
	Data	Provide per Chapter 3.		
	CATV	Provide per Chapter 3.		
Security	IDS	Provide IDS Workstation		
	ACS	Provide card reader at entrance and ACS Workstation		
	ССТУ	Provide CCTV Workstation		
Acoustics				
Furnishings and	Desk, ergon	omic chair, storage (file cabinet or shelving), task		
Equipment	lighting, guest side chair(s), lockable gun storage, as required.			
Special Requirements				
Adjacencies/Location	Lobby/Main Entrance, Special Events Area			
within Facility				
	For use during project execution by the appropriate Service			
Occupancy	Staff			
	Other			
Min. net ft <sup>2</sup> (m <sup>2</sup> )				

# Table D-5 Museum – Security Office

Decorintion / lloggo	Dublic Destroome/Family Destroom/Mathema' Deam Man's		
Description / Usage	Public Restrooms/Family Restroom/Mothers' Room. Men's,		
Cailing Uaight	Women's and Family toilet rooms.		
Ceiling Height	8 π. (2.4m) r	8 ft. (2.4m) minimum.	
Windows			
Doors			
Interior Construction /		Sink vanities, toilet partitions, mirrors, toilet accessories, diaper	
Built-In Equipment	changing stations.		
Finishes	Walls	Ceramic or porcelain tile (full-height). Provide water- resistant GWB at wet walls.	
	Floor	Porcelain tile.	
	Base	Ceramic or porcelain tile.	
	Ceiling	ACT and/or painted GWB (satin finish).	
Plumbing	Provide per Chapter 3. Provide wall-mounted urinals, floor-mount		
-		avatories. Provide a floor drain.	
HVAC	Provide per (	Provide per Chapter 3.	
Fire Protection and Life	Provide per Chapter 3 & 4.		
Safety			
Power	Provide per Chapter 3.		
Lighting	Provide per (	Provide per Chapter 3 with the addition of emergency lighting with	
	battery backup.		
Communication	Telephone		
	Data		
	CATV		
Security	IDS		
	ACS		
	ССТУ		
Acoustics			
Furnishings and	Provide comfortable lounge chair in Mother's Room.		
Equipment			
Special Requirements	Locate one r	Locate one restroom at each floor level. Coordinate with Facility	
	Manager whe	en determining soap and paper product dispensing	
	preferences.	Consider child-sized toilet, sink and dispensers and	
	proper mour	proper mounting heights at Family Restrooms.	
Adjacencies/Location	Lobby, Exhib	Lobby, Exhibit spaces, Education spaces.	
within Facility		,,, _,, _	
	For use dur	ing project execution by the appropriate Service	
Occupancy	Staff		
	Other		
Min. net ft <sup>2</sup> (m <sup>2</sup> )			

# Table D-6 Museum – Public Restrooms

Table D-7 Mus	eum – Theater
---------------	---------------

Description / Usage	Theater. Accommodates large presentations, ceremonies and media viewing.		
Ceiling Height	12 ft. (3.7m) minimum.		
Windows	Not required		
Doors			
Interior Construction /	Fixed seating, audiovisual systems (presentation, sound, lighting,		
Built-In Equipment	etc.), recessed projection screen, projector mount(s), stage curtain.		
Finishes	Walls	Acoustic wall panels, paint (eggshell or satin finish) or	
		other specialized wall treatments.	
	Floor	Carpet tile, resilient flooring, stained/sealed concrete.	
	Base	Wood or resilient.	
	Ceiling	ACT, exposed structure, acoustic clouds or other	
		specialized ceiling treatments.	
Plumbing			
HVAC	Provide per Chapter 3. Use demand controlled ventilation or		
	heat/enthalpy recovery when cost effective.		
Fire Protection and Life	Provide per Chapter 3 & 4.		
Safety			
Power	Provide per Chapters 3 and 4 with the addition of flush floor mounted outlets, coordinated with requirements of the planned		
	events.		
Lighting	Provide per Chapters 3 and 4 with the additions of 30 fc (300 lux) ambient with dimmability, and the specialty lighting systems to accomodate the planned events.		
Communication	Telephone Provide per Chapter 3.		
	Data	Provide per Chapters 3 and 4 with the addition of the	
		infrastructure for video teleconferencing system for	
		presentations and training purposes, non-NMCI data	
		system connection, and flush floor mounted outlets,	
		coordinated with requirements of planned events.	
	CATV	Provide per Chapter 3.	
Security	IDS		
	ACS		
	ССТУ		
Acoustics	NC 55 or greater.		
Furnishings and	Lecturn/podium		
Equipment			
Special Requirements	May require coordination with NGO. Consider use of tiered floor and stage or platform. Provide audio-visual systems to support museum		
	mission. Pr	ovide accommodation for remote VTC and podcasts.	
Adjacencies/Location	Lobby, Special Events Area		
within Facility			
	-		

	For use during project execution by the appropriate Service	
Occupancy	Staff	
	Other	
Min. net ft <sup>2</sup> (m <sup>2</sup> )		

Description / Heave			
Description / Usage	Docent Education/Training Room. Work/lounge space for docents/volunteers.		
Ceiling Height	8 ft. (2.4m) minimum.		
Windows	Provide, if po	ossible, for views and daylighting.	
Doors			
Interior Construction /		work and lockable cabinets, if sink required. Personnel	
Built-In Equipment	lockers.		
Finishes	Walls	Paint - eggshell/satin finish.	
	Floor	Carpet (resilient flooring near sink area, if provided).	
	Base	Resilient.	
	Ceiling	ACT.	
Plumbing	Provide per (	Chapter 3. Provide a stainless steel sink with hot and cold	
		and a cleanout. Provide a water connection for icemaker	
	at refrigerato	r.	
HVAC	Provide per (	Chapter 3.	
Fire Protection and Life	Provide per (	Chapter 3 & 4.	
Safety			
Power	Provide per (	Provide per Chapter 3.	
Lighting	Provide per (	Chapter 3 with the addition of 15 fc (150 lux) ambient and 30	
	fc (300 lux) t	ask, dimmability or mutilevel switching, and occupancy	
	sensors.		
Communication	Telephone	Provide per Chapter 3.	
	Data	Provide per Chapter 3.	
	CATV	Consider provision of infrastructure for Video	
		teleconferencing hookup for training purposes.	
Security	IDS		
	ACS		
	ССТУ		
Acoustics			
Furnishings and	Work table, o	chairs, small touch-down workstations, open library	
Equipment	shelving, sto	rage cabinets for materials, refrigerator, lounge chairs,	
	occasional ta	ables.	
Special Requirements			
Adjacencies/Location	Main lobby, I	Exhibit area, Education Director	
within Facility			
	For use dur	ing project execution by the appropriate Service agency	
Occupancy	Staff		
	Other		
Min. net ft <sup>2</sup> (m <sup>2</sup> )			

## Table D-8 Museum – Docent Education/Training Room

Description / Usage	Museum Dire	ector Office. Private office for museum director.
Ceiling Height	8 ft. (2.4m) minimum	
Windows	Provide, if po	ossible, for views and daylighting.
Doors		
Interior Construction /		
Built-In Equipment		
Finishes	Walls	Paint - eggshell or satin.
	Floor	Carpet tile.
	Base	Resilient.
	Ceiling	ACT.
Plumbing		
HVAC	Provide per (	Chapter 3.
Fire Protection and Life	Provide per (	Chapter 3 & 4.
Safety		
Power	Provide per (	Chapter 3.
Lighting	Provide per Chapter 3.	
Communication	Telephone Provide per Chapter 3.	
	Data	Provide per Chapter 3.
	CATV	
Security	IDS	
	ACS	
	ссти	
Acoustics		
Furnishings and	Freestanding	g desking system, task lighting, ergonomic desk chair,
Equipment	side chairs, filing/storage.	
Special Requirements		
Adjacencies/Location		
within Facility		
	For use during project execution by the appropriate Service	
Occupancy	Staff	
	Other	
Min. net ft <sup>2</sup> (m <sup>2</sup> )		

Description / Usage	Curatorial/Hi	storian Office
Ceiling Height	8 ft. (2.4m) minimum	
Windows	Provide, if po	ossible, for views and daylighting.
Doors		
Interior Construction /		
Built-In Equipment		
Finishes	Walls	Paint - eggshell or satin.
	Floor	Carpet tile.
	Base	Resilient.
	Ceiling	ACT.
Plumbing		
HVAC		Chapter 3. Verify if snorkel type localized exhaust
	systems wit	h articulating arms that can be adjusted and manually
	set to desire	d positions of users are required.
Fire Protection and Life	Provide per Chapter 3 & 4.	
Safety		
Power	Provide per Chapter 3.	
Lighting	Provide per Chapter 3.	
Communication	Telephone Provide per Chapter 3.	
	Data	Provide per Chapter 3.
	CATV	
Security	IDS	
	ACS	
	ссти	
Acoustics		1
Furnishings and	Freestanding	g desking system, task lighting, ergonomic desk chair,
Equipment		filing/storage.
Special Requirements	· · · ·	
Adjacencies/Location	Collections /	Area
within Facility		
	For use dur	ing project execution by the appropriate Service
Occupancy	Staff	
	Other	
Min. net ft <sup>2</sup> (m <sup>2</sup> )		

#### Table D-10 Museum - Curatorial/Historian Office

Description / Usage	Computer/IT Office.		
Ceiling Height	8 ft. (2.4m) minimum		
Windows	Provide, if po	ossible, for views and daylighting.	
Doors			
Interior Construction /			
Built-In Equipment			
Finishes	Walls	Paint - eggshell or satin.	
	Floor	Carpet tile.	
	Base	Resilient.	
	Ceiling	ACT.	
Plumbing			
HVAC	Provide per (	Chapter 3 & 4.	
Fire Protection and Life	Provide per (	Chapter 3.	
Safety			
Power	Provide per Chapter 3.		
Lighting	Provide per Chapter 3.		
Communication	Telephone         Provide per Chapter 3.		
	Data	Provide per Chapter 3.	
	CATV		
Security	IDS		
	ACS		
	ССТУ		
Acoustics			
Furnishings and	Freestanding	g desking system, task lighting, ergonomic desk chair,	
Equipment	side chairs, filing/storage.		
Special Requirements			
Adjacencies/Location	Administrative Area.		
within Facility			
	For use during project execution by the appropriate Service		
Occupancy	Staff		
	Other		
Min. net ft <sup>2</sup> (m <sup>2</sup> )			

# Table D-11 Museum - Computer/IT Office

Decemination / Heene		
Description / Usage	AV Supervise	or Office
Ceiling Height	8 ft. (2.4m) minimum	
Windows	Provide, if po	ossible, for views and daylighting.
Doors		
Interior Construction /		
Built-In Equipment		
Finishes	Walls	Paint - eggshell or satin.
	Floor	Carpet tile.
	Base	Resilient.
	Ceiling	ACT.
Plumbing		
HVAC	Provide per (	Chapter 3 & 4.
Fire Protection and Life	Provide per (	Chapter 3.
Safety		
Power	Provide per Chapter 3.	
Lighting	Provide per (	Chapter 3.
Communication	Telephone Provide per Chapter 3.	
	Data	Provide per Chapter 3.
	CATV	
Security	IDS	
	ACS	
	ССТУ	
Acoustics		
Furnishings and	Freestanding desking system, task lighting, ergonomic desk chair,	
Equipment		filing/storage.
Special Requirements		
Adjacencies/Location within Facility	Theater.	
	For use during project execution by the appropriate Service	
Occupancy	Staff	
	Other	
Min. net ft <sup>2</sup> (m <sup>2</sup> )		

# Table D-12 Museum – AV Supervisor Office

Table D-13	Museum – Administrative Support Spaces	
------------	--	--

Description / Usage	Administrativ	ve Support Spaces. Includes any administrative support	
Description / Usage	spaces required to include copy, print, central files.		
	spaces required to include copy, print, central mes.		
Ceiling Height	8 ft. (2.4m) r	ninimum	
Windows	Provide, if po	ossible, for exterior views and daylighting.	
Doors		· · ·	
Interior Construction /			
Built-In Equipment			
Finishes	Walls	Paint - eggshell or satin finish.	
	Floor	Carpet tile.	
	Base	Resilient.	
	Ceiling	ACT.	
Plumbing			
HVAC	Provide per	Chapter 3 & 4.	
Fire Protection and Life	Provide per Chapter 3.		
Safety			
Power	Provide per Chapter 3.		
Lighting	Provide per Chapter 3.		
Communication	Telephone Provide per Chapter 3.		
	Data	Provide per Chapter 3.	
	CATV		
Security	IDS		
	ACS		
	ссти		
Acoustics			
Furnishings and	Freestanding	g systems furniture (open office), worktables, storage	
Equipment	cabinets, file cabinets.		
Special Requirements			
Adjacencies/Location	Administrativ	/e offices.	
within Facility			
	For use during project execution by the appropriate Service		
Occupancy	Staff		
	Other		
Min. net ft <sup>2</sup> (m <sup>2</sup> )			

Table D-14 Museum – Conference Roo	Sm
------------------------------------	----

Consider area for	Conforance	Poom Poom to support staff mostings, prosontations
	Conference Room. Room to support staff meetings, presentations and training.	
wheelchair storage.	9 ft. (2.7m) minimum.	
Ceiling Height Windows	, ,	
	Provide, if po	ossible, for exterior views and daylighting.
Doors		
Interior Construction /	Recessed p	rojection screen, projector mount. Visual display system
Built-In Equipment	- whiteboard	s, tackboards, etc.
Finishes	Walls	Paint - eggshell or satin finish. Optional finish
		treatments (wood wainscott, acoustical wall panels,
		etc.).
	Floor	Carpet tile.
	Base	Resilient or wood.
	Ceiling	ACT. Could introduce GWB soffits for interest.
Plumbing		
HVAC	Provide per Chapter 3.	
Fire Protection and Life	Provide per Chapter 3 & 4.	
Safety		
Power	Provide per Chapter 3.	
Lighting	Provide per Chapter 3.	
Communication	<b>Telephone</b> Provide per Chapter 3.	
	Data	Provide per Chapter 3 with the addition of the
		infrastructure for video teleconferencing system for
		presentations and training purposes.
	CATV	Provide per Chapter 3.
Security	IDS	· · ·
	ACS	
	ССТУ	
Acoustics		
Furnishings and	Conference	table, chairs (around table and stacking for additional
Equipment		ctern, storage credenza, mobile flipchart easel.
Special Requirements		leoTeleconferencing (VTC).
Adjacencies/Location	Administrativ	<i>r</i> e area, Museum Director Office.
within Facility		
	For use dur	ing project execution by the appropriate Service
Occupancy	Staff	
	Other	
Min. net ft <sup>2</sup> (m <sup>2</sup> )		

Description / Usage	Staff Break	Room	
Ceiling Height	8 ft. (2.4m) minimum.		
Windows	Provide, if po	ossible, for views and daylighting.	
Doors			
Interior Construction /	Casework w	ith base/wall cabinets; television wall-mount bracket.	
Built-In Equipment Finishes	Walls	Paint - eggshell/satin finish.	
rinishes	Floor		
	Base	Resilient (linoleum, luxury vinyl tile or plank). Resilient.	
	Ceiling	ACT.	
Plumbing		Chapter 3. Provide a stainless steel sink with hot and	
		upply and a cleanout. Provide a water connection for	
	icemaker at	0	
HVAC	Provide per	•	
Fire Protection and Life	Provide per Chapter 3 & 4.		
Safety			
Power		Provide per Chapter 3.	
Lighting	Provide per Chapter 3.		
Communication	Telephone Provide per Chapter 3.		
	Data	Provide per Chapter 3.	
	CATV	Provide per Chapter 3.	
Security	IDS		
	ACS		
	ссти		
Acoustics		ļ	
Furnishings and	Tables and o	chairs, countertop microwave, refrigerator, coffee	
Equipment		evision, recycling containers.	
Special Requirements	Provide area for recycling containers and vending machines.		
Adjacencies/Location	Administrativ		
within Facility			
· · · · · · · · · · · · · · · · · · ·	For use during project execution by the appropriate Service		
Occupancy	Staff		
	Other		
Min. net ft <sup>2</sup> (m <sup>2</sup> )			

#### Table D-15 Museum – Staff Break Room

Description / Usage	Intern Staff C	Cluster. Space to support NHHC intern programs.	
Cailing Haight			
Ceiling Height Windows	· · · ·	8 ft. (2.4m) minimum	
	Provide, if po	ossible, for views and daylighting.	
Doors			
Interior Construction /			
Built-In Equipment			
Finishes	Walls	Paint - eggshell/satin finish.	
	Floor	Carpet tile.	
	Base	Resilient.	
	Ceiling	ACT.	
Plumbing			
HVAC	Provide per	Chapter 3.	
Fire Protection and Life	Provide per	Chapter 3 & 4.	
Safety			
Power	Provide per	Chapter 3.	
Lighting	Provide per	Chapter 3.	
Communication	<b>Telephone</b> Provide per Chapter 3.		
	Data	Provide per Chapter 3 with the addition of infrastructure	
		for possible Non-NMCI data system connection.	
	CATV	· · · · · ·	
Security	IDS		
<u>y</u>	ACS		
	ссти		
Acoustics			
Furnishings and	Freestanding	g desking system or systems furniture (open office),	
Equipment		task lighting, ergonomic desk chair, side chairs, filing/storage.	
Special Requirements			
Adjacencies/Location			
within Facility			
,	For use dur	ing project execution by the appropriate Service	
Occupancy	Staff		
	Other		
Min. net ft <sup>2</sup> (m <sup>2</sup> )			

#### Table D-16 Museum – Intern Staff Cluster

Ceiling Height		oms. Toilet facilities for building staff.
	8 ft (2.4m) n	
	5 n. (2.4m) n	ninimum
Windows		
Doors		
Interior Construction /	Sink vanities	, toilet partitions (if required), lockers, mirrors, toilet
Built-In Equipment	accessories	
Finishes	Walls	Ceramic or porcelain tile (full-height). Provide water- resistant GWB at wet walls.
	Floor	Porcelain tile.
	Base	Ceramic or porcelain tile.
		ACT and/or painted GWB (satin finish).
	-	Chapter 3. Provide wall-mounted urinals, floor-mounted
-	-	avatories. Provide a floor drain.
	Provide per (	
		Chapter 3 & 4.
Safety		
	Provide per Chapter 3.	
	Provide per (	
	Telephone	
1	Data	
	CATV	
Security I	IDS	
-	ACS	
	ссти	
Acoustics		
Furnishings and		
Equipment		
	Coordinate w	/ith Facility Manager when determining soap and paper
		ensing preferences.
	Administrative areas (non-public areas)	
within Facility		
	For use dur	ing project execution by the appropriate Service
Occupancy S	Staff	
	Other	

#### Table D-17 Museum – Staff Restrooms

Description / Usage	Special Events Area. Large open space to accommodate ceremonies, training, and other special events. This space may be a part of the main lobby.		
Ceiling Height	Varies.		
Windows	Provide, if po	ossible, for views and daylighting.	
Doors			
Interior Construction /	Benches, Sp	ecial mission graphics	
Built-In Equipment			
Finishes	Walls	Upgraded wall finish system such as wood panels, stone, or continuation of exterior finishes.	
	Floor	Hard surface (terrazzo, stone/porcelain tile, etc.). Coordinate with Main Entrance finishes.	
	Base	Terrazzo, stone (coordinate with floor material).	
	Ceiling	ACT, exposed structure, acoustic clouds or other specialized ceiling treatments.	
Plumbing			
	Provide per Chapter 3. If part of the main lobby, this is a critical area which must be designed to 72 deg F (22.2 deg C) dry bulb and 50% RH for indoor design cooling conditions, and 68 deg F (20 deg C) dry bulb and 40% RH for indoor design heating conditions. Temperature and relative humidity operating ranges must be 70 deg F (21.1 deg C) to 74 deg F (23.3 deg C) and 45% RH to 53% RH for indoor cooling conditions, and 66 deg F (18.9 deg C) to 70 deg F (21.1 deg C) and 37% RH to 45% RH for indoor heating conditions.		
Fire Protection and Life Safety	Provide per Chapter 3 & 4.		
Power	Provide per	Chapter 3.	
Lighting	Provide per Chapter 3 with the addition of 10 FC (100 lux) ambient, daylighting, and dimmability controls to accommodate specific activities.		
Communication	Telephone	Provide per Chapter 3 with the addition of flush floor mounted outlets, coordinated with requirements of special events .	
	Data	Provide per Chapter 3 with the addition of flush floor mounted outlets, infrastructure for Non-NMCI service, and additional systems (e.g., sound, wireless) coordinated with requirements of special events.	
	CATV	Provide per Chapter 3.	
Security	IDS	Provide per Chapter 3 & 4	
	ACS	Provide per Chapter 3 & 4	
	ССТУ	Provide per Chapter 3 & 4	

Acoustics		
Furnishings and	Tables, chairs	, and podium to provide flexible layout options.
Equipment		
Special Requirements	May require co	pordination with NGO.
Adjacencies/Location	Lobby, Food S	Service area
within Facility		
	For use durir	ng project execution by the appropriate Service
Occupancy	For use durin Staff	ng project execution by the appropriate Service
Occupancy		ng project execution by the appropriate Service
Occupancy		ng project execution by the appropriate Service

Description / Usage	Special Ever	nts Storage. Include room for storage of chairs, flags,	
Description / Usage	tables, podiums, etc.		
Ceiling Height	10 ft. (3.0m) clear minimum.		
Windows			
Doors		air 3 ft 6 inch (1.0m) wide x 8 ft. (2.4m) high.	
Interior Construction /	Oversize - P		
Built-In Equipment	Walls	Deint ennehell/estin finish	
Finishes		Paint - eggshell/satin finish.	
	Floor	Sealed concrete or continuation of adjacent floor finish.	
	Base	Resilient.	
	Ceiling	Exposed structure - painted.	
Plumbing			
HVAC	Provide per (	•	
Fire Protection and Life	Provide per (	Chapter 3 & 4.	
Safety			
Power	Provide per (	Chapter 3.	
Lighting	Provide per (	Chapter 3.	
Communication	Telephone		
	Data		
	CATV		
Security	IDS		
	ACS		
	ССТУ		
Acoustics			
Furnishings and	Table and obsir cortal if required		
Equipment	Table and chair carts, if required.		
Special Requirements			
Adjacencies/Location	Special Ever		
2	Special Events Area, Kitchen/Catering space.		
within Facility			
	For use during project execution by the appropriate Service		
Occupancy	Staff		
	Other		
Min. net ft <sup>2</sup> (m <sup>2</sup> )			

## Table D-19 Museum – Special Events Storage

Table D-20	Museum –	Exhibit Area
------------	----------	--------------

Description / Usage	Exhibit Area(	s). Includes permanent collection gallery, temporary exhibit	
Description / Usage	gallery and art gallery spaces.		
Ceiling Height	Varies. 12 ft. (3.7m) minimum. Consider mix of high bay and low bay		
	ceiling heights depending upon exhibit requirements.		
Windowe			
Windows	Provide only if exterior views are necessary for exhibit enhancement.		
Deere	Drovido ovor	aize dears and anonings as required for exhibit installation	
Doors	and maintena	size doors and openings as required for exhibit installation	
	and maintena	ance.	
Interior Construction /			
Built-In Equipment			
Finishes	Walls	Painted gypsum wallboard, finish level 4, on 1/2 inch (1.3	
		cm) FRT plywood. Use 3/4 inch (1.9 cm) FRT plywood on	
		12 foot (3.7m) high walls.	
	Floor	Floor finish materials will vary depending on exhibit layout	
		and design.	
	Base	Varies to coordinate with floor finish.	
	Ceiling	ACT, exposed structure, acoustic clouds or other	
		specialized ceiling treatments.	
Plumbing	Provide per (	Chapter 3 and 4.	
HVAC	Provide per Chapter 3 and 4. Critical area. Design to 72 deg F (22.2		
	deg C) dry bi	ulb and 50% RH for indoor design cooling conditions, and	
	68 deg F (20 deg C) dry bulb and 40% RH for indoor design heati		
	conditions. Temperature and relative humidity operating ranges mu		
	70 deg F (21.1 deg C) to 74 deg F (23.3 deg C) and 45% RH to 53% RH for indoor cooling conditions, and 66 deg F (18.9 deg C) to 70 deg F (21.1 deg C) and 37% RH to 45% RH for indoor heating conditions.		
Fire Protection and Life	Provide per Chapter 3 & 4. Provide Very Early Warning Smoke		
Safety	Detection.		
Power		Chapters 3 and 4 with specialty power connections and	
Lighting	grids, as appropriate. Provide per Chapters 3 and 4. All lighting shall be SL, including 1 fc (10		
Lighting		us ambient during occupancy, maintenance lighting system	
	,		
	(coordinated to sensitivity of the exhibits), exhibit lighting systems with grids as appropriate, and occupancy sensors.		
	• • •	-	
Communication	Telephone	Provide per Chapters 3 and 4 with specialty	
		communication connections and underfloor grids as	
		appropriate	
	Data	Provide per Chapters 3 and 4 with specialty	
		communication connections and underfloor grids as	
	appropriate		
	CATV		

		Drovido nor Chanter 2.8.4
Security	IDS	Provide per Chapter 3 & 4.
	ACS	Provide per Chapter 3 & 4.
	ССТУ	Provide per Chapter 3 & 4.
Acoustics		
Furnishings and	Benches.	
Equipment		
Special Requirements	Art Gallery area - provide flexible art display system for changing	
	exhibits.	
Adjacencies/Location	Lobby, Special Events Area	
within Facility		
	For use dur	ing project execution by the appropriate Service
Occupancy	Staff	
	Other	
Min. net ft <sup>2</sup> (m <sup>2</sup> )		
. ,		

Description / Usage	Audio\/isual	Room. Serves as the AV and lighting support areas for
	exhibits.	Room. Serves as the AV and lighting support areas for
Ceiling Height	9 ft. (2.7m) minimum.	
Windows		
Doors		
Interior Construction /	Projection s	ystems, AV racks.
Built-In Equipment		
Finishes	Walls	Paint - egghell/satin finish.
	Floor	Sealed concrete.
	Base	Resilient.
	Ceiling	ACT or exposed painted structure.
Plumbing		
HVAC	Provide per	Chapter 3.
Fire Protection and Life	Provide per	Chapter 3 & 4. Provide very early warning smoke
Safety	detection.	
Power	Provide per	Chapter 3.
Lighting	Provide per	Chapter 3. Coordinate with specialty systems needed
	for the special events.	
Communication	Telephone Provide per Chapter 3.	
	Data	Provide per Chapter 3. Coordinate with specialty
		systems needed for the special events, including
		microphones, sound, and wireless systems.
	CATV	
Security	IDS	
	ACS	
	ССТУ	
Acoustics		
Furnishings and		
Equipment		
Special Requirements		
Adjacencies/Location	Exhibits.	
within Facility		
	For use du	ring project execution by the appropriate Service
Occupancy	Staff	
	Other	
Min. net ft <sup>2</sup> (m <sup>2</sup> )		

#### Table D-21 Museum – AudioVisual Room

Table D-22	2 Museum – Education Space – Classroom	าร
------------	--	----

Deceription / Heave		none Classroom(a) I till and far a variaty of activities	
Description / Usage	Education Space - Classroom(s). Utilized for a variety of activities -		
	lectures, children's education, training.		
Ceiling Height	9 ft. (2.7m) minimum.		
Windows	Provide, if p	ossible, for views and daylighting.	
Doors			
Interior Construction /		erable folding partitions if required for flexibility.	
Built-In Equipment		rojection screen, projector mount. Visual display system	
		ls, tackboards, etc. Built-in casework and lockable	
	÷	nk required. Consider use of Smartboards.	
Finishes	Walls	Paint - eggshell/satin finish.	
	Floor	Resilient.	
	Base	Resilient.	
	Ceiling	ACT.	
Plumbing	Provide per	Chapter 3. If required, provide a stainless steel sink	
	with hot and	cold water supply and a cleanout.	
HVAC	Provide per Chapter 3.		
Fire Protection and Life	Provide per	Chapter 3 & 4.	
Safety			
Power	Provide per Chapter 3 and Chapter 4.		
Lighting	Provide per Chapter 3.		
Communication	Telephone Provide per Chapter 3.		
	Data	Provide per Chapter 3. Consider provision of	
		infrastructure for Video teleconferencing hookup for	
		training purposes.	
	CATV	Provide per Chapter 3.	
Security	IDS		
	ACS		
	ссти		
Acoustics			
Furnishings and	Tables and	chairs, podium, flip chart/easel	
Equipment			
Special Requirements	Refer to STI	EM Center Spaces for possible related education	
		spaces. Consider room-darkening shades for training presentations.	
Adjacencies/Location	1	· · · ·	
within Facility			

	For use during project execution by the appropriate Service	
Occupancy	Staff	
	Other	
Min. net ft <sup>2</sup> (m <sup>2</sup> )		

Description / Usage	Education Space - Science, Technology, Engineering &			
		(STEM) Center Spaces. Optional space in larger		
	facilities. Inc	facilities. Include robotics lab, prep room and storage areas.		
Ceiling Height	9 ft. (2.7m) r	ninimum.		
Windows	Provide, if po	ossible, for views and daylighting.		
Doors				
Interior Construction /	Casework, a	s required, with base/wall cabinets for storage.		
Built-In Equipment				
Finishes	Walls	Paint - eggshell/satin finish.		
	Floor	Resilient.		
	Base	Resilient.		
	Ceiling	ACT. Will vary depending on location(s).		
Plumbing				
HVAC	Provide per Chapter 3. Includes critical areas. For critical areas,			
	design to 72 deg F (22.2 deg C) dry bulb and 50% RH for indoor			
		ng conditions, and 68 deg F (20 deg C) dry bulb and		
	40% RH for indoor design heating conditions. Temperature and			
	relative humidity operating ranges must be 70 deg F (21.1 deg C) to			
	74 deg F (23.3 deg C) and 45% RH to 53% RH for indoor cooling			
	conditions, and 66 deg F (18.9 deg C) to 70 deg F (21.1 deg C) and			
	37% RH to 45% RH for indoor heating conditions.			
Fire Protection and Life	Provide per Chapter 3 and Chapter 4.			
Safety				
Power	Provide per	Chapter 3 and Chapter 4.		
Lighting	Provide per	Chapter 3.		
Communication	Telephone	Provide per Chapter 3.		
	Data	Provide per Chapter 3.		
	CATV	Provide per Chapter 3. Consider provision of		
		infrastructure for Video teleconferencing hookup for		
		training purposes.		
Security	IDS			
	ACS			
	ссти			
R	1			

## Table D-23 Museum – Education Space – STEM Center

Acoustics				
Furnishings and	Lab tables, s	Lab tables, stools, storage cabinets.		
Equipment		-		
Special Requirements	STEM space(s) could be scattered throughout the Exhibit areas or centrally located.			
Adjacencies/Location within Facility	Exhibit space, Education Director.			
	For use during project execution by the appropriate Service			
Occupancy	Staff			
	Other			
Min. net ft <sup>2</sup> (m <sup>2</sup> )				

Description / Usage	Education S	pace - Children's Area. Accommodates children's
Description / Usage	programs, crafts, etc.	
Ceiling Height	8 ft. (2.4m) minimum. May vary depending on location, if	
Cening Height	incorporated into Exhibit areas.	
Windows		
Windows	li separate ro	com, provide, if possible, for views and daylighting.
Doors		
Interior Construction /		work to accommodate sink and locked storage.
Built-In Equipment		child-height casework and sink. Artwork display system.
Finishes	Walls	Paint - eggshell/satin finish.
	Floor	Resilient.
	Base	Resilient.
	Ceiling	ACT. May vary with location.
Plumbing		Chapter 3. If required, provide a stainless steel sink
		cold water supply and a cleanout.
HVAC	Provide per	•
Fire Protection and Life	Provide per Chapter 3 & 4.	
Safety		
Power	Provide per	Chapter 3 and Chapter 4.
Lighting	Provide per Chapter 3.	
Communication	Telephone Provide per Chapter 3.	
	Data	Provide per Chapter 3.
	CATV	Provide per Chapter 3.
Security	IDS	
	ACS	
	ссти	Provide per Chapter 3 & 4.
Acoustics		· · ·
Furnishings and	Tables and o	chairs (scaled for children). Storage cabinets.
Equipment		
Special Requirements	Provide artw	ork posting/display area.
Adjacencies/Location		Education spaces, Education Director.
within Facility	$\Box$ $\Delta$ $\Box$	
	For use during project execution by the appropriate Service	
Occupancy	Staff	
	Clan	
	Other	
Min. net ft <sup>2</sup> (m <sup>2</sup> )		

Description / Usage	Restaurant/C	Café. Food service area for museum visitors and staff.		
Secondary conde				
Ceiling Height	10 ft. (3.0 m)	) minimum.		
Windows	Provide, if po	Provide, if possible, for views and daylighting.		
Doors	Recommend	storefront system for visibility.		
Interior Construction /	Food service	equipment. Casework and storage as required for		
Built-In Equipment	concessions	operations. Sales counter to accommodate Point of Sale		
	(POS) regist	er.		
Finishes	Walls	Painted GWB, ceramic tile in wet areas.		
	Floor	Porcelain or terrazzo tile.		
	Base	Coordinate with floor finish.		
	Ceiling	ACT, exposed structure, acoustic clouds or other		
		specialized ceiling treatments.		
Plumbing		Chapter 3. Provide a compartmented stainless steel		
		ink with hot and cold water supply and a cleanout. Provide		
	floor drain. Provide a water connection for icemaker.			
HVAC	Provide per Chapter 3.			
Fire Protection and Life	Provide per Chapter 3 & 4.			
Safety				
Power	Provide per Chapter 3 with the addition of power panels.			
Lighting	Provide per Chapter 3 with the addition of 20 fc (200 lux) task, day			
	lighting penetrations, and dimmability w/ photosensors.			
Communication	TelephoneProvide per Chapter 3.			
	Data	Provide per Chapter 3 and with the addition of		
		infrastructure for non-NMCI system and credit card		
		processing.		
	CATV	Provide per Chapter 3.		
Security	IDS			
	ACS			
	CCTV			
Acoustics				
Furnishings and	Equipment a	s required for concessions operations, tables and chairs for		
Equipment	seating, recy	cling containers, waste receptacles.		
Special Requirements	May require	coordination with NGO. Provide recycling and trash		
	collection area. Locate away from exhibit areas to prevent			
	contamination. Requires access to a loading dock for deliveries.			
Adjacencies/Location	Lobby, Special Events Area, Kitchen/Catering Space.			
within Facility				

#### Table D-25 Museum – Restaurant/Café

	For use during project execution by the appropriate Service	
Occupancy	Staff	
	Other	
Min. net ft <sup>2</sup> (m <sup>2</sup> )		

Description / Usage	Kitchon Cat	oring Space Area to support restaurant and/or	
Description / Usage	Kitchen, Catering Space. Area to support restaurant and/or catering (smaller museums) for special events food service.		
Coiling Hoight	9 ft. (2.7m) minimum.		
Ceiling Height	9 II. (2.7III) I		
Windows			
Doors			
Interior Construction /		equipment. Casework, as required, with base/wall	
Built-In Equipment		aper towel dispenser(s), soap dispenser(s).	
	Dishwasher.		
Finishes	Walls	Epoxy paint - eggshell/satin finish.	
	Floor	Quarry tile, resilient or epoxy flooring system.	
	Base	Coordinate with floor finish.	
	Ceiling	Painted GWB - epoxy (eggshell/satin finish).	
Plumbing	Provide per (	Chapter 3. Provide a compartmented stainless steel	
	countertop s	ink with hot and cold water supply and a cleanout.	
	Provide floor	drain. Provide a water connection for icemaker at	
	refrigerator or separate icemaker.		
HVAC	Provide per Chapter 3.		
Fire Protection and Life	Provide per Chapter 3 & 4.		
Safety			
Power	Provide per Chapter 3. Coordinate requirements for kitchen and		
	catering equipment.		
Lighting	Provide per Chapter 3 with the addition of 15 fc (150 lux) ambient,		
	50 fc (500 lux) task, day lighting penetrations, and dimmiability		
Communication	Telephone	Provide per Chapter 3.	
	Data	Provide per Chapter 3.	
	CATV	Provide per Chapter 3.	
Security	IDS		
	ACS		
	ссти		
Acoustics			
Furnishings and	Refrigerator	microwave, coffee machine, recycling containers,	
Equipment	waste recep		
Special Requirements		blate this space from Exhibit space and any Collections	
		require coordination with NGO.	
Adjacencies/Location	Special Events Area, Restaurant/Cafe.		
within Facility			

## Table D-26 Museum – Kitchen/Catering Space

	For use during project execution by the appropriate Service	
Occupancy	Staff	
	Other	
Min. net ft <sup>2</sup> (m <sup>2</sup> )		

Description / Usage	Food Service Manager Office.		
Coiling Hoight	8 ft. (2.4m) minimum		
Ceiling Height	. ,		
Windows	Provide, if po	ossible, for views and daylighting.	
Doors			
Interior Construction /			
Built-In Equipment			
Finishes	Walls	Paint - eggshell/satin finish.	
	Floor	Resilient.	
	Base	Resilient.	
	Ceiling	ACT.	
Plumbing			
HVAC	Provide per	Chapter 3.	
Fire Protection and Life	Provide per	Chapter 3 & 4.	
Safety			
Power	Provide per Chapter 3.		
Lighting	Provide per Chapter 3.		
Communication	Telephone Provide per Chapter 3.		
	Data	Provide per Chapter 3 with the addition of infrastructure	
		for possible Non-NMCI data system connection.	
	CATV		
Security	IDS		
	ACS		
	ссти		
Acoustics			
Furnishings and	Freestanding	g desking system, task lighting, ergonomic desk chair,	
Equipment		filing/storage, safe.	
Special Requirements	May require coordination with NGO.		
Adjacencies/Location	Food service area(s), Loading dock.		
within Facility	······································		
	For use during project execution by the appropriate Service		
Occupancy	Staff		
	Other		
Min. net ft <sup>2</sup> (m <sup>2</sup> )			

## Table D-27 Museum – Food Service Manager Office

Table D-28	Museum – Exhibit Production/Maintenance
------------	---

Departmention / Hoose	Exhibit Drodu	uction/Maintonance Chase used to design construct and	
Description / Usage	Exhibit Production/Maintenance. Space used to design, construct and		
	maintain exhibits in-house.		
Ceiling Height	9 ft. (2.7m) clear minimum.		
Windows			
Doors	Oversize - Pa	air 3 ft 6 inch (1.0m) wide x 8 ft. (2.4m) high.	
Interior Construction /			
Built-In Equipment			
Finishes	Walls	Impact resistant wall protection panels to 4 ft. (1.2m) a.f.f.	
		Epoxy paint (eggshell/satin) finish above.	
	Floor	Sealed concrete.	
	Base	Resilient.	
	Ceiling	Exposed structure - paint.	
Plumbing			
HVAC	Provide per Ch. 3. Critical area. Design to 72 deg F (22.2 deg C) dry bulb and 50% RH for indoor design cooling conditions, and 68 deg F (20 deg C) dry bulb and 40% RH for indoor design heating conditions. Temperature and relative humidity operating ranges must be 70 deg F (21.1 deg C) to 74 deg F (23.3 deg C) and 45% RH to 53% RH for indoor cooling conditions, and 66 deg F (18.9 deg C) to 70 deg F (21.1 deg C) and 37% RH to 45% RH for indoor heating conditions.		
Fire Protection and Life Safety	Provide per Chapter 3 & 4.		
Power	Provide per Chapter 3 with the addition of power panels and cable reels.		
Lighting	Provide per Chapter 3 with the additions of SL, 5-25 fc (50 to 250 lux) ambient, 50 fc (500 lux) task, and bi-level or multi-level switching.		
Communication	Telephone	Provide per Chapter 3.	
	Data	Provide per Chapter 3.	
	CATV		
Security	IDS	Provide per Chapter 3 & 4.	
	ACS	Provide per Chapter 3 & 4.	
	CCTV	Provide per Chapter 3 & 4.	
Acoustics			
	Work toblog	eteolo	
Furnishings and Equip. Special Requirements	Work tables, stools.		
	If exhibits are produced/maintained in-house, this area may include Tool Area, Sign & Framing Area, Lighting Area, Metal Shop, Project Assembly area, Dust Collection area (see individual FDS for these areas).		
Adjacencies/Location within Facility	Loading dock, Exhibit area.		

	For use during project execution by the appropriate Service	
Occupancy	Staff	
	Other	
Min. net ft <sup>2</sup> (m <sup>2</sup> )		

	Ends 16 10 Date of		
Description / Usage	Exhibit Production Manager Office. Head of exhibit production shop.		
Ceiling Height	9 ft. (2.4m) minimum		
Windows	Provide, if possible, for views and daylighting.		
Doors			
Interior Construction /			
Built-In Equipment			
Finishes	Walls	Paint - eggshell/satin finish.	
	Floor	Carpet tile.	
	Base	Resilient.	
	Ceiling	ACT.	
Plumbing			
HVAC	Provide per	Provide per Chapter 3.	
Fire Protection and Life	Provide per	Chapter 3 & 4.	
Safety			
Power	Provide per	Chapter 3.	
Lighting	Provide per	Chapter 3.	
Communication	Telephone Provide per Chapter 3.		
	Data	Provide per Chapter 3.	
	CATV		
Security	IDS		
	ACS		
	ссти		
Acoustics			
Furnishings and	Freestanding	Freestanding desking system, task lighting, ergonomic desk chair,	
Equipment	side chairs, filing/storage.		
Special Requirements	, , , , , , , , , , , , , , , , , , , ,		
Adjacencies/Location	Exhibit Production/Maintenance, Loading dock.		
<b>y</b>	For use during project execution by the appropriate Service		
Occupancy	Staff		
	Other		
Min. net ft <sup>2</sup> (m <sup>2</sup> )			

## Table D-29 Museum – Exhibit Production Manager Office

Description / Usage	Metal Shop	
Ceiling Height	9 ft. (2.7m) clear minimum.	
Windows		
Doors	Oversize - Pair 3 ft 6 inch (1.0m) wide x 8 ft. (2.4m) high.	
Interior Construction /		
Finishes	Walls   Paint - eggshell/satin finish.	
	Floor	Sealed concrete.
	Base	Resilient.
	Ceiling	Exposed structure - paint.
Plumbing	Provide per C	Chapter 3. Provide emergency eyewash station.
HVAC	Provide per Chapter 3. Verify during design if work such as grinding, sanding, painting and other process operations that generate dust and particulates that can become airborne or accumulate with heavy metals such as lead, hexavalent chromium, cadmium, and other hazardous residue operations is required. If so, metal shop and associated spaces and areas must comply with COMFRC Instruction 7500, and FRC Southeast Instruction 5103.15B. Includes critical areas. For critical areas, design to 72 deg F (22.2 deg C) dry bulb and 50% RH for indoor design cooling conditions, and 68 deg F (20 deg C) dry bulb and 40% RH for indoor design heating conditions. Temperature and relative humidity operating ranges must be 70 deg F (21.1 deg C) to 74 deg F (23.3 deg C) and 45% RH to 53% RH for indoor cooling conditions, and 66 deg F (18.9 deg C) to 70 deg F (21.1 deg C) and 37% RH to 45% RH for indoor heating conditions.	
Fire Protection and Life	Provide per Chapter 3 & 4.	
Safety		
Power	Provide per Chapter 3 with the addition of power panels and cable reels.	
Lighting	Provide per C	Chapter 3 with the additions of 50 fc (500 lux) task, day
	lighting penetrations, and bi-level or multi-level switching.	
Communication	Telephone	Provide per Chapter 3.
	Data	Provide per Chapter 3.
	CATV	
Security	IDS	Provide per Chapter 3 & 4
	ACS	Provide per Chapter 3 & 4
	ссти	Provide per Chapter 3 & 4

## Table D-30 Museum – Metal Shop

Acoustics		
Furnishings and	Workbenches.	
Equipment		
Special Requirements	This space may be	included within Exhibit Production/Maintenance.
Adjacencies/Location		
within Facility		
	For use during pro	ject execution by the appropriate Service
Occupancy	For use during pro	epject execution by the appropriate Service
Occupancy		pject execution by the appropriate Service

Description / Usage	Lighting Shop.	
Ceiling Height	9 ft. (2.7m) clear minimum.	
Windows		
Doors	Oversize - Pair 3 ft 6 inch (1.0m) wide x 8 ft. (2.4m) high.	
Interior Construction /		
Built-In Equipment		
Finishes	Walls	Paint - eggshell/satin finish.
	Floor	Sealed concrete.
	Base	Resilient.
	Ceiling	Exposed structure - paint.
Plumbing		
HVAC	Provide per (	•
Fire Protection and Life	Provide per (	Chapter 3 & 4.
Safety		
Power	Provide per Chapter 3 with the addition of power panels and cable reels.	
Lighting	Provide per (	Chapter 3 with the additions of 50 fc (500 lux) task, day
	lighting pene	tration and bi-level or multi-level switching.
Communication	Telephone	Provide per Chapter 3.
	Data	Provide per Chapter 3.
	CATV	
Security	IDS	Provide per Chapter 3 & 4
	ACS	Provide per Chapter 3 & 4
	ССТУ	Provide per Chapter 3 & 4
Acoustics		
Furnishings and	Work tables, stools.	
Equipment		
Special Requirements	This space may be included within Exhibit Production/Maintenance.	
Adjacencies/Location within Facility		
	For use during project execution by the appropriate Service agency	
Occupancy	Staff	
	Other	
Min. net ft <sup>2</sup> (m <sup>2</sup> )		

# Table D-31 Museum – Lighting Shop

Description / Usage	Decigo and	Printing. Includes layout/design work area for production
Description / Usage	of graphics and exhibit design.	
Ceiling Height		
	9 ft. (2.7m) minimum	
Windows	Provide, if po	ossible, for views and daylighting.
Doors		
Interior Construction /		
Built-In Equipment	\A/- II -	Detail a such all/a sta Catala
Finishes	Walls	Paint - eggshell/satin finish.
	Floor	Resilient or sealed concrete.
	Base	Resilient.
	Ceiling	ACT.
Plumbing		
HVAC		Chapter 3. Critical area. Design to 72 deg F (22.2 deg
		and 50% RH for indoor design cooling conditions, and 68
	- ·	eg C) dry bulb and 40% RH for indoor design heating
		Temperature and relative humidity operating ranges
		deg F (21.1 deg C) to 74 deg F (23.3 deg C) and 45%
		RH for indoor cooling conditions, and 66 deg F (18.9 deg $(21.4 \text{ dosr } O)$ and $(27\%)$ Bl to $(21.4 \text{ dosr } O)$
	C) to 70 deg F (21.1 deg C) and 37% RH to 45% RH for indoor	
	heating conditions.	
Fire Protection and Life	Provide per Chapter 3 & 4.	
Safety		
Power	Provide per Chapter 3 with the addition of cable reels.	
Lighting	Provide per	Chapter 3.
Communication	Telephone	Provide per Chapter 3.
	Data	Provide per Chapter 3.
	CATV	
Security	IDS	
	ACS	
	ссти	
Acoustics		·
Furnishings and	Work tables, stools.	
Equipment		
Special Requirements	Provide spa	ce for required graphics production equipment
	(scanners, large format printers, copiers, etc.). This space may be	
	included within Exhibit Production/Maintenance.	
Adjacencies/Location	Exhibit Production/Maintenance.	
within Facility		
	1	

## Table D-32 Museum – Design and Printing

	For use during project execution by the appropriate Service	
Occupancy	Staff	
	Other	
Min. net ft <sup>2</sup> (m <sup>2</sup> )		

Description / Usage	Tool Room.		
Ceiling Height	9 ft. (2.7m) clear minimum.		
Windows			
Doors	Oversize - Pair 3 ft 6 inch (1.0m) wide x 8 ft. (2.4m) high.		
Interior Construction /			
Built-In Equipment			
Finishes	Walls	Paint - eggshell/satin finish.	
	Floor	Sealed concrete.	
	Base	Resilient.	
	Ceiling	Exposed structure - paint.	
Plumbing			
HVAC	Provide per (	Chapter 3.	
Fire Protection and Life	Provide per (	Chapter 3 & 4.	
Safety			
Power	Provide per 0	Chapter 3 with the addition of power panels.	
Lighting	Provide per (	Chapter 3.	
Communication	Telephone Provide per Chapter 3.		
	Data	Provide per Chapter 3.	
	CATV		
Security	IDS		
	ACS		
	ссти		
Acoustics			
Furnishings and	Workbenche	es, stools, tool storage cabinets.	
Equipment			
Special Requirements	This space r	This space may be included within Exhibit Production/Maintenance.	
Adjacencies/Location			
within Facility			
	For use during project execution by the appropriate Service		
Occupancy	Staff		
	Other		
Min. net ft <sup>2</sup> (m <sup>2</sup> )			

#### Table D-33 Museum – Tool Room

Description / Hoogo	Cian and Ere	ming Chan Draduation of tile papels and froming for
Description / Usage	Sign and Framing Shop. Production of tile panels and framing for	
Cailin a Llaight	exhibits, gallery, etc. 9 ft. (2.7m) clear minimum.	
Ceiling Height	9 π. (2.7m) č	ciear minimum.
Windows		
Doors	Oversize - F	Pair 3 ft 6 inch (1.0m) wide x 8 ft. (2.4m) high.
Interior Construction /		
Built-In Equipment		
Finishes	Walls	Paint - eggshell/satin finish.
	Floor	Sealed concrete.
	Base	Resilient.
	Ceiling	Exposed structure - paint.
Plumbing	Provide per	Chapter 3. Provide emergency eyewash station.
HVAC Fire Protection and Life Safety Power Lighting	<ul> <li>Provide per Chapter 3. Critical area. Design to 72 deg F (22.2 deg C) dry bulb and 50% RH for indoor design cooling conditions, and 68 deg F (20 deg C) dry bulb and 40% RH for indoor design heating conditions. Temperature and relative humidity operating ranges must be 70 deg F (21.1 deg C) to 74 deg F (23.3 deg C) and 45% RH to 53% RH for indoor cooling conditions, and 66 deg F (18.9 deg C) to 70 deg F (21.1 deg C) and 37% RH to 45% RH for indoor heating conditions. Provide snorkel type localized exhaust systems with articulating arms that can be adjusted and manually set to desired positions of users where required.</li> <li>Provide per Chapter 3 &amp; 4.</li> <li>Provide per Chapter 3 with the addition of power panels and cable reels.</li> <li>Provide per Chapter 3 with the additions of SL, 5-25 fc (50 to 250 lux) ambient, 50 fc (500 lux) task, and bi-level or multi-level</li> </ul>	
	switching.	
Communication	-	Provide per Chapter 3.
	Data	Provide per Chapter 3.
	CATV	
Security	IDS	Provide per Chapter 3 & 4
	ACS	Provide per Chapter 3 & 4
	ССТУ	Provide per Chapter 3 & 4
Acoustics		
Furnishings and Equipment	Work tables, storage cabinets, stools/chairs.	
Special Requirements	This space may be included within Exhibit Production/Maintenance.	
Adjacencies/Location		
within Facility		

# Table D-34 Museum – Sign and Framing Shop

	For use during project execution by the appropriate Service	
Occupancy	Staff	
	Other	
Min. net ft <sup>2</sup> (m <sup>2</sup> )		

Description / Usage	Project Asse	mbly Shop. Includes space for dust collector.
Description / Usage		
Ceiling Height	9 ft. (2.7) clear minimum.	
Windows		
Doors	Oversize - Pa	air 3 ft 6 inch (1.0m) wide x 8 ft. (2.4m) high.
Interior Construction /		
Built-In Equipment		
Finishes	Walls	Paint - eggshell/satin finish.
	Floor	Sealed concrete.
	Base	Resilient.
	Ceiling	Exposed structure - paint.
Plumbing		
HVAC	Provide per Chapter 3. Critical area. Design to 72 deg F (22.2 deg C) dry bulb and 50% RH for indoor design cooling conditions, and 68 deg F (20 deg C) dry bulb and 40% RH for indoor design heating conditions. Temperature and relative humidity operating ranges must be 70 deg F (21.1 deg C) to 74 deg F (23.3 deg C) and 45% RH to 53% RH for indoor cooling conditions, and 66 deg F (18.9 deg C) to 70 deg F (21.1 deg C) and 37% RH to 45% RH for indoor heating conditions.	
Fire Protection and Life Safety	Provide per (	Chapter 3 & 4.
Power	Provide per (	Chapter 3 with the addition of power panels and cable reels.
Lighting	Provide per Chapter 3 with the addtion of 50 fc (500 lux) task, day lighting penetrations, and bi-level or multi-level switching.	
Communication	Telephone	Provide per Chapter 3.
	Data	Provide per Chapter 3.
	CATV	
Security	IDS	Provide per Chapter 3 & 4
	ACS	Provide per Chapter 3 & 4
	ССТУ	Provide per Chapter 3 & 4
Acoustics		
Furnishings and Equipment	Work tables,	stools, storage cabinets.
Special Requirements	This space m	nay be included within Exhibit Production/Maintenance.
Adjacencies/Location within Facility		

# Table D-35 Museum – Project Assembly Shop

	For use during project execution by the appropriate Service	
Occupancy	Staff	
	Other	
Min. net ft <sup>2</sup> (m <sup>2</sup> )		

Description / Usage	Exhibit Drod	uction Storage, Storage for equipment and materials
Description / Usage	Exhibit Production Storage. Storage for equipment and materials used to produce exhibits.	
	9 ft. (2.7m) clear minimum.	
Ceiling Height	9 π. (2.7m) c	ciear minimum.
Windows		
Doors	Oversize - P	air 3 ft 6 inch (1.0m) wide x 8 ft. (2.4m) high.
Interior Construction /		
Built-In Equipment		
Finishes	Walls	Paint - eggshell/satin finish.
	Floor	Sealed concrete.
	Base	Resilient.
	Ceiling	Exposed structure - paint.
Plumbing		
HVAC	Provide per Chapter 3. Critical area. Design to 72 deg F (22.2 deg C) dry bulb and 50% RH for indoor design cooling conditions, and 68 deg F (20 deg C) dry bulb and 40% RH for indoor design heating conditions. Temperature and relative humidity operating ranges must be 70 deg F (21.1 deg C) to 74 deg F (23.3 deg C) and 45% RH to 53% RH for indoor cooling conditions, and 66 deg F (18.9 deg C) to 70 deg F (21.1 deg C) and 37% RH to 45% RH for indoor heating conditions.	
Fire Protection and Life Safety	Provide per Chapter 3 & 4.	
Power	Provide per Chapter 3.	
Lighting	Provide per Chapter 3.	
Communication		
Communication	Telephone	
	Data	
	CATV	
Security	IDS	Provide per Chapter 3 & 4.
	ACS	Provide per Chapter 3 & 4.
	ССТУ	Provide per Chapter 3 & 4.
Acoustics		
Furnishings and Equipment	Shelving and storage cabinets, as required.	
Special Requirements		
Adjacencies/Location		
within Facility		

## Table D-36 Museum – Exhibit Production Storage

	For use during project execution by the appropriate Service	
Occupancy	Staff	
	Other	
Min. net ft <sup>2</sup> (m <sup>2</sup> )		

Description / Usage	Collections	Pagaining & Processing, For intake and processing of	
Description / Usage	Collections Receiving & Processing. For intake and processing of		
	artifacts submitted to museum.		
Ceiling Height	9 π. (2.7m) c	clear minimum.	
Windows			
Doors	Oversize - F	air 3 ft 6 inch (1.0m) wide x 8 ft. (2.4m) high.	
Interior Construction /			
Built-In Equipment			
Finishes	Walls	Paint - eggshell/satin finish.	
	Floor	Sealed concrete.	
	Base	Resilient.	
	Ceiling	Exposed structure - paint.	
Plumbing		Chapter 3. Provide a stainless steel sink with hot and	
	cold water s	upply and a cleanout.	
HVAC		Chapter 3. Critical area. Design to 72 deg F (22.2 deg	
		and 50% RH for indoor design cooling conditions, and 68	
	- ·	g C) dry bulb and 40% RH for indoor design heating	
		Temperature and relative humidity operating ranges	
		deg F (21.1 deg C) to 74 deg F (23.3 deg C) and 45%	
		RH to 53% RH for indoor cooling conditions, and 66 deg F (18.9 deg	
	C) to 70 deg F (21.1 deg C) and 37% RH to 45% RH for indoor		
	heating conditions. Provide per Chapter 3 & 4.		
Fire Protection and Life	Provide per	Chapter 3 & 4.	
Safety			
Power		Chapter 3 with the addition of cable reels	
Lighting	Provide per Chapter 3 with the additions of SL, 5-25 fc (50 - 250 lux)		
		d 75 fc (750 lux) task, dimmability, and occupancy	
	sensors.		
Communication	Telephone	Provide per Chapter 3.	
	Data	Provide per Chapter 3.	
	CATV		
Security	IDS	Provide per Chapter 3 & 4	
	ACS	Provide per Chapter 3 & 4	
	ССТУ	Provide per Chapter 3 & 4	
Acoustics			
Furnishings and	Flat work tables.		
Equipment			
Special Requirements			
Adjacencies/Location	Loading Dock.		
within Facility	Ŭ		
· · · · ·			

## Table D-37 Museum – Collections Receiving

	For use during project execution by the appropriate Service	
Occupancy	Staff	
	Other	
Min. net ft <sup>2</sup> (m <sup>2</sup> )		

Table D-38	Museum – Archival Collections Processing	
------------	--	--

Departmention / Hoose	Archival	lections Dressesing Ontional ansas Farintake and
Description / Usage	Archival Collections Processing. Optional space. For intake and	
Calling a Llaight	processing of archives submitted directly to museum.	
Ceiling Height	9π. (2.7m) (	clear minimum.
Windows		
Doors	Oversize - F	Pair 3 ft 6 inch (1.0m) wide x 8 ft. (2.4m) high.
Interior Construction /		
Built-In Equipment		
Finishes	Walls	Paint - eggshell/satin finish.
	Floor	Sealed concrete.
	Base	Resilient.
	Ceiling	Exposed structure - paint.
Plumbing		
HVAC	Provide per Chapter 3. Critical area. Design to 72 deg F (22.2 deg C) dry bulb and 50% RH for indoor design cooling conditions, and 68 deg F (20 deg C) dry bulb and 40% RH for indoor design heating conditions. Temperature and relative humidity operating ranges must be 70 deg F (21.1 deg C) to 74 deg F (23.3 deg C) and 45% RH to 53% RH for indoor cooling conditions, and 66 deg F (18.9 deg C) to 70 deg F (21.1 deg C) and 37% RH to 45% RH for indoor heating conditions.	
Fire Protection and Life Safety	Provide per Chapter 3 & 4. Provide Very Early Warning Smoke Detection.	
Power	Provide per Chapter 3 with the addition of cable reels.	
Lighting	Provide per Chapter 3 with the addition of SL, 5 - 25 fc, (50 to 250 lux) ambient and 75 fc (750 lux) task, dimmability, SL, and occupancy sensors.	
Communication	Telephone	Provide per Chapter 3.
	Data	Provide per Chapter 3 + SIPRNet. Coordinate with the Certified Tempest Technical Authority (CTTA).
	CATV	
Security	IDS	Provide per Chapter 3 & 4.
	ACS	Provide per Chapter 3 & 4.
	ССТУ	No cameras allowed with space.
Acoustics		
Furnishings and Equipment	Flat work tables (standing height).	
Special Requirements	Possibly Top Secret (classified materials). Restricted access. Separate from Collections Processing. Locate for control/isolation.	
Adjacencies/Location within Facility		-

	For use during project execution by the appropriate Service	
Occupancy	Staff	
	Other	
Min. net ft <sup>2</sup> (m <sup>2</sup> )		

Description / Usage	Holding and	Staging Area. Area to allow exhibit climatization.
Description / Usage		
Ceiling Height	10 ft. (3.0m)	clear minimum.
Windows		
Doors	Oversize - P	air 3 ft 6 inch (1.0m) wide x 8 ft. (2.4m) high.
Interior Construction /		
Built-In Equipment		
Finishes	Walls	Paint - eggshell/satin finish.
	Floor	Sealed concrete.
	Base	Resilient.
	Ceiling	Exposed structure - painted.
Plumbing		
HVAC	Provide per Chapter 3. Critical area. Design to 72 deg F (22.2 deg C) dry bulb and 50% RH for indoor design cooling conditions, and 68 deg F (20 deg C) dry bulb and 40% RH for indoor design heating conditions. Temperature and relative humidity operating ranges must be 70 deg F (21.1 deg C) to 74 deg F (23.3 deg C) and 45% RH to 53% RH for indoor cooling conditions, and 66 deg F (18.9 deg C) to 70 deg F (21.1 deg C) and 37% RH to 45% RH for indoor heating conditions.	
Fire Protection and Life	Provide per Chapter 3 & 4.	
Safety	Drevide nen Oberten 2 with the edd'the set of set to rest.	
Power	Provide per Chapter 3 with the addition of cable reels.	
Lighting	Provide per Chapter 3 with the additions of SL, 5-25 fc (50 to 250 lux) ambient, 50 fc (500 lux) task, and bi-level or multi-level switching.	
Communication	Telephone	
	Data	
	CATV	
Security	IDS	Provide per Chapter 3 & 4.
	ACS	Provide per Chapter 3 & 4.
	ссти	Provide per Chapter 3 & 4.
Acoustics		· · · ·
Furnishings and Equipment	Work tables,	, stools.
Special Requirements		
Adjacencies/Location	Loading dock, Processing area.	
within Facility		

## Table D-39 Museum – Holding and Staging Area

	For use during project execution by the appropriate Service			
Occupancy	Staff	Staff		
	Other			
Min. net ft <sup>2</sup> (m <sup>2</sup> )				

Description / Usage	Curatorial R	esearch Lab. Workspace where incoming objects are		
	examined.			
Ceiling Height	9 ft. (2.7m) r	ninimum		
Windows				
Doors	Oversize - F	air 3 ft 6 inch (1.0m) wide x 8 ft. (2.4m) high.		
Interior Construction /	Casework (s	stainless steel countertops) with base/wall cabinets.		
Built-In Equipment				
Finishes	Walls	Paint - eggshell/satin finish.		
	Floor	Resilient or sealed concrete.		
	Base	Resilient.		
	Ceiling	Exposed structure - paint.		
Plumbing	station. Pro	Provide per Chapter 3. Provide emergency shower/eyewash station. Provide one- or two-compartment stainless steel countertop sinks with hot and cold water supply and cleanouts. Provide emergency eyewash stations adjacent to sinks.		
HVAC	Provide per Chapter 3. Critical area. Design to 72 deg F (22.2 deg C) dry bulb and 50% RH for indoor design cooling conditions, and 68 deg F (20 deg C) dry bulb and 40% RH for indoor design heating conditions. Temperature and relative humidity operating ranges must be 70 deg F (21.1 deg C) to 74 deg F (23.3 deg C) and 45% RH to 53% RH for indoor cooling conditions, and 66 deg F (18.9 deg C) to 70 deg F (21.1 deg C) and 37% RH to 45% RH for indoor heating conditions. Provide snorkel type localized exhaust systems with articulating arms that can be adjusted and manually set to desired positions of users where required. Verify if fume hoods and ventilated safety cabinets are also required by the end user.			
Fire Protection and Life Safety	Provide per	Chapter 3 & 4.		
Power	Provide per reels.	Chapter 3 with the addition of power panels and cable		
Lighting		Chapter 3 with the additions of SL, 5-25 fc (50 to 250 and 75 fc (750 lux) task, dimmability, and occupancy		
Communication	Telephone	Provide per Chapter 3.		
	Data	Provide per Chapter 3.		
	CATV			
Security	IDS	Provide per Chapter 3 & 4.		
	ACS	Provide per Chapter 3 & 4.		
	ссти	Provide per Chapter 3 & 4.		

### Table D-40 Museum – Curatorial Research Lab

Acoustics			
Furnishings and	Stainless ste	eel work tables, stools.	
Equipment			
Special Requirements			
Adjacencies/Location	Archival Coll	ections Processing.	
within Facility			
	For use during project execution by the appropriate Service		
O company			
Occupancy	Staff		
	Other		

Description / Usage	Artifact Storage (Clean Room)		
Ceiling Height	9 ft. (2.7m) c	clear minimum	
Windows			
Doors	Oversize - F	Pair 3 ft 6 inch (1.0m) wide x 8 ft. (2.4m) high.	
Interior Construction /			
Built-In Equipment			
Finishes	Walls	Paint - eggshell/satin finish	
	Floor	Sealed concrete.	
	Base	Resilient.	
	Ceiling	Exposed structure - painted.	
Plumbing			
HVAC	C) dry bulb and 50% RH for indoor design cooling conditions, and 68 deg F (20 deg C) dry bulb and 40% RH for indoor design heating conditions. Temperature and relative humidity operating ranges must be 70 deg F (21.1 deg C) to 74 deg F (23.3 deg C) and 45% RH to 53% RH for indoor cooling conditions, and 66 deg F (18.9 deg C) to 70 deg F (21.1 deg C) and 37% RH to 45% RH for indoor heating conditions. Coordinate locations of temperature and humidity data loggers with end user.		
Fire Protection and Life Safety	Provide per detection.	Chapter 3 & 4. Provide very early warning smoke	
Power	Provide per	Chapter 3 with the addition of cable reels.	
Lighting	Provide per	Chapter 3 with addition of SL, 1 fc (10 lux) ambient and x) task, dimmability, and occupancy sensors.	
Communication	Telephone	Provide per Chapter 3.	
	Data	Provide per Chapter 3.	
	CATV		
Security	IDS	Provide per Chapter 3 & 4.	
	ACS	Provide per Chapter 3 & 4.	
	ССТУ	Provide per Chapter 3 & 4.	
Acoustics			
Furnishings and Equipment	Work tables	and shelving, as required.	
Special Requirements			
Adjacencies/Location within Facility	Collections \$	Storage.	

# Table D-41 Museum – Artifact Storage (Clean Room)

	For use during project execution by the appropriate Service			
Occupancy	Staff	Staff		
	Other			
Min. net ft <sup>2</sup> (m <sup>2</sup> )				

Description / Usage	Building Man	ager Office. Facilities management space.	
Ceiling Height	8 ft. (2.4m) minimum.		
Windows	Provide, if po	Provide, if possible, for views and daylighting.	
Doors			
Interior Construction /			
Built-In Equipment			
Finishes	Walls	Paint - eggshell/satin finish.	
	Floor	Resilient.	
	Base	Resilient.	
	Ceiling	ACT.	
Plumbing			
HVAC	Provide per (	Chapter 3.	
Fire Protection and Life	Provide per (	Chapter 3 & 4.	
Safety			
Power	Provide per (	Chapter 3.	
Lighting	Provide per (	Chapter 3.	
Communication	Telephone	Provide per Chapter 3.	
	Data	Provide per Chapter 3.	
	CATV		
Security	IDS		
	ACS		
	ссти		
Acoustics			
Furnishings and	Freestanding	g desking system, task lighting, ergonomic desk chair,	
Equipment		filing/storage.	
Special Requirements		· •	
Adjacencies/Location	Loading doc	k.	
within Facility			
• •	For use dur	ing project execution by the appropriate Service	
Occupancy	Staff		
	Other		
Min. net ft <sup>2</sup> (m <sup>2</sup> )			

## Table D-42 Museum – Building Manager Office

Table D-43	Museum –	Building	Management	Storage
------------	----------	----------	------------	---------

Description / Usage	Building Man	agement Storage. Used to store surplus building		
Description / Usage	-	oplies such as light bulbs, cleaning and paper products.		
Ceiling Height				
Windows	0 II. (2.4III) U	8 ft. (2.4m) clear minimum.		
Doors				
Interior Construction /				
Built-In Equipment				
Finishes	Walls	Paint - eggshell/satin finish.		
	Floor	Sealed concrete.		
	Base	Resilient.		
	Ceiling	Exposed structure - paint.		
Plumbing	-	· · ·		
HVAC	Provide per (	Chapter 3.		
Fire Protection and Life		Chapter 3 & 4.		
Safety				
Power	Provide per (	Chapter 3.		
Lighting	Provide per (			
Communication	Telephone			
	Data			
	CATV			
Security	IDS			
	ACS			
	ССТУ			
Acoustics				
Furnishings and	Storage cabi	nets and shelving.		
Equipment	otorage cabinets and sherving.			
Special Requirements				
Adjacencies/Location	Building Man	ager Office, Loading dock.		
within Facility				
	For use dur	ing project execution by the appropriate Service		
Occupancy	Staff			
	Other			
Min. net ft <sup>2</sup> (m <sup>2</sup> )				

Decemination / Hears	lonitorial Cn	and Change for sustailal supplies and equipment			
Description / Usage	Janitorial Space. Space for custodial supplies and equipment.				
Ceiling Height	8 ft. (2.4m) clear mininum.				
Windows					
Doors					
	<u> </u>				
Interior Construction / Built-In Equipment	Include mop/broom rack, utility shelf.				
Finishes	Walls	Ceramic tile wainscot (4 ft. (1.2m) high) or fiber-reinforced			
		or rigid vinyl panel wall protection wainscot (4 ft. (1.2m)			
		high). Epoxy paint - semi-gloss finish above.			
	Floor	Porcelain tile or sealed concrete.			
	Base	Ceramic tile.			
	Ceiling	Exposed structure - paint.			
Plumbing	Provide per	Chapter 3. Provide a mop sink and keyed hose bibb.			
HVAC	Provide per	Chapter 3.			
Fire Protection and Life	Provide per	Chapter 3 & 4.			
Safety					
Power	Provide per	Chapter 3.			
Lighting	Provide per	Chapter 3.			
Communication	Telephone				
	Data				
	CATV				
Security	IDS				
	ACS				
	ССТУ				
Acoustics					
Furnishings and	Storage cab	inet (optional).			
Equipment	-				
Special Requirements					
Adjacencies/Location	Restrooms,	Public areas.			
within Facility					
	For use dur	ing project execution by the appropriate Service agency			
Occupancy	Staff				
	Other				
Min. net ft <sup>2</sup> (m <sup>2</sup> )					

## Table D-44 Museum – Janitorial Space

December (incomplete		De filie a Otaff. Des file e constate has al assas for a set			
Description / Usage	Break Room - Building Staff. Provide separate break room for each				
	group that must accommodate three-personnel rotations to include:				
	1) Security/Guard Forces 2) Building Management Group.				
Ceiling Height	8 ft. (2.4m) r				
Windows	Provide, if po	ossible, for views and daylighting.			
Doors					
Interior Construction /	Casework w	rith base/wall cabinets, television wall-mount bracket,			
Built-In Equipment	lockers.				
Finishes	Walls	Paint - eggshell/satin finish. Full-height ceramic tile at			
		shower/wet areas. Water resistant GWB at wet areas.			
	Floor	Resilient (linoleum, luxury vinyl tile or plank). Porcelain			
		tile at shower floor/base and wet area.			
	Base	Resilient. Porcelain tile.			
	Ceiling	ACT. Painted GWB.			
Plumbing		Chapter 3. Provide a stainless steel sink with hot and			
3		upply and a cleanout. Provide a water connection for			
		refrigerator. Provide a floor drain at shower(s).			
HVAC	Provide per	Chapter 3.			
Fire Protection and Life		Chapter 3 & 4.			
Safety					
Power	Provide per	Chapter 3.			
Lighting	Provide per				
Communication	Telephone Provide per Chapter 3.				
	Data	Provide per Chapter 3.			
	CATV				
Security	IDS				
	ACS				
	ССТУ				
Acoustics					
Furnishings and	Tables and o	chairs, countertop microwave, refrigerator, coffee			
Equipment	machine, tel	evision, recycling containers.			
Special Requirements	Provide sepa	arate shower room for shift workers. Provide area for			
	recycling co	ntainers and vending machines.			
Adjacencies/Location	Locate near	Locate near personnel areas supported.			
within Facility					

## Table D-45 Museum – Break Room - Building Staff

	For use during project execution by the appropriate Service			
Occupancy	Staff	Staff		
	Other			
Min. net ft <sup>2</sup> (m <sup>2</sup> )				

### Table D-46 Museum – Elevators

Description / Usage       Elevators. Elevator meeting all IBC requirements at each floor.         Ceiling Height       8 ft. (2.4m) minimum.         Windows       Doors         Interior Construction / Built-In Equipment       Interior Construction / Built-In Equipment         Finishes       Walls         Stainless steel or plastic laminate panels.         Floor       Hard surface (stone/porcelain tile, etc.) or resilient. Continue adjacent space floor finish.	
Windows	
Doors       Interior Construction /         Interior Construction /       Built-In Equipment         Finishes       Walls       Stainless steel or plastic laminate panels.         Floor       Hard surface (stone/porcelain tile, etc.) or resilient.         Continue adjacent space floor finish.	
Interior Construction /         Built-In Equipment         Finishes       Walls         Stainless steel or plastic laminate panels.         Floor       Hard surface (stone/porcelain tile, etc.) or resilient.         Continue adjacent space floor finish.	
Built-In Equipment           Finishes         Walls         Stainless steel or plastic laminate panels.           Floor         Hard surface (stone/porcelain tile, etc.) or resilient.           Continue adjacent space floor finish.	
Built-In Equipment           Finishes         Walls         Stainless steel or plastic laminate panels.           Floor         Hard surface (stone/porcelain tile, etc.) or resilient.           Continue adjacent space floor finish.	
FinishesWallsStainless steel or plastic laminate panels.FloorHard surface (stone/porcelain tile, etc.) or resilient. Continue adjacent space floor finish.	
FloorHard surface (stone/porcelain tile, etc.) or resilient.Continue adjacent space floor finish.	
Continue adjacent space floor finish.	
Base Stainless steel.	
Ceiling Panels as offered by elevator manufacturer.	
Plumbing Provide per Chapter 3.	
HVAC Provide per Chapter 3.	
Fire Protection and Life Provide per Chapter 3.	
Safety	
Power Provide per Chapter 3.	
LightingProvide per Chapter 3 with the addition of 5 fc (50 lux) ambient.	
Communication Telephone Provide per Chapter 3.	
Data	
CATV	
Security IDS	
ACS	
ССТУ	
Acoustics	
Furnishings and	
Equipment	
Special Requirements	
Adjacencies/Location Lobby.	
within Facility	
For use during project execution by the appropriate Service	agency
Occupancy Staff Staff	
Other	
Min. net ft <sup>2</sup> (m <sup>2</sup> )	

Description / Usage	Elevator Machine Room.		
Ceiling Height	8 ft. (2.4m) clear minimum.		
Windows			
Doors			
Interior Construction /			
Built-In Equipment			
Finishes	Walls	Paint - eggshell/satin finish.	
	Floor	Sealed concrete.	
	Base	Resilient.	
	Ceiling	Exposed structure - paint.	
Plumbing	Ŭ Ŭ	· ·	
HVAC	Provide per	Chapter 3.	
Fire Protection and Life	Provide per		
Safety			
Power	Provide per	Chapter 3.	
Lighting	Provide per	Chapter 3.	
Communication	Telephone		
	Data		
	CATV		
Security	IDS		
	ACS		
	ссту		
Acoustics			
Furnishings and			
Equipment			
Special Requirements			
Adjacencies/Location	Adjacent to F	Adjacent to Elevator(s).	
within Facility	הטומטבות נס בובימנטונסן.		
	For use during project execution by the appropriate Service		
Occupancy	Staff		
	Other		
Min. net ft <sup>2</sup> (m <sup>2</sup> )			

### Table D-47 Museum – Elevator Machine Room

Description / Usage	Electrical Ro	oom. Room to house electrical panels and equipment.
Description / Osage		
Ceiling Height	8 ft. (2.4m) clear minimum.	
Windows		
Doors		
Interior Construction /		
Built-In Equipment		
Finishes	Walls	Paint - eggshell/satin finish.
	Floor	Sealed concrete.
	Base	Resilient.
	Ceiling	Exposed structure - paint.
Plumbing		·
HVAC	Provide per	Chapter 3.
Fire Protection and Life	Provide per	
Safety		
Power	Provide per	Chapter 3.
Lighting	Provide per	Chapter 3.
Communication	Telephone	
	Data	
	CATV	
Security	IDS	
	ACS	
	ССТУ	
Acoustics		
Furnishings and	1	
Equipment		
Special Requirements		
Adjacencies/Location	Mechanical I	room, Service entry, Facility maintenance office.
within Facility		
	For use dur	ing project execution by the appropriate Service
Occupancy	Staff	
	Other	
Min. net ft <sup>2</sup> (m <sup>2</sup> )		

### Table D-48 Museum – Electrical Room

Description (Hears	Talaaammuu	instigne/Conver Deem - Deem to house communications
Description / Usage	Telecommunications/Server Room. Room to house communications distribution.	
Ceiling Height	8 ft. (2.4m) c	lear minimum.
Windows		
Doors		
Interior Construction /		
Built-In Equipment		
Finishes	Walls	Paint - eggshell/satin finish.
	Floor	Sealed concrete.
	Base	Resilient.
	Ceiling	Exposed structure - paint.
Plumbing		
HVAC	Provide per (	Chapter 3.
Fire Protection and Life	Provide per (	Chapter 3.
Safety		
Power	Provide per (	Chapter 3.
Lighting	Provide per (	Chapter 3 with the addition of 50 fc (500 lux) per UFC 3-580
5 5	01, Telecommunications Building Cabling Systems Planning and	
	Design.	
Communication	Telephone	
	Data	
	CATV	
Security	IDS	
	ACS	
	ССТУ	
Acoustics		
Furnishings and		
Equipment		
Special Requirements		
Adjacencies/Location	ESS Closet	
within Facility		
		ng project execution by the appropriate Service agency
Occupancy	Staff	
	Other	
Min. net ft <sup>2</sup> (m <sup>2</sup> )		

### Table D-49 Museum – Telecom Room

Table D-50	Museum – ESS Closet
------------	---------------------

Description / Usage	Electronic S	ecurity Systems (ESS) Closet. Room to house	
Description / Usage		ecurity system equipment.	
Ceiling Height	8 ft. (2.4m) clear minimum		
Windows	0 II. (2.4III) C		
Doors			
Interior Construction /			
Built-In Equipment			
Finishes	Walls	Paint - eggshell/satin finish.	
	Floor	Sealed concrete.	
	Base	Resilient.	
	Ceiling	Exposed structure - paint.	
Plumbing			
HVAC	Provide per (	Chapter 3.	
Fire Protection and Life	Provide per (	Chapter 3.	
Safety			
Power	Provide per (	Chapter 3.	
Lighting	Provide per 0	Chapter 3.	
Communication	Telephone		
	Data		
	CATV		
Security	IDS	Provide per Chapter 3 & 4.	
	ACS	Provide per Chapter 3 & 4.	
	ссти	Provide per Chapter 3 & 4.	
Acoustics		· · ·	
Furnishings and			
Equipment			
Special Requirements			
Adjacencies/Location	Telecom Ro	om	
within Facility			
	For use during project execution by the appropriate Service		
Occupancy	Staff		
	Other		
Min. net ft <sup>2</sup> (m <sup>2</sup> )			

Description / Usage	Machanical	Rooms. Room housing HVAC equipment.
Description / Usage		Cooms. Room housing HVAC equipment.
Ceiling Height	8 ft. (2.4m) clear minimum	
Windows		
Doors		
Interior Construction /		
Built-In Equipment		
Finishes	Walls	Paint - eggshell/satin finish.
	Floor	Sealed concrete.
	Base	Resilient.
	Ceiling	Exposed - painted.
Plumbing	Provide per 0	
HVAC	Provide per 0	Chapter 3.
Fire Protection and Life	Provide per Chapter 3.	
Safety		
Power	Provide per Chapter 3.	
Lighting	Provide per 0	Chapter 3.
Communication	Telephone	
	Data	
	CATV	
Security	IDS	
	ACS	
	ССТУ	
Acoustics	-	
Furnishings and		
Equipment		
Special Requirements		
Adjacencies/Location	Electrical roo	om, Service entry, Facility Maintenance office.
within Facility		
	For use during project execution by the appropriate Service	
Occupancy	Staff	
	Other	
Min. net ft <sup>2</sup> (m <sup>2</sup> )		

### Table D-51 Museum – Mechanical Rooms

Description / Usage	Stairwells		
Description / Usage			
Ceiling Height	Exposed.		
Windows			
Doors	Fire-rated as	s required.	
Interior Construction / Built-In Equipment			
Finishes	Walls	Paint - eggshell/satin finish.	
	Floor	Resilient stair system (treads, risers, platforms, etc.).	
	Base	Resilient.	
	Ceiling	Exposed structure - paint.	
Plumbing			
Plumbing HVAC	Brovido por i	Chapter 2	
Fire Protection and Life	Provide per	-	
Safety	Provide per	Chapter 3.	
Power	Provide per	Chapter 3.	
Lighting	Provide per		
Communication	Telephone		
	Data		
Security	IDS		
	ACS		
	ссти		
Acoustics			
Furnishings and			
Equipment			
Special Requirements	Locate per L	ife Safety requirements. Consider use of monumental	
	stair in lobby	or public gathering space - finishes to continue or	
	complement	complement lobby finishes.	
Adjacencies/Location	Lobby, Public Gathering.		
within Facility			
	For use during project execution by the appropriate Service		
Occupancy	Staff		
	Other		
Min. net ft <sup>2</sup> (m <sup>2</sup> )			

### Table D-52 Museum – Stairwells

Description / Hears			
Description / Usage	Loading Dock(s). Area for shipping/receiving as well as building waste		
	removal.		
Ceiling Height	Varies.		
Windows			
Doors		. (2.4m) wide x 8 ft. (2.4m) high coiling overhead door.	
		Size may vary depending on objects entering the facility. Provide	
	personnel do	or.	
Interior Construction /			
Built-In Equipment			
Finishes	Walls	High Performance Architectural Coating (HIPAC). Service	
		corridors leading to loading dock to receive impact	
		resistant wallcovering wainscot (4 ft. (1.2m) high) with	
		HIPAC above wainscot.	
	Floor	Sealed concrete.	
	Base	None. Service corridors to receive resilient base.	
	Ceiling	Exposed structure - paint.	
Plumbing	Provide per (	Chapter 3. If restroom is required in this area by end user,	
	verify if shower is also required.		
HVAC	Provide per Chapter 3. If loading dock is enclosed, provide a unit heater or infrared heater at the entrance of the loading dock, and a vehicle exhaust removal system for trucks.		
Fire Protection and Life	Provide per Chapter 3.		
Safety			
Power	Provide per Chapter 3.		
Lighting	Provide per Chapter 3 with the additions of 10 fc (100 lux) and photocell		
	controlled exterior lights.		
Communication	Telephone		
	Data		
	CATV		
Security	IDS	Provide per Chapter 3 & 4.	
	ACS	Provide per Chapter 3 & 4.	
	ССТУ	Provide per Chapter 3 & 4.	
Acoustics			
Furnishings and			
Equipment			
Special Requirements	Lifts may be stored in this space. Optional: flash freezer for		
	decontamination.		
Adjacencies/Location	Service entry, Exhibit maintenance and collection storage/holding.		
within Facility	,,		
	1		

## Table D-53 Museum – Loading Dock(s)

	For use during project execution by the appropriate Service	
Occupancy	Staff	
	Other	
Min. net ft <sup>2</sup> (m <sup>2</sup> )		

Decemination / Hears	Chipping Q F	Desciving Coovers staging area for proting and upproting of
Description / Usage	Shipping & Receiving. Secure staging area for crating and uncrating of exhibits and objects.	
Cailing Haight	10 ft. (3.0m) clear minimum.	
Ceiling Height	10 11. (3.011)	
Windows		
Doors	```	vide x 8 ft. (2.4m) high rolling coil door. Size may vary
		n objects entering the facility.
Interior Construction /	Staff mailbox	Kes.
Built-In Equipment		
Finishes	Walls	Impact resistant wallcovering wainscot (4 ft. (1.2m) high), epoxy paint (eggshell/satin finish) above.
	Floor	Sealed concrete.
	Base	Resilient.
	Ceiling	Exposed structure - painted.
Plumbing	ĭ	,
	dry bulb and 50% RH for indoor design cooling conditions, and 68 deg F (20 deg C) dry bulb and 40% RH for indoor design heating conditions. Temperature and relative humidity operating ranges must be 70 deg F (21.1 deg C) to 74 deg F (23.3 deg C) and 45% RH to 53% RH for indoor cooling conditions, and 66 deg F (18.9 deg C) to 70 deg F (21.1 deg C) and 37% RH to 45% RH for indoor heating conditions.	
Fire Protection and Life Safety	Provide per Chapter 3.	
Power	Provide per Chapter 3 with the addition of cable reels.	
Lighting	Provide per Chapter 3 with the additions of SL, 5-25 fc (50 to 250 lux) ambient, 50 fc (500 lux) task, and bi-level or multi-level switching.	
Communication	Telephone	Provide per Chapter 3.
	Data	Provide per Chapter 3.
	CATV	
Security	IDS	Provide per Chapter 3 & 4.
	ACS	Provide per Chapter 3 & 4.
	ССТУ	Provide per Chapter 3 & 4.
Acoustics		
Furnishings and Equipment	Packing tables, stools, storage cabinets.	
Special Requirements		
Adjacencies/Location within Facility	Loading Dock	

# Table D-54 Museum – Shipping and Receiving

	For use during project execution by the appropriate Service	
Occupancy	Staff	
	Other	
Min. net ft <sup>2</sup> (m <sup>2</sup> )		

Description / Usage	Equipment S	Storage. Storage for forklift, pallet jacks, carts, etc.
Ceiling Height	10 ft. (3.0m) clear minimum.	
Windows		
Doors	Minimum 8 f	t. (2.4m) wide x 8 ft. (2.4m) high coiling overhead door.
Interior Construction /		
Built-In Equipment		
Finishes	Walls	Epoxy paint - eggshell/satin finish.
	Floor	Sealed concrete.
	Base	Resilient.
	Ceiling	Exposed structure - paint.
Plumbing		· · · · · ·
HVAC	Provide per	Chapter 3.
Fire Protection and Life	Provide per	Chapter 3.
Safety		
Power	Provide per	Chapter 3.
Lighting	Provide per	Chapter 3.
Communication	Telephone	
	Data	
	CATV	
Security	IDS	
	ACS	
	ссти	
Acoustics		
Furnishings and		
Equipment		
Special Requirements		
Adjacencies/Location	Loading doc	k.
within Facility	<b>U</b>	
	For use dur	ing project execution by the appropriate Service
Occupancy	Staff	
	Other	
Min. net ft <sup>2</sup> (m <sup>2</sup> )		

## Table D-55 Museum – Equipment Storage

This Page Intentionally Left Blank

### APPENDIX E HRF FUNCTIONAL DATA SHEETS

This appendix further identifies specific design needs for individual spaces within Historic Resource Facilities. Building design criteria are provided in a standard Functional Data Sheet (FDS) table format that generally follows the Uniformat II/Work Breakdown Structure (WBS). The Interior Construction/Built-In Equipment category includes anything physically attached or plumbed to the building such as counters, cabinets, casework, toilet accessories, window shades or blinds, and recessed projection screens. The Furnishings and Equipment category includes loose or moveable items such as desks, chairs, and shelving.

The Functional Data Sheets are presented as a guide for the designer, planner, or RFP preparer. It is intended that the information in them are the minimum requirements for the respective rooms and spaces. These minimum requirements apply in addition to all other requirements of this FC and other referenced documents. In the event of a mutually exclusive conflict or where both requirements cannot be satisfied, the Functional Data Sheets take precedence. However, if in the best judgment of the designer, a more restrictive requirement is appropriate, the more restrictive requirement may be applied after consulting with the user. Note that blank spaces found in the Functional Data Sheets indicate building components or systems should follow standard guidance per UFC 1-200-01, *General Building Requirements*.

Description / Hoose	Analysian & Library, Library, Conservation		
Description / Usage	Archives & Library - Unclassified Research Room. General research		
	space where the public can review unclassified archive and library collections.		
Ceiling Height	9 ft. (2.7m) minimum.		
Windows			
Doors			
Interior Construction /			
Built-In Equipment			
Finishes	Walls	Paint- eggshell/satin finish.	
	Floor	Resilient.	
	Base	Resilient.	
	Ceiling	ACT.	
Plumbing			
HVAC	Provide per Chapter 3. Critical area. Design to 70 deg F (21.1 deg C)		
	dry bulb and 50% RH for indoor design cooling conditions, and 68 deg F		
	(20 deg C) d	20 deg C) dry bulb and 40% RH for indoor design heating conditions.	
	Temperature and relative humidity operating ranges must be 68 deg F (20 deg C) to 72 deg F (22.2 deg C) and 45% RH to 53% RH for indoor cooling conditions, and 66 deg F (18.9 deg C) to 70 deg F (21.1 deg C) and 37% RH to 45% RH for indoor heating conditions.		
Fire Protection and Life	Provide per Chapter 3 & 4.		
Safety			
Power	Provide per Chapter 3.		
Lighting	Provide per Chapter 3 with the addition of SL, 5 fc (50 lux) ambient and		
	50 fc (500 lux) task, multi-level switching, and occupancy sensors.		
Communication	Telephone	Provide per Chapter 3.	
	Data	Provide per Chapter 3.	
	CATV		
Security	IDS	Provide per Chapter 3 & 4.	
	ACS	Provide per Chapter 3 & 4.	
	CCTV	Provide per Chapter 3 & 4.	
Acoustics			
Furnishings and	Work tables	chairs, task lighting, microform readers, shelving as	
Equipment	required.		
	This space can be shared by Archives & Library. Note that some		
Special Requirements	microform readers are floor mounted and require a significant footprint.		
		aders are noor mounted and require a significant footprint.	
Adiogonolog/Logation	Libron, De-	triated Bassarahi Arahivas Administrativa Casasa	
Adjacencies/Location	Library - Restricted Research; Archives - Administrative Spaces.		
within Facility			

	For use during project execution by the appropriate Service agency	
Occupancy	Staff	
	Other	
Min. net ft <sup>2</sup> (m <sup>2</sup> )		

Description / Usage	Archivos P	eception Area
Description / Usage	AICHIVES - K	
Ceiling Height	8 ft. (2.4m) minimum.	
Windows	Provide, if po	ossible, for views and daylighting.
Doors		
Interior Construction /		
Built-In Equipment		
Finishes	Walls	Paint - eggshell/satin finish.
	Floor	Carpet tile.
	Base	Resilient.
	Ceiling	ACT.
Plumbing		
HVAC	Provide per (	Chapter 3.
Fire Protection and Life	Provide per (	Chapter 3.
Safety		
Power	Provide per Chapter 3.	
Lighting	Provide per Chapter 3 with the addition of an avg. of 50 fc (500 lux)	
	ambient and daylighting with dimmable controls.	
Communication	Telephone         Provide per Chapter 3.	
	Data	Provide per Chapter 3.
	CATV Provide per Chapter 3.	
Security	IDS	Provide per Chapter 3 & 4.
	ACS	Provide per Chapter 3 & 4.
	ССТУ	Provide per Chapter 3 & 4.
Acoustics		
Furnishings and	Reception workstation, side chairs for waiting, file cabinets and storage	
Equipment	as required. May include personal lockers for storage of visitor items.	
Special Requirements	Visitor perso	nal effects must be collected/stored. Provide area for
		equired. Provide window between Reception and Archives
	and Library - Unclassified Research Room.	
Adjacencies/Location	Archives - Offices, Archives - Research areas.	
within Facility		
,	For use during project execution by the appropriate Service agency	
Occupancy	Staff	
	Other	
Min. net ft <sup>2</sup> (m <sup>2</sup> )		

Description / Usaga	Archives Of	fice Space. To include conference space, if required	
Description / Usage	Archives - Or	fice Space. To include conference space, if required.	
Ceiling Height	8 ft. (2.4m) minimum.		
Windows	Provide, if po	ssible, for views and daylighting.	
Doors	· ·		
Interior Construction /			
Built-In Equipment			
Finishes	Walls	Paint - eggshell/satin finish.	
	Floor	Carpet tile.	
	Base	Resilient.	
	Ceiling	ACT.	
Plumbing			
HVAC	Provide per C	Chapter 3.	
Fire Protection and Life	Provide per C	Chapter 3.	
Safety			
Power	Provide per Chapter 3.		
Lighting	Provide per Chapter 3.		
Communication	Telephone         Provide per Chapter 3.		
	Data	Provide per Chapter 3.	
	CATV		
Security	IDS		
	ACS		
	ССТУ		
Acoustics			
Furnishings and	Workstations	, ergonomic task chairs, task lighting, side chairs, filing and	
Equipment	storage.		
Special Requirements	Centrally locate within Archives area. Include space for required copier,		
	printers, scar	ners and any common storage requirements. Provide	
	private office	space for supervisors to meet FOIA requirements.	
Adjacencies/Location	Archives - Storage areas, Archives - Reception Area, Archives -		
within Facility	Research areas.		
	For use during project execution by the appropriate Service agency		
Occupancy	Staff		
	Other		
Min. net ft <sup>2</sup> (m <sup>2</sup> )			

# Table E-3 HRF – Archives – Office Space

Table E-4	HRF –	Archives -	Break Room
-----------	-------	------------	------------

Description / Usage	Archives - Br	eak Room
Description / Usage		
Ceiling Height	8 ft. (2.4m) minimum.	
Windows	Provide, if po	ssible, for views and daylighting.
Doors		
Interior Construction /	Casework wit	h base/wall cabinets.
Built-In Equipment		
Finishes	Walls	Paint - eggshell/satin finish.
	Floor	Resilient.
	Base	Resilient.
	Ceiling	ACT.
Plumbing		Chapter 3. Provide a stainless steel sink with hot and cold
		and a cleanout. Provide a water connection for icemaker
	at refrigerato	r.
HVAC	Provide per C	Chapter 3.
Fire Protection and Life	Provide per Chapter 3.	
Safety		
Power	Provide per Chapter 3.	
Lighting	Provide per Chapter 3 with addition of daylighting and dimming controls.	
Communication	TelephoneProvide per Chapter 3.	
	Data	Provide per Chapter 3.
	CATV	
Security	IDS	
	ACS	
	ССТУ	
Acoustics		
Furnishings and	Tables and chairs, countertop microwave, refrigerator, coffee machine,	
Equipment	recycling containers.	
Special Requirements	Provide area for recycling containers.	
Adjacencies/Location	Archives Office spaces.	
within Facility		
	For use during project execution by the appropriate Service agency	
Occupancy	Staff	
	Other	
Min. net ft <sup>2</sup> (m <sup>2</sup> )		

Description / Usage	Archivor Cl	assified Pasaarah . Tan Sacrat research space where the	
Description / Usage	Archives - Classified Research. Top Secret research space where the classified documents can be viewed.		
Ceiling Height	9 ft. (2.7m) minimum.		
Windows			
Doors			
Interior Construction /			
Built-In Equipment			
Finishes	Walls	Paint - eggshell/satin finish.	
	Floor	Resilient.	
	Base	Resilient.	
	Ceiling	ACT.	
Plumbing			
HVAC	Provide per Chapter 3. Critical area. Design to 72 deg F (22.2 deg C) dry bulb and 50% RH for indoor design cooling conditions, and 68 deg F (20 deg C) dry bulb and 40% RH for indoor design heating conditions. Temperature and relative humidity operating ranges must be 70 deg F (21.1 deg C) to 74 deg F (23.3 deg C) and 45% RH to 53% RH for indoor cooling conditions, and 66 deg F (18.9 deg C) to 70 deg F (21.1 deg C) and 37% RH to 45% RH for indoor heating conditions.		
Fire Protection and Life Safety	Provide per Chapter 3 & 4.		
Power	Provide per Chapter 3.		
Lighting	Provide per Chapter 3 with the additions of SL, 15 fc (150 lux) ambient, 30 fc (300 lux) task, and bi-level or multi-level switching.		
Communication	Telephone         Provide per Chapter 3.		
	DataProvide per Chapter 3 with the addition of SIPRNET. Coordinate with the Certified Tempest Technical Authority (CTTA).		
	CATV		
Security	IDS Provide per Chapter 3 & 4.		
	ACS	Provide per Chapter 3 & 4.	
	ссти	No cameras allowed within space.	
Acoustics		· · · · · · · · · · · · · · · · · · ·	
Furnishings and	Storage cabinets and shelving, as required. Work tables, chairs.		
Equipment	Microform readers.		
Special Requirements	Top Secret space - locate within boundaries of Top Secret/Open Storage area. Provide SIPRnet. Provide in accordance with SECNAV M- 5510.36, Department of the Navy Information Security Program.		
Adjacencies/Location within Facility	Near Archives - Admin. Space.		

	For use during project execution by the appropriate Service agency	
Occupancy	Staff	
	Other	
Min. net ft <sup>2</sup> (m <sup>2</sup> )		

Table E-6	HRF –	Archives -	Declassification
-----------	-------	------------	------------------

Description / Usage	Archivos - Do	pelassification Room. Classified workspace for team review	
Description / Usage	Archives - Declassification Room. Classified workspace for team review of documents to determine classification status.		
Coiling Hoight			
Ceiling Height	8 ft. (2.4m) minimum.		
Windows	Provide, if po	ssible, for views and daylighting.	
Doors			
Interior Construction /			
Built-In Equipment			
Finishes	Walls	Paint - eggshell/satin finish.	
	Floor	Resilient.	
	Base	Resilient.	
	Ceiling	ACT.	
Plumbing			
HVAC	Provide per Chapter 3. Critical area. Design to 72 deg F (22.2 deg C) dry bulb and 50% RH for indoor design cooling conditions, and 68 deg F (20 deg C) dry bulb and 40% RH for indoor design heating conditions. Temperature and relative humidity operating ranges must be 70 deg F (21.1 deg C) to 74 deg F (23.3 deg C) and 45% RH to 53% RH for indoor cooling conditions, and 66 deg F (18.9 deg C) to 70 deg F (21.1 deg C) and 37% RH to 45% RH for indoor heating conditions.		
Fire Protection and Life Safety	Provide per Chapter 3 & 4.		
Power	Provide per Chapter 3.		
Lighting	Provide per Chapter 3 with the additions of SL, 15 fc (150 lux) ambient, 50 fc (500 lux) task, and bi-level or multi-level switching.		
Communication	Telephone Provide per Chapter 3.		
	Data	Provide per Chapter 3.	
	CATV		
Security	IDS Provide per Chapter 3 & 4.		
	ACS Provide per Chapter 3 & 4.		
	CCTV         No cameras allowed within space.		
Acoustics			
Furnishings and Equipment	Workstations	, ergonomic task chairs, task lighting, microform readers.	
Special Requirements	Locate within boundaries of Top Secret/Open Storage area.		
Adjacencies/Location within Facility	Near Archives - Storage Areas.		

	For use during project execution by the appropriate Service agency	
Occupancy	Staff	
	Other	
Min. net ft <sup>2</sup> (m <sup>2</sup> )		

Description / Usage	Archives - Classified Cold Storage. Space for storage of classified archives to include negatives, photos, motion picture, micorforms and	
	audio recordi	ng items.
Ceiling Height	9 ft. (2.7m) minimum.	
Windows		
Doors		
Interior Construction /	Hiah density	mobile storage, as required.
Built-In Equipment	<u> </u>	
Finishes	Walls	Paint - eggshell/satin finish.
	Floor	Concrete with epoxy coating. Provide per Chapter 4.
	Base	Resilient.
	Ceiling	Exposed structure - paint.
Plumbing		
HVAC	Provide per Ch	napter 3. Critical area. For storage of color photos, design to 34
		C) dry bulb and 35% RH for indoor design cooling and indoor
		conditions. Temperature and relative humidity operating ranges
		g F (0 deg C) to 36 deg F (2.2 deg C) and 32% RH to 38% RH for
	indoor cooling	and heating conditions. For storage of color motion picture film,
	design to 38 de	eg F (3.3 deg C) and 30% RH for indoor design cooling and indoor
		conditions. Temperature and relative humidity operating ranges
		g F (2.2 deg C) to 40 deg F (4.4 deg C) and 27% RH to 33% RH
		ing and heating conditions. For storage of black and white motion
		d audio recording items, design to 52 deg F (11.1 deg C) and 30%
		design cooling and indoor design heating conditions. Temperature
		midity operating ranges must be 50 deg F (10 deg C) to 54 deg F nd 27% RH to 33% RH for indoor cooling and heating conditions.
		Il be working on color photos and color motion picture film, provide
		for these items to acclimate prior to personnel handling them.
	-	area for color photos to 55 deg F (12.8 deg C) and 35% RH for
		cooling and indoor design heating conditions. Temperature and
	-	ty operating ranges must be 53 deg F (11.7 deg C) to 57 deg F
		nd 32% RH to 38% RH for indoor cooling and heating conditions.
	Design holding	area for color motion picture film to 50 deg F (10 deg C) and
	30% RH for ind	door design cooling and indoor design heating conditions.
		and relative humidity operating ranges must be 48 deg F (8.9 deg
	, ,	(11.1 deg C) and 27% RH to 33% RH for indoor cooling and
	-	ons. For storage of black and white photos, negatives, and slides,
	-	eg F (16.7 deg C) dry bulb and 35% RH for indoor design cooling
		sign heating conditions. Temperature and relative humidity
		es must be 60 deg F (15.6 deg C) to 64 deg F (17.8 deg C) and
		% RH for indoor cooling and heating conditions. Verify and user if microclimate/microenvironment is desired and/or
	recommended to satisfy these conditions.	
	Ļ	

# Table E-7 HRF - Archives - Classified Cold Storage

Fire Protection and Life Safety	Provide per Chapter 3 & 4.	
Power	Provide per C	Chapter 3. Coordinate requirements for Emergency Power.
Lighting	•	Chapter 3 with the addition of SL, 5 fc (50 lux) ambient and () task, multi-level switching, and occupancy sensors.
Communication	Telephone	
	Data	
	CATV	
Security	IDS Provide per Chapter 3 & 4.	
	ACS	Provide per Chapter 3 & 4.
	ССТУ	Provide per Chapter 3 & 4.
Acoustics		
Furnishings and	Storage cabinets/shelves - consider use of wire shelving to promote air	
Equipment	circulation and inhibit condensation. Microform storage cabinets with 6 inch (152mm) drawers.	
Special Requirements	Restricted access.	
Adjacencies/Location within Facility	Archives - Classified Storage, Archives - Unclassified Cold Storage.	
	For use during project execution by the appropriate Service agency	
Occupancy	Staff	
	Other	
Min. net ft <sup>2</sup> (m <sup>2</sup> )		

Description / Usage		nclassified Cold Storage. Space for storage of unclassified
	archives to include negatives, photos, motion picture, microforms and audio recording items.	
Ceiling Height	9 ft. (2.7m) clear minimum.	
Windows		
Doors		
Interior Construction /	Hiah density	mobile shelving, as required.
Built-In Equipment	3	3,
Finishes	Walls	Paint - eggshell/satin finish.
	Floor	Concrete with epoxy coating. Provide per Chapter 4.
	Base	Resilient.
	Ceiling	Exposed structure - paint.
Plumbing		
HVAC	deg F (1.1 deg design heating must be 32 de indoor cooling design to 38 d design heating must be 36 de for indoor cool picture film and RH for indoor cool picture film and RH for indoor de and relative hu (12.2 deg C) a If personnel wi a holding area Design holding indoor design relative humidi (13.9 deg C) a Design holding 30% RH for ind Temperature a C) to 52 deg F heating conditi design to 62 d and indoor design 32% RH to 38° coordinate with	hapter 3. Critical area. For storage of color photos, design to 34 (C) dry bulb and 35% RH for indoor design cooling and indoor (conditions. Temperature and relative humidity operating ranges g F (0 deg C) to 36 deg F (2.2 deg C) and 32% RH to 38% RH for and heating conditions. For storage of color motion picture film, eg F (3.3 deg C) and 30% RH for indoor design cooling and indoor (conditions. Temperature and relative humidity operating ranges g F (2.2 deg C) to 40 deg F (4.4 deg C) and 27% RH to 33% RH ing and heating conditions. For storage of black and white motion d audio recording items, design to 52 deg F (11.1 deg C) and 30% design cooling and indoor design cooling and indoor design heating conditions. Temperature urmidity operating ranges must be 50 deg F (10 deg C) to 54 deg F nd 27% RH to 33% RH for indoor cooling and heating conditions. Ill be working on color photos and color motion picture film, provide for these items to acclimate prior to personnel handling them. g area for color photos to 55 deg F (11.7 deg C) and 35% RH for adays RH for indoor cooling and heating conditions. Temperature and ty operating ranges must be 53 deg F (11.7 deg C) to 57 deg F ind 32% RH to 38% RH for indoor cooling and heating conditions. and relative humidity operating ranges must be 50 deg F (10 deg C) and door design neating conditions. Temperature and ty operating ranges must be 53 deg F (11.7 deg C) and 35% RH for indoor cooling and heating conditions. Temperature and the advect for motion picture film to 50 deg F (10 deg C) and door design cooling and indoor design heating conditions. Temperature and relative humidity operating ranges must be 48 deg F (8.9 deg f (11.1 deg C) and 27% RH to 33% RH for indoor cooling and indoor design cooling and indoor design neating conditions. Temperature and relative humidity uses must be 60 deg F (15.6 deg C) to 64 deg F (17.8 deg C) and % RH for indoor cooling and heating conditions. Verify and n user if microclimate/microenvironment is desired and/or to satisfy these condit

# Table E-8 HRF – Archives - Unclassified Cold Storage

Fire Protection and Life Safety	Provide per Chapter 3 & 4.	
Power	Provide per 0	Chapter 3.
Lighting	Provide per Chapter 3 with the addition of SL, 5 fc (50 lux) ambient and 30 fc (300 lux) task, multi-level switching, and occupancy sensors.	
Communication	Telephone	
	Data	
	CATV	
Security	IDS	Provide per Chapter 3 & 4.
	ACS	Provide per Chapter 3 & 4.
	ССТУ	Provide per Chapter 3 & 4.
Acoustics		
Furnishings and Equipment	Storage cabinets and shelving, as required. Microform storage cabinets with 6 inch (152mm) drawers - to support Library & Archives. Consider use of wire shelving to promote air circulation and inhibit condensation.	
Special Requirements	Restricted access.	
Adjacencies/Location within Facility	Archives - Classified Cold Storage, Archives - Unclassified Storage	
	For use during project execution by the appropriate Service agency	
Occupancy	Staff	
	Other	
Min. net ft <sup>2</sup> (m <sup>2</sup> )		

Description / Usage	Archivos - Ur	polassified Storago
Description / Usage	Archives - Unclassified Storage.	
Ceiling Height	10 ft. (3.0m) minimum.	
Windows		
Doors	Oversize - Pair 3 ft 6 inch (1.0m) wide x 8 ft. (2.4m) high.	
Interior Construction /	High-density mobile shelving.	
Built-In Equipment		
Finishes	Walls	Paint - eggshell/satin finish.
	Floor	Concrete with epoxy coating. Provide per Chapter 4.
	Base	Resilient.
	Ceiling	Exposed structure - paint.
Plumbing		
HVAC	Provide per Chapter 3. Critical area. Design to 70 deg F (21.1 deg C) dry bulb and 45% RH for indoor design cooling conditions, and 68 deg F (20 deg C) dry bulb and 40% RH for indoor design heating conditions. Temperature and relative humidity operating ranges must be 68 deg F (20 deg C) to 72 deg F (22.2 deg C) and 40% RH to 50% RH for indoor cooling conditions, and 66 deg F (18.9 deg C) to 70 deg F (21.1 deg C) and 37% RH to 45% RH for indoor heating conditions.	
Fire Protection and Life Safety	Provide per C	Chapter 3.
Power	Provide per Chapter 3.	
Lighting	Provide per Chapter 3 with the addition of SL, 15 fc (150 lux) ambient and 30 fc (300 lux) task, multi-level switching.	
Communication	Telephone	Provide per Chapter 3.
	Data	Provide per Chapter 3.
	CATV	
Security	IDS	Provide per Chapter 3 & 4.
	ACS	Provide per Chapter 3 & 4.
	ССТУ	Provide per Chapter 3 & 4.
Acoustics	I	
Furnishings and Equipment	Work table, chairs, oversize cases, map files/cases, microform readers.	
Special Requirements	Note that some microform readers are floor mounted and require a significant footprint.	
Adjacencies/Location within Facility	Archives - Classified Processing; Archives - Classified Storage.	

# Table E-9 HRF – Archives – Unclassified Storage

	For use during project execution by the appropriate Service agency	
Occupancy	Staff	
	Other	
Min. net ft <sup>2</sup> (m <sup>2</sup> )		

Description / Usage	Archives - Cla	assified Storage. Top Secret/Open Storage space.	
Ceiling Height	10 ft. (3.0m) minimum.		
Windows			
Doors	Oversize - Pa	air 3 ft 6 inch (1.0m) wide x 8 ft. (2.4m) high.	
Interior Construction /	High-density	mobile shelving.	
Built-In Equipment			
Finishes	Walls	Paint - eggshell/satin finish.	
	Floor	Concrete with epoxy coating. Provide per Chapter 4.	
	Base	Resilient.	
	Ceiling	Exposed structure - paint.	
Plumbing			
HVAC	Provide per Chapter 3. Critical area. Design to 70 deg F (21.1 deg C) dry bulb and 45% RH for indoor design cooling conditions, and 68 deg F (20 deg C) dry bulb and 40% RH for indoor design heating conditions. Temperature and relative humidity operating ranges must be 68 deg F (20 deg C) to 72 deg F (22.2 deg C) and 40% RH to 50% RH for indoor cooling conditions, and 66 deg F (18.9 deg C) to 70 deg F (21.1 deg C) and 37% RH to 45% RH for indoor heating conditions.		
Fire Protection and Life Safety	Provide per Chapter 3 & 4.		
Power	Provide per Chapter 3.		
Lighting	Provide per Chapter 3 with the additions of SL, 15 fc (150 lux) ambient, 30 fc (300 lux) task, and bi-level or multi-level switching.		
Communication	Telephone	Provide per Chapter 3.	
	Data	Provide per Chapter 3 with the addition of SIPRNET. Coordinate with the Certified Tempest Technical Authority (CTTA).	
	CATV		
Security	IDS	Provide per Chapter 3 & 4.	
	ACS	Provide per Chapter 3 & 4.	
	ССТУ	No cameras allowed withn space.	
Acoustics			
Furnishings and	Storage cabi	nets and shelving, as required. Map files. Oversize	
Equipment	shelving.		
Special Requirements	Locate within Top Secret/Open Storage area. Provide in accordance with SECNAV M-5510.36, Department of the Navy Information Security Program.		
Adjacencies/Location within Facility	Archives - Unclassified Storage; near Archives - Admin. Area.		

# Table E-10 HRF – Archives – Classified Storage

	For use during project execution by the appropriate Service agency	
Occupancy	Staff	
	Other	
Min. net ft <sup>2</sup> (m <sup>2</sup> )		

Table E-11 HR	F – Archives –	Secure Space
---------------	----------------	--------------

Description / Usage	Archivos - Sc	ecure Space. Compartmented space to provide higher level	
Description / Usage	of security storage.		
Cailing Llaight	-		
Ceiling Height	8 ft. (2.4m) m	immum.	
Windows			
Doors			
Interior Construction /			
Built-In Equipment			
Finishes	Walls	Paint - eggshell/satin finish.	
	Floor	Concrete with epoxy coating. Provide per Chapter 4.	
	Base	Resilient.	
	Ceiling	Painted GWB - eggshell/satin finish.	
Plumbing			
	Provide per Chapter 3. Critical area. Design to 70 deg F (21.1 deg C) dry bulb and 45% RH for indoor design cooling conditions, and 68 deg F (20 deg C) dry bulb and 40% RH for indoor design heating conditions. Temperature and relative humidity operating ranges must be 68 deg F (20 deg C) to 72 deg F (22.2 deg C) and 40% RH to 50% RH for indoor cooling conditions, and 66 deg F (18.9 deg C) to 70 deg F (21.1 deg C) and 37% RH to 45% RH for indoor heating conditions.		
Fire Protection and Life Safety	Provide per (	Chapter 3 & 4.	
Power	Provide per 0	Provide per Chapter 3.	
Lighting	Provide per Chapter 3 with the additions of SL, 15 fc (150 lux) ambient, 50 fc (500 lux) task, and bi-level or multi-level switching.		
Communication	Telephone         Provide per Chapter 3.		
	Data CATV	Provide per Chapters 3 and 4 with the addition of SIPRNET and JWICS. Coordinate with the Certified Tempest Technical Authority (CTTA).	
Security	IDS	Provide per Chapter 3 & 4.	
	ACS	Provide per Chapter 3 & 4.	
	CCTV	No cameras allowed within space.	
Acoustics			
Furnishings and Equipment	Work tables, chairs, storage cabinets and shelving as required.		
Special Requirements	Refer to UFC 4-010-05, Sensitive Compartmented Information Facilities Planning, Design, and Construction, JWICS		
Adjacencies/Location within Facility	Locate within Top Secret/Open Storage area, Locate within Archives - Classified Storage.		

	For use during project execution by the appropriate Service agency	
Occupancy	Staff	
	Other	
Min. net ft <sup>2</sup> (m <sup>2</sup> )		

Description / Usage	Archives C	lassified Processing. Space where archives are reviewed
Description / Usage	and classification status is determined for storage.	
Cailing Haight	10 ft. (3.0m) minimum.	
Ceiling Height Windows		
		pair 2 ft $G$ in ab (1 0m) wide x 8 ft (2 4m) bigh
Doors	Oversize - P	air 3 ft 6 inch (1.0m) wide x 8 ft. (2.4m) high.
Interior Construction /		
Built-In Equipment Finishes	Walls	Paint - eggshell/satin finish.
Finishes	Floor	
	Base	Concrete with epoxy coating. Provide per Chapter 4. Resilient.
Diversities a	Ceiling	Exposed structure - paint.
Plumbing HVAC	<b>D</b>	Chapter 3. Critical area. Design to 68 deg F (20 deg C) dry
	bulb and 45% RH for indoor design cooling conditions, and 68 deg F (20 deg C) dry bulb and 40% RH for indoor design heating conditions. Temperature and relative humidity operating ranges must be 66 deg F (18.9 deg C) to 70 deg F (21.1 deg C) and 40% RH to 50% RH for indoor cooling conditions, and 66 deg F (18.9 deg C) to 70 deg F (21.1 deg C) and 37% RH to 45% RH for indoor heating conditions.	
Fire Protection and Life Safety	Provide per Chapter 3 & 4.	
Power	Provide per	Chapter 3.
Lighting	Provide per Chapter 3 with the additions of SL, 5 fc (50 lux) ambient, 50 fc (500 lux) task, and bi-level or multi-level switching.	
Communication	Telephone	
Communication	Data	
Sacurity	IDS	Provide per Chapter 3 & 4.
Security	ACS	· · · ·
		Provide per Chapter 3 & 4. No cameras allowed within space.
Acquation	ССТУ	nio cameras anoweu within space.
Acoustics		ata da sakakina ang manina d
Furnishings and	VVORK TABLES	, stools, shelving as required.
Equipment	1 1 11	
Special Requirements	Locate within boundaries of Top Secret/Open Storage area. Strict supervision and restricted access.	
Adjacencies/Location	Archives - Classified Receiving; Archives - Decontamination; Archives -	
within Facility	Storage Areas.	
0		ing project execution by the appropriate Service agency
Occupancy	Staff	
	Other	
Min. net ft <sup>2</sup> (m <sup>2</sup> )		

Table E-13 HRF – Archives - Decontaminati	on Room
---	---------

	Angleinge D	operation in the Deeres Observities I are set for instations of	
Description / Usage		Archives - Decontamination Room. Classified space for isolation of	
	incoming archival materials which may contain mold and/or pest		
	infestation.		
Ceiling Height	10 ft. (3.0m)	minimum.	
Windows			
Doors	Oversize - Pa	air 3 ft 6 inch (1.0m) wide x 8 ft. (2.4m) high.	
Interior Construction /			
Built-In Equipment			
Finishes	Walls	Paint - eggshell/satin finish.	
	Floor	Concrete with epoxy coating. Provide per Chapter 4.	
	Base	Resilient.	
	Ceiling	Exposed structure - paint.	
Plumbing		· · · · ·	
HVAC	Provide per (	Chapter 3.	
Fire Protection and Life	Provide per (	Provide per Chapter 3 & 4.	
Safety			
Power	Provide per (	Provide per Chapter 3 with the addition of cable reels.	
Lighting	Provide per (	Chapter 3 with the additions of SL, 5 - 25 fc (50 to 250 lux)	
	ambient, 50 fc (500 lux) task, bi-level or multi-level switching. and		
	occupancy s	occupancy sensors.	
Communication	Telephone	Provide per Chapter 3.	
	Data	Provide per Chapter 3.	
	CATV		
Security	IDS	Provide per Chapter 3 & 4.	
	ACS	Provide per Chapter 3 & 4.	
	ССТУ	No cameras allowed within space.	
Acoustics			
Furnishings and	Large work ta	Large work tables, stools, hazardous material containers, as required.	
Equipment			
Special Requirements	Locate within	Locate within boundaries of Top Secret/Open Storage area. Strict	
		supervision and restricted access.	
Adjacencies/Location		Archives - Classified Receiving; Archives - Classified Processing.	
within Facility			
,	For use duri	For use during project execution by the appropriate Service agency	
Occupancy	Staff		
	Other		
Min. net ft <sup>2</sup> (m <sup>2</sup> )			

	A mate is see . OI	
Description / Usage	Archives - Classified Receiving. Top Secret/Open Storage. Receiving	
	and processing area for classified materials.	
Ceiling Height	10 ft. (3.0m)	minimum.
Windows		
Doors	Oversize - Pa	air 3 ft 6 inch (1.0m) wide x 8 ft. (2.4m) high.
Interior Construction /		
Built-In Equipment		
Finishes	Walls	Paint - eggshell/satin finish.
	Floor	Concrete with epoxy coating. Provide per Chapter 4.
	Base	Resilient.
	Ceiling	Exposed structure - paint.
Plumbing		
HVAC	Provide per Chapter 3. Critical area. Design to 68 deg F (20 deg C) dry bulb and 45% RH for indoor design cooling conditions, and 68 deg F (20 deg C) dry bulb and 40% RH for indoor design heating conditions. Temperature and relative humidity operating ranges must be 66 deg F (18.9 deg C) to 70 deg F (21.1 deg C) and 40% RH to 50% RH for indoor cooling conditions, and 66 deg F (18.9 deg C) to 70 deg F (21.1 deg C) and 37% RH to 45% RH for indoor heating conditions.	
Fire Protection and Life	Provide per C	Chapter 3 & 4.
Safety Power	Brovido por (	Chapter 2
	Provide per Chapter 3. Provide per Chapter 3 with the additions of SL, 5 fc (50 lux) ambient,	
Lighting		() task, and bi-level or multi-level switching.
Communication	,	
Communication	Telephone	
	Data	
	CATV	
Security	IDS	Provide per Chapter 3 & 4.
	ACS	Provide per Chapter 3 & 4.
	CCTV	No cameras allowed within space.
Acoustics		
Furnishings and	Work tables, ergonomic task chairs, side chairs, book trucks/carts,	
Equipment	shelving, microform readers.	
Special Requirements	Locate within boundaries of Top Secret/Open Storage area. Strict supervision and restricted access.	
Adjacencies/Location	Archives - Classified Processing, Archives - Unclassified Storage,	
within Facility	Archives - Decontamination Room, Loading Dock.	

# Table E-14 HRF – Archives - Classified Receiving

	For use during project execution by the appropriate Service agency	
Occupancy	Staff	
	Other	
Min. net ft <sup>2</sup> (m <sup>2</sup> )		

# Table E-15 HRF – Library – Office Space

Description / Usage	Library - Offic	ce Space
Ceiling Height	8 ft. (2.4m) minimum.	
Windows	Provide, if po	ssible, for views and daylighting.
Doors		
Interior Construction /		
Built-In Equipment		
Finishes	Walls	Paint - eggshell/satin finish.
	Floor	Carpet tile.
	Base	Resilient.
	Ceiling	ACT.
Plumbing		
HVAC	Provide per 0	Chapter 3.
Fire Protection and Life	Provide per 0	Chapter 3.
Safety		
Power	Provide per Chapter 3.	
Lighting	Provide per Chapter 3.	
Communication	Telephone	Provide per Chapter 3.
	Data	Provide per Chapter 3.
	CATV	
Security	IDS	
	ACS	
	ССТУ	
Acoustics		
Furnishings and	Desks/workstations, ergonomic task chairs, task lighting, file and	
Equipment	storage cabinets, shelving.	
Special Requirements	Provide area for copier and printers. Cataloging offices require larger	
	space to accommodate equipment (carts, tables).	
Adjacencies/Location	Library - Book Stacks, Library - Reference/Circulation, Library - Reading	
within Facility	Rooms for supervision.	
	For use during project execution by the appropriate Service agency	
Occupancy	Staff	
	Other	
Min. net ft <sup>2</sup> (m <sup>2</sup> )		

Description / Usage	Library - Pof	erence/Circulation Desk. Main point of customer service	
Description / Usage	interaction. Includes check-out area.		
Ceiling Height	10 ft. (3.0m) minimum.		
Windows	Provide, if possible, for views and daylighting.		
Doors			
Interior Construction /	Tackboards.		
Built-In Equipment			
Finishes	Walls	Paint - eggshell/satin finish.	
	Floor	Carpet tile.	
	Base	Resilient.	
	Ceiling	ACT.	
Plumbing			
HVAC	Provide per (	Chapter 3. Critical area. Design to 68 deg F (20 deg C) dry	
		6 RH for indoor design cooling conditions, and 68 deg F (20	
		ulb and 40% RH for indoor design heating conditions.	
	• • •	and relative humidity operating ranges must be 66 deg F	
		to 70 deg F (21.1 deg C) and 40% RH to 45% RH for	
	indoor coolin	g conditions, and 66 deg F (18.9 deg C) to 70 deg F (21.1	
	deg C) and 3	37% RH to 45% RH for indoor heating conditions.	
Fire Protection and Life	Provide per (	Chapter 3 & 4.	
Safety			
Power	Provide per Chapter 3.		
Lighting	Provide per Chapter 3 with the addition of 5 fc ( 50 lux) ambient, 50 fc		
	(500 lux) task, daylighting with dimmability, and occupancy sensors.		
Communication	Telephone	Provide per Chapter 3.	
	Data	Provide per Chapter 3.	
	CATV		
Security	IDS	Provide per Chapter 3 & 4.	
	ACS	Provide per Chapter 3 & 4.	
	CCTV	Provide per Chapter 3 & 4.	
Acoustics			
Furnishings and	Circulation d	esk components, book carts/trucks, work tables, chairs	
Equipment	Circulation desk components, book carts/trucks, work tables, chairs, carrels, task lighting, dictionary stand, mobile storage system (as		
	required). Provide lockers for researchers' personal items.		
Special Requirements	Reference UFC 4-740-20, Libraries, during space design. Circulation		
opecial Nequilentents	desk should have visual access into entire library space.		
Adjacencies/Location	Main Entry, Library - Book Stacks, Archives & Library - Unclassified		
within Facility	Research Room.		

	For use during project execution by the appropriate Service agency	
Occupancy	Staff	
	Other	
Min. net ft <sup>2</sup> (m <sup>2</sup> )		

Description / Usage Ceiling Height Windows	<ul> <li>Library - Catalog Area. Accessible computer terminal areas with library material database processing and entry. Area can be located within Library office space.</li> <li>10 ft. (3.0m) minimum.</li> <li>Provide, if possible, for views and daylighting.</li> </ul>	
Doors		
Interior Construction /		
Built-In Equipment		
Finishes	Walls	Paint - eggshell/satin finish.
	Floor	Carpet tile.
	Base	Resilient.
	Ceiling	ACT.
Plumbing	Ŭ Ŭ	,
HVAC	Provide per Chapter 3. Critical area. Design to 68 deg F (20 deg C) dry bulb and 42% RH for indoor design cooling conditions, and 68 deg F (20 deg C) dry bulb and 40% RH for indoor design heating conditions. Temperature and relative humidity operating ranges must be 66 deg F (18.9 deg C) to 70 deg F (21.1 deg C) and 40% RH to 45% RH for indoor cooling conditions, and 66 deg F (18.9 deg C) to 70 deg F (21.1 deg C) and 37% RH to 45% RH for indoor heating conditions.	
Fire Protection and Life Safety	Provide per (	Chapter 3 & 4.
Power	Provide per Chapter 3.	
Lighting	Provide per Chapter 3 with the addition of 30 fc ( 300 lux) ambient, 50 fc (500 lux) task, daylighting with dimmability, and occupancy sensors.	
Communication	Telephone	Provide per Chapter 3.
	Data	Provide per Chapter 3.
	CATV	
Security	IDS	Provide per Chapter 3 & 4.
-	ACS	Provide per Chapter 3 & 4.
	ССТУ	Provide per Chapter 3 & 4.
Acoustics		· · · ·
Furnishings and Equipment	Carrels for computer terminals, work tables, seating, task lighting.	
Special Requirements	Refer to UFC 4-740-20, Libraries.	
Adjacencies/Location within Facility	Library - Refe	erence/Circulation desk, Library - Book Stack Area.

# Table E-17 HRF – Library – Catalog Area

	For use during project execution by the appropriate Service agency	
Occupancy	Staff	
	Other	
Min. net ft <sup>2</sup> (m <sup>2</sup> )		

Description / Usage	I ibrary - Boo	k Stack Area.	
Docomption, occago			
Ceiling Height	10 ft. (3.0m) clear minimum.		
Windows	No windows.		
Doors			
Interior Construction /			
Built-In Equipment			
Finishes	Walls	Paint - eggshell/satin finish.	
	Floor	Carpet tile.	
	Base	Resilient.	
	Ceiling	ACT.	
Plumbing			
HVAC	Provide per Chapter 3. Critical area. Design to 70 deg F (21.1 deg C) dry bulb and 42% RH for indoor design cooling conditions, and 68 deg F (20 deg C) dry bulb and 40% RH for indoor design heating conditions. Temperature and relative humidity operating ranges must be 68 deg F (20 deg C) to 72 deg F (22.2 deg C) and 40% RH to 45% RH for indoor cooling conditions, and 66 deg F (18.9 deg C) to 70 deg F (21.1 deg C) and 37% RH to 45% RH for indoor heating conditions.		
Fire Protection and Life Safety		Chapter 3 & 4.	
Power	Provide per Chapter 3 with the addtion of mobile stacks AFCI protected.		
Lighting	Provide per Chapter 3 with the addition of 30 fc (300 lux) ambient and occupancy sensors. Coordinate lighting layout (perpendicular) with stacks.		
Communication	Telephone	Provide per Chapter 3.	
	Data	Provide per Chapter 3.	
	CATV		
Security	IDS		
	ACS		
	ССТУ		
Acoustics		'	
Furnishings and Equipment	Book stacks,	reference tables, carrels.	
Special Requirements	Reference U	FC 4-740-20, Libraries, during space design.	
Adjacencies/Location within Facility	Library - Refe	erence/Circulation Desk, Library - Catalog Area.	

	For use duri	For use during project execution by the appropriate Service agency			
Occupancy	Staff	Staff			
	Other				
Min. net ft <sup>2</sup> (m <sup>2</sup> )					

Table E-19 HRF – Lib	rary – Special and Rare Collection
----------------------	------------------------------------

Description / Usage Ceiling Height		•		
Ceilina Heiaht		Library - Special & Rare Collection. Storage of special collection books and manuscripts.		
	10 ft. (3.0m) minimum.			
Windows	No windows.			
Doors	Lligh density	mahila ahahina		
Interior Construction /	High-density	mobile shelving.		
Built-In Equipment		Deint eggehell/egtin finish		
Finishes	Walls	Paint - eggshell/satin finish.		
	Floor	Carpet tile. Resilient.		
	Base			
	Ceiling	ACT.		
Plumbing HVAC		Chapter 3. Critical area. Design to 62 deg F (16.7 deg C)		
	dry bulb and 42% RH for indoor design cooling conditions, and 60 deg F (15.6 deg C) dry bulb and 40% RH for indoor design heating conditions. Temperature and relative humidity operating ranges must be 60 deg F (15.6 deg C) to 64 deg F (17.8 deg C) and 40% RH to 45% RH for indoor cooling conditions, and 58 deg F (14.4 deg C) to 62 deg F (16.7 deg C) and 37% RH to 45% RH for indoor heating conditions. Coordinate locations of temperature and humidity data loggers with end user.			
Fire Protection and Life	Provide per (	Chapter 3 & 4.		
Safety				
Power	Provide per C			
Lighting	Provide per Chapter 3 with the addition of SL, 5 fc (50 lux) ambient and 30 fc (300 lux) task, multi-level switching, and occupancy sensors.			
Communication	Telephone	Provide per Chapter 3.		
	Data	Provide per Chapter 3.		
	CATV			
Security	IDS	Provide per Chapter 3 & 4.		
	ACS	Provide per Chapter 3 & 4.		
	CCTV	Provide per Chapter 3 & 4.		
Acoustics				
Furnishings and	Reference w	ork tables for processing, chairs, flat files, compact storage		
Equipment	shelving (as			
Special Requirements	Restricted access. Provide storage for oversize book collection. Vault construction.			
Adjacencies/Location	Library - Res	tricted Research Room; Library - Reference/Circulation		
	Desk.			

	For use duri	For use during project execution by the appropriate Service agency			
Occupancy	Staff	Staff			
	Other				
Min. net ft <sup>2</sup> (m <sup>2</sup> )					

Description / Usage	Library - Restricted Research Room. Space for visitors to reference		
	special and rare collection materials.		
Ceiling Height	10 ft. (3.0m) minimum.		
Windows	No windows.		
Doors			
Interior Construction /	Provide interi	or windows for viewing/supervision of space from	
Built-In Equipment	Reference/Ci	rculation.	
Finishes	Walls	Paint - eggshell/satin finish.	
	Floor	Carpet tile.	
	Base	Resilient.	
	Ceiling	ACT.	
Plumbing			
HVAC	Provide per Chapter 3. Critical area. Design to 70 deg F (21.1 deg C) dry bulb and 42% RH for indoor design cooling conditions, and 68 deg F (20 deg C) dry bulb and 40% RH for indoor design heating conditions. Temperature and relative humidity operating ranges must be 68 deg F (20 deg C) to 72 deg F (22.2 deg C) and 40% RH to 45% RH for indoor cooling conditions, and 66 deg F (18.9 deg C) to 70 deg F (21.1 deg C) and 37% RH to 45% RH for indoor heating conditions.		
Fire Protection and Life Safety	Provide per Chapter 3 & 4.		
Power	Provide per Chapter 3.		
Lighting	Provide per Chapter 3 with the additions of SL, 5 - 25 fc (50 to 250 lux) ambient, 50 fc (500 lux) task, bi-level or multi-level switching. and occupancy sensors.		
Communication	Telephone	Provide per Chapter 3.	
	Data	Provide per Chapter 3.	
	CATV		
Security	IDS		
	ACS		
	CCTV		
Acoustics			
Furnishings and	Display case	work tables chairs storage sholving	
Equipment	Display case, work tables, chairs, storage shelving.		
Special Requirements	Refer to UFC 4-740-20, Libraries. Restricted access with controlled entry/locks.		
Adjacencies/Location within Facility	Library - Refe	erence/Circulation, Library - Special and Rare Collection.	

# Table E-20 HRF – Library – Restricted Research Room

	For use duri	For use during project execution by the appropriate Service agency		
Occupancy	Staff			
	Other			
Min. net ft <sup>2</sup> (m <sup>2</sup> )				

Table E-21	HRF –	Histories –	Office	Space
------------	-------	-------------	--------	-------

Description / Usage	Histories - Of	fice Space	
	·		
Ceiling Height	8 ft. (2.4m) minimum.		
Windows	Provide, if po	ssible, for views and daylighting.	
Doors			
Interior Construction /			
Built-In Equipment			
Finishes	Walls	Paint - eggshell/satin finish.	
	Floor	Carpet tile.	
	Base	Resilient.	
	Ceiling	ACT.	
Plumbing			
HVAC	Provide per C	Chapter 3.	
Fire Protection and Life	Provide per Chapter 3.		
Safety			
Power	Provide per Chapter 3.		
Lighting	Provide per Chapter 3.		
Communication	Telephone	Provide per Chapter 3.	
	Data	Provide per Chapter 3.	
	CATV		
Security	IDS		
	ACS		
	ССТУ		
Acoustics			
Furnishings and	Desks/works	tations, ergonomic task chairs, task lighting, file	
Equipment	cabinets/shelving, bookshelves.		
Special Requirements	Provide area for copier and printers.		
Adjacencies/Location	Library, Archives		
within Facility			
	For use during project execution by the appropriate Service agency		
Occupancy	Staff		
	Other		
Min. net ft <sup>2</sup> (m <sup>2</sup> )			

Description / Usage	Historios & A	rchives - Conference Room. This room may be shared by	
Description / Usage	Histories and Archives groupings.		
Ceiling Height	9 ft. (2.7m) minimum.		
Windows	Provide, if possible, for views and daylighting.		
		ssible, for views and daylighting.	
Doors	Desserved		
Interior Construction /		ojection screen, projector mount. Visual display system -	
Built-In Equipment	whiteboards,	-	
Finishes	Walls	Paint - eggshell/satin finish. Optional finish treatments (wood wainscott, acoustical wall panels, etc.).	
	Floor	Carpet tile.	
	Base	Resilient or wood.	
	Ceiling	ACT. Could introduce GWB soffits for interest.	
Plumbing			
HVAC	Provide per 0	Chapter 3.	
Fire Protection and Life	Provide per Chapter 3.		
Safety			
Power	Provide per Chapter 3.		
Lighting	Provide per Chapter 3 with addition of daylighting and dimming controls.		
Communication	Telephone	Provide per Chapter 3.	
	Data	Provide per Chapter 3.	
	CATV	Provide per Chapter 3.	
Security	IDS		
	ACS		
	ссти		
Acoustics	NIC 50		
Furnishings and		able, chairs (around table and stacking for additional	
Equipment	capacity), lecturn, storage credenza, mobile flipchart easel.		
Special Requirements			
Adjacencies/Location	Histories and Archives office areas.		
within Facility			
	For use during project execution by the appropriate Service agency		
Occupancy	Staff		
	Other		
Min. net ft <sup>2</sup> (m <sup>2</sup> )			

Table E-23	HRF –	Histories –	Microform	Area
------------	-------	-------------	-----------	------

Description / Usage	Histories Microform Area Darkonad space for storing and viewing	
Description / Usage	Histories - Microform Area. Darkened space for storing and viewing microforms	
Ceiling Height	8 ft. (2.4m) minimum.	
Windows		
Doors		
Interior Construction /		
Built-In Equipment		
Finishes	Walls	Paint - eggshell/satin finish.
	Floor	Carpet tile.
	Base	Resilient.
	Ceiling	ACT
Plumbing		
HVAC	Provide per Chapter 3. Critical area. Design to 72 deg F (22.2 deg C) dry bulb and 40% RH for indoor design cooling conditions, and 68 deg F (20 deg C) dry bulb and 40% RH for indoor design heating conditions. Temperature and relative humidity operating ranges must be 70 deg F (21.1 deg C) to 74 deg F (23.3 deg C) and 37% RH to 45% RH for indoor cooling conditions, and 66 deg F (18.9 deg C) to 70 deg F (21.1 deg C) and 37% RH to 45% RH for indoor heating conditions.	
Fire Protection and Life Safety	Provide per Chapter 3 & 4.	
Power	Provide per Chapter 3.	
Lighting	Provide per Chapter 3 with the addition of SL, 7.5 fc (75 lux) ambient, 30 fc (300 lux) task, occupancy sensors and bi-level or multi-level switching or dimmable controls.	
Communication	Telephone	
	Data	
	CATV	
Security	IDS	
	ACS	
	CCTV	
Acoustics		l
Furnishings and	Worktables, chairs, microform storage cabinets, task lighting, microform	
Equipment	readers.	
Special Requirements	Note that some microform readers are floor mounted and require a	
opecial Nequilente	significant footprint.	
Adjacencies/Location within Facility	Histories- Office Space.	

	For use during project execution by the appropriate Service agency		
Occupancy	Staff		
	Other		
Min. net ft <sup>2</sup> (m <sup>2</sup> )			

Description / Usage	Histories - St	torage Room. Central filing space.
Ceiling Height	8 ft. (2.4m) minimum.	
Windows		
Doors		
Interior Construction /		
Built-In Equipment		
Finishes	Walls	Paint - eggshell/satin finish.
	Floor	Resilient.
	Base	Resilient.
	Ceiling	ACT.
Plumbing		
HVAC	Provide per (	
Fire Protection and Life Safety	Provide per Chapter 3 & 4.	
Power	Provide per (	Chapter 3.
Lighting	Provide per (	Chapter 3 with vacancy sensor.
Communication	Telephone Provide per Chapter 3.	
	Data	Provide per Chapter 3.
	CATV	
Security	IDS	
	ACS	
	ССТУ	
Acoustics		
Furnishings and Equipment	Work table, chairs, file/storage cabinets, as required.	
Special Requirements		
Adjacencies/Location within Facility	Histories - Office Space	
	For use during project execution by the appropriate Service agency	
Occupancy	Staff	
	Other	
Min. net ft <sup>2</sup> (m <sup>2</sup> )		

# Table E-24 HRF – Histories – Storage Room

Table E-25	HRF –	Histories –	Oral	Histor	y Room
------------	-------	-------------	------	--------	--------

Description / Usage		ral History Room, Space for recording unclossified	
Description / Usage	Histories - Oral History Room. Space for recording unclassified interviews.		
O silin n H sink (			
Ceiling Height	8 ft. (2.4m) minimum.		
Windows			
Doors			
Interior Construction /	Soundproof	construction.	
Built-In Equipment			
Finishes	Walls	Paint - eggshell/satin finish.	
	Floor	Carpet tile.	
	Base	Resilient.	
	Ceiling	ACT.	
Plumbing			
HVAC	Provide per (	Chapter 3.	
Fire Protection and Life		Chapter 3. Where individual sound-proof recording booths	
Safety		provide a fire alarm system notification appliance	
	(speaker/stro	bbe) for each booth.	
Power	Provide per (	Chapter 3.	
Lighting	Provide per (	Chapter 3 with the addition of SL, 15 fc (150 lux) ambient	
	and 50 fc (500 lux) task, multi-level switching.		
Communication	Telephone	Provide per Chapter 3.	
	Data	Provide per Chapter 3 with addition of SIPRNET and	
		infrastructure for Video teleconferencing hookup for	
		conferencing purposes. Coordinate with the Certified	
		Tempest Technical Authority (CTTA).	
	CATV		
Security	IDS	Yes.	
	ACS	Yes.	
	ссти		
Acoustics	NC 50.	l	
Furnishings and		chairs, storage shelves.	
Equipment	Work tables, chairs, storage shelves.		
Special Requirements	Provide VTC capability.		
Adjacencies/Location	Histories - Office Area.		
within Facility	nistorios - Onice Area.		
	For use dur	ing project execution by the appropriate Service agency	
Occupancy	Staff		
Coupancy	Juli		
	Other		
Min. net ft <sup>2</sup> (m <sup>2</sup> )			

Table E-26 HRF – Histo	ories – Classified	Oral History Room
------------------------	--------------------	-------------------

Decerintian / Hears		leasified Oral History Dears Crease for recording aleasified	
Description / Usage	Histories - Classified Oral History Room. Space for recording classified interviews.		
O eilin a Heiseld			
Ceiling Height	8 ft. (2.4m) minimum.		
Windows	No windows.		
Doors			
Interior Construction /	Soundproof	construction.	
Built-In Equipment			
Finishes	Walls	Paint - eggshell/satin finish.	
	Floor	Carpet tile.	
	Base	Resilient.	
	Ceiling	ACT.	
Plumbing			
HVAC	Provide per (	Chapter 3.	
Fire Protection and Life	Provide per (	Chapter 3.	
Safety			
Power	Provide per (	Chapter 3.	
Lighting	Provide per (	Chapter 3 with the additions of SL, 5 - 25 fc (50 to 250 lux)	
5 5	ambient, 50	fc (500 lux) task, bi-level or multi-level switching. and	
	occupancy sensors.		
Communication	Telephone Provide per Chapter 3.		
	Data	Provide per Chapter 3 with addition of SIPRNET and	
		infrastructure for Video teleconferencing hookup for	
		conferencing purposes. Coordinate with the Certified	
		conferencing purposes. Coordinate with the Certified Tempest Technical Authority (CTTA).	
	CATV		
Security	CATV		
Security	_		
Security	IDS ACS		
	IDS		
Acoustics	IDS ACS CCTV	Tempest Technical Authority (CTTA).	
Acoustics Furnishings and	IDS ACS CCTV		
Acoustics Furnishings and Equipment	IDS ACS CCTV Work tables,	Tempest Technical Authority (CTTA).	
Acoustics Furnishings and	IDS ACS CCTV Work tables, Classified sp	Tempest Technical Authority (CTTA).	
Acoustics Furnishings and Equipment Special Requirements	IDS ACS CCTV Work tables, Classified sp Secret/Open	Tempest Technical Authority (CTTA).	
Acoustics Furnishings and Equipment Special Requirements Adjacencies/Location	IDS ACS CCTV Work tables, Classified sp	Tempest Technical Authority (CTTA).	
Acoustics Furnishings and Equipment Special Requirements	IDS ACS CCTV Work tables, Classified sp Secret/Open Histories - O	Tempest Technical Authority (CTTA).	
Acoustics Furnishings and Equipment Special Requirements Adjacencies/Location within Facility	IDS ACS CCTV Work tables, Classified sp Secret/Open Histories - O For use dur	Tempest Technical Authority (CTTA).	
Acoustics Furnishings and Equipment Special Requirements Adjacencies/Location	IDS ACS CCTV Work tables, Classified sp Secret/Open Histories - O	Tempest Technical Authority (CTTA).	
Acoustics Furnishings and Equipment Special Requirements Adjacencies/Location within Facility	IDS ACS CCTV Work tables, Classified sp Secret/Open Histories - O For use dur Staff	Tempest Technical Authority (CTTA).	
Acoustics Furnishings and Equipment Special Requirements Adjacencies/Location within Facility Occupancy	IDS ACS CCTV Work tables, Classified sp Secret/Open Histories - O For use dur	Tempest Technical Authority (CTTA).	
Acoustics Furnishings and Equipment Special Requirements Adjacencies/Location within Facility	IDS ACS CCTV Work tables, Classified sp Secret/Open Histories - O For use dur Staff	Tempest Technical Authority (CTTA).	

Description / Usage	Histories - C	assified Office Space. Classified space.	
Description / Usage		assince office office. Olassince space.	
Ceiling Height	8 ft. (2.4m) minimum.		
Windows	No windows due to security requirements.		
Doors			
Interior Construction /			
Built-In Equipment			
Finishes	Walls	Paint - eggshell/satin finish.	
	Floor	Carpet tile.	
	Base	Resilient.	
	Ceiling	ACT.	
Plumbing	Ŭ		
HVAC	Provide per (	Chapter 3.	
Fire Protection and Life	Provide per (	-	
Safety			
Power	Provide per (	Chapter 3.	
Lighting	Provide per (	Chapter 3 with the addition of SL, 5 - 25 fc, ( 50 to 250 lux)	
	ambient and	75 fc (750 lux) task, dimmability, and occupancy sensors.	
Communication	Telephone	Provide per Chapter 3.	
	Data	Provide per Chapter 3 with the addition of SIPRNET.	
	Coordinate with the Certified Tempest Technical Authority		
		(CTTA).	
	CATV		
Security	IDS	Provide per Chapter 3 & 4.	
	ACS	Provide per Chapter 3 & 4.	
	ССТУ	No cameras allowed within space.	
Acoustics			
Furnishings and	Desks/workstations, ergonomic task chairs, task lighting, file		
Equipment	cabinets/shelving, bookshelves.		
Special Requirements	Restricted access - locate within boundaries of Top Secret/Open		
	Storage area	a. Provide area for copier and printers.	
Adjacencies/Location	Histories - Office Space.		
within Facility			
	For use during project execution by the appropriate Service agency		
Occupancy	Staff		
	Other		
Min. net ft <sup>2</sup> (m <sup>2</sup> )			

Description / Usage	Artifact - Office Space. Include Curators, Materials Handlers, Materials		
Description / Usage	Techs, Supervisory Curator. Can be combined with Artifact - Processing.		
Ceiling Height	8 ft. (2.4m) minimum.		
Windows	Provide, if possible, for views and daylighting.		
Doors			
Interior Construction /			
Built-In Equipment			
Finishes	Walls	Paint - eggshell/satin finish.	
FIIIISIIES	Floor		
	Base	Carpet tile, if not located within another space. Resilient.	
	Ceiling	ACT.	
Plumbing			
HVAC	Provide per C		
Fire Protection and Life	Provide per Chapter 3.		
Safety			
Power	Provide per C		
Lighting	Provide per Chapter 3.		
Communication	TelephoneProvide per Chapter 3.		
	Data	Provide per Chapter 3.	
	CATV		
Security	IDS		
	ACS		
	ССТУ		
Acoustics		I	
Furnishings and	Workstations, ergonomic task chairs, task lighting, side chairs, filing and		
Equipment	storage.		
Special Requirements	Provide area for associated printers and copier.		
Adjacencies/Location	Shipping/Receiving, Loading Dock, Artifact - Processing, Artifact -		
within Facility	Shipping/Receiving, Loading Dock, Annact - Processing, Annact - Storage.		
	For use during project execution by the appropriate Service agency		
Occupancy	Staff		
	Other		
Min. net ft <sup>2</sup> (m <sup>2</sup> )			

Table E-29	HRF – Artifact –	Conference Room
------------	------------------	-----------------

Description / Usage	Artifact - Con	ference Room. Staff meetings, presentations, and training.	
Ceiling Height	9 ft. (2.7m) minimum.		
Windows	Provide, if po	ssible, for exterior views and daylighting.	
Doors			
Interior Construction /	Recessed pro	ojection screen; projector mount. Visual display system -	
Built-In Equipment	whiteboards, tackboards, etc.		
Finishes	Walls	Paint (eggshell or satin finish). Optional finish treatments	
		(wood wainscott, acoustical wall panels, etc.) could be	
		introduced.	
	Floor	Carpet tile.	
	Base	Resilient.	
	Ceiling	ACT. Could introduce GWB soffits for interest.	
Plumbing			
HVAC	Provide per C	-	
Fire Protection and Life	Provide per 0	Chapter 3.	
Safety			
Power	· · ·	Provide per Chapter 3.	
Lighting	Provide per 0	Chapter 3.	
Communication	Telephone         Provide per Chapter 3.		
	Data	Provide per Chapter 3 with addition of infrastructure for	
		Video teleconferencing hookup for training purposes.	
	CATV	Provide per Chapter 3.	
Security	IDS		
	ACS		
	ССТУ		
Acoustics			
Furnishings and	Conference t	Conference table, chairs (around table and stacking for additonal	
Equipment	capacity), lecturn, storage credenza, mobile flipchart easel.		
Special Requirements	Consider VideoTeleconferencing (VTC)		
Adjacencies/Location	Artifact - Office Space.		
within Facility			
	For use duri	ng project execution by the appropriate Service agency	
Occupancy	Staff		
	Other		
	Other		
Min. net ft <sup>2</sup> (m <sup>2</sup> )			

Table E-30	HRF – Artifa	act – Record	Storage
------------	--------------	--------------	---------

Description / Usage	Artifact Doc	pord Storago
	Artifact - Record Storage	
Ceiling Height	9 ft. (2.7m) clear minimum.	
Windows		
Doors	Pair - standard doors.	
Interior Construction /		
Built-In Equipment		
Finishes	Walls	Paint - eggshell/satin finish.
	Floor	Sealed concrete.
	Base	Resilient.
	Ceiling	Exposed structure - paint.
Plumbing		• •
HVAC	Provide per Chapter 3. Critical area. Design to 72 deg F (22.2 deg C) dry bulb and 50% RH for indoor design cooling conditions, and 68 deg F (20 deg C) dry bulb and 40% RH for indoor design heating conditions. Temperature and relative humidity operating ranges must be 70 deg F (21.1 deg C) to 74 deg F (23.3 deg C) and 45% RH to 53% RH for indoor cooling conditions, and 66 deg F (18.9 deg C) to 70 deg F (21.1 deg C) and 37% RH to 45% RH for indoor heating conditions.	
Fire Protection and Life Safety	Provide per Chapter 3 & 4.	
Power	Provide per Chapter 3.	
Lighting	Provide per Chapter 3.	
Communication	Telephone	
	Data	
	CATV	
Security	IDS	Provide per Chapter 3 & 4
	ACS	Provide per Chapter 3 & 4
	ССТУ	Provide per Chapter 3 & 4
Acoustics		
Furnishings and Equipment	File cabinets and storage cabinets, as required.	
Special Requirements		
Adjacencies/Location	Artifact - Pro	cessing, Artifact - Office Space, Artifact - Loan Artifact
within Facility	Processing.	
	For use dur	ing project execution by the appropriate Service agency
Occupancy	Staff	
	Other	
Min. net ft <sup>2</sup> (m <sup>2</sup> )		

Table E-31	HRF – Artifact –	Technical Library
------------	------------------	-------------------

Description / Hoogo	Artifact Tag	hnical Library. Internal research area.
Description / Usage	Annaci - Teo	innical Library. Internal research area.
Ceiling Height	9 ft. (2.7m) clear minimum.	
Windows	,	
Doors		
Interior Construction /		
Built-In Equipment		
Finishes	Walls	Paint - eggshell/satin finish.
	Floor	Sealed concrete.
	Base	Resilient.
	Ceiling	Exposed structure - paint.
Plumbing		
HVAC	Provide per (	Chapter 3.
Fire Protection and Life	Provide per (	Chapter 3 & 4.
Safety		
Power	Provide per Chapter 3.	
Lighting	Provide per Chapter 3 with the addition of SL, 15 fc (150 lux) ambient and 50 fc (500 lux) task, multi-level switching. Coordinate lighting layou (perpendicular) with stacks.	
Communication	Telephone	Provide per Chapter 3.
	Data	Provide per Chapter 3.
	CATV	
Security	IDS	Provide per Chapter 3 & 4
	ACS	Provide per Chapter 3 & 4
	ССТУ	No cameras allowed in space.
Acoustics		
Furnishings and	Shelving, wo	rk tables, chairs.
Equipment	_	
Special Requirements	Scanner.	
Adjacencies/Location	Artifact - Office Space.	
within Facility		
	For use during project execution by the appropriate Service agency	
Occupancy	Staff	
	Other	
Min. net ft <sup>2</sup> (m <sup>2</sup> )		

Table E-32 HRF – Artifact – Conservation Area	
---	--

Description / Usage	Artifact - Cor	nservation Area. Include lab and storage space.
Ceiling Height	12 ft. (3.7m) clear minimum.	
Windows		
Doors	Oversize - Pair 3 ft 6 inch (1.0m) wide x 10 ft. (3.0m) high.	
Interior Construction /	Casework (as required), stainless steel tops with base/wall cabinets.	
Built-In Equipment		
Finishes	Walls	Paint - eggshell/satin finish.
	Floor	Sealed concrete.
	Base	Resilient.
	Ceiling	Exposed structure - paint.
Plumbing	Provide per Chapter 3. Provide emergency shower/eyewash station. Provide stainless steel industrial trough sink with hot and cold water supply and cleanouts. Provide washing machine hook-up.	
HVAC	Provide per Chapter 3. Critical area. Design to 72 deg F (22.2 deg C) dry bulb and 50% RH for indoor design cooling conditions, and 68 deg F (20 deg C) dry bulb and 40% RH for indoor design heating conditions. Temperature and relative humidity operating ranges must be 70 deg F (21.1 deg C) to 74 deg F (23.3 deg C) and 45% RH to 53% RH for indoor cooling conditions, and 66 deg F (18.9 deg C) to 70 deg F (21.1 deg C) and 37% RH to 45% RH for indoor heating conditions. Provide snorkel type localized exhaust systems with articulating arms that can be adjusted and manually set to desired positions of users where required. Verify if fume hoods and ventilated safety cabinets are also required by the end user. Provide clothes dryer exhaust.	
Fire Protection and Life Safety	Provide per Chapter 3 & 4.	
Power	Provide per Chapter 3 with the addition of cable reels, washer and dryer connections, and local power panels.	
Lighting	Provide per Chapter 3 with the addition of SL, 15 fc (150 lux) ambient and 75 fc (750 lux) task, dimmable controls, and occupancy sensors.	
Communication	Telephone	
	Data	
	CATV	
Security	IDS	Provide per Chapter 3 & 4
	ACS	Provide per Chapter 3 & 4

Acoustics		
Furnishings and	Work tables (stainless steel), storage cabinets and shelving, as	
Equipment	required. Washer and dryer.	
Special Requirements	Locate away from archive storage areas.	
Adjacencies/Location	Artifact - Storage Areas.	
within Facility		
	For use during project execution by the appropriate Service agend	
Occupancy	For use during project execution by the appropriate Service agend           Staff	
Occupancy		

Description / Usage	Artifact - Unif	orm and Textile Storage.
Ceiling Height	12 ft. (3.7m) clear minimum.	
Windows		
Doors	Oversize - Pa	air 3 ft 6 inch (1.0m) wide x 10 ft. (3.0m) high.
Interior Construction /	High-density	mobile shelving.
Built-In Equipment		
Finishes	Objects -	Paint - eggshell/satin finish.
	Floor	Sealed concrete.
	Base	Resilient.
	Ceiling	Exposed structure - paint.
Plumbing		
	dry bulb and 50% RH for indoor design cooling conditions, and 68 deg F (20 deg C) dry bulb and 40% RH for indoor design heating conditions. Temperature and relative humidity operating ranges must be 70 deg F (21.1 deg C) to 74 deg F (23.3 deg C) and 45% RH to 53% RH for indoor cooling conditions, and 66 deg F (18.9 deg C) to 70 deg F (21.1 deg C) and 37% RH to 45% RH for indoor heating conditions. Coordinate locations of temperature and humidity data loggers with end user.	
Fire Protection and Life Safety	Provide per Chapter 3 & 4.	
Power	Provide per Chapter 3.	
Lighting	Provide per Chapter 3 with the addition of SL, 5 fc (50 lux) ambient and 30 fc (300 lux) task, multi-level switching, and occupancy sensors.	
Communication	Telephone	
	Data	
	CATV	
Security	IDS	Provide per Chapter 3 & 4
-	ACS	Provide per Chapter 3 & 4
	ссти	Provide per Chapter 3 & 4

### Table E-33 HRF - Artifact – Uniform and Textile Storage

Acoustics			
Furnishings and	Storage cabi	nets (with filter vents), flat files (flags), shelving as required.	
Equipment			
Special Requirements			
Adjacencies/Location	Artifact - Stor	Artifact - Storage Areas; Artifact - Accessioning, Artifact -	
within Facility	Decontamina	Decontamination.	
		For use during project execution by the appropriate Service agency	
	For use duri	ng project execution by the appropriate Service agency	
Occupancy	For use duri Staff	ng project execution by the appropriate Service agency	
Occupancy		ng project execution by the appropriate Service agency	

Description / Usage	Artifact - Mic	o Artifact Storage. Includes artifact processing area.
Description / Usage		o Annaet otorage. Includes annaet processing area.
Ceiling Height	12 ft. (3.7m) clear minimum.	
Windows		
Doors	Oversize - Pair 3 ft 6 inch (1.0m) wide x 10 ft. (3.0m) high.	
Interior Construction /	High-density	mobile shelving, pallet racks.
Built-In Equipment		
Finishes	Walls	Paint - eggshell/satin finish.
	Floor	Sealed concrete.
	Base	Resilient.
	Ceiling	Exposed structure - paint.
Plumbing		
HVAC	Provide per Chapter 3. Critical area. Design to 72 deg F (22.2 deg C) dry bulb and 50% RH for indoor design cooling conditions, and 68 deg F (20 deg C) dry bulb and 40% RH for indoor design heating conditions. Temperature and relative humidity operating ranges must be 70 deg F (21.1 deg C) to 74 deg F (23.3 deg C) and 45% RH to 53% RH for indoor cooling conditions, and 66 deg F (18.9 deg C) to 70 deg F (21.1 deg C) and 37% RH to 45% RH for indoor heating conditions.	
Fire Protection and Life Safety	Provide per (	Chapter 3 & 4.
Power	Provide per C	Chapter 3.
Lighting	Provide per Chapter 3 with the addition of SL, 15 fc (150 lux) ambient and 30 fc (300 lux) task, multi-level switching, and occupancy sensors.	
Communication	Telephone	
	Data	
	CATV	
Security	IDS	Provide per Chapter 3 & 4.
	ACS	Provide per Chapter 3 & 4.
	ССТУ	Provide per Chapter 3 & 4.
Acoustics		
Furnishings and	Storage cabi	nets and shelving, as required.
Equipment		
Special Requirements		
Adjacencies/Location	Shipping/Receiving, Artifact - Accessioning, Artifact - Decontamination.	
within Facility		

# Table E-34 HRF – Artifact – Micro Artifact Storage

	For use during project execution by the appropriate Service agency	
Occupancy	Staff	
	Other	
Min. net ft <sup>2</sup> (m <sup>2</sup> )		

lo		• • • •	
		Artifact - Processing Area. Space for processing artifacts that can be located with Artifact storage areas.	
	12 ft. (3.7m) clear minimum.		
Ceiling Height 12 Windows			
	Warsiza - Pa	ir 3 ft 6 inch (1.0m) wide x 10 ft. (3.0m) high.	
Built-In Equipment	Casework with base/wall cabinets.		
	/alls	Paint - eggshell/satin finish.	
	loor	Sealed concrete.	
		Resilient.	
		Exposed structure - painted.	
		hapter 3. Provide a stainless steel sink with hot and cold	
-	-	and a cleanout.	
dr (2 Te (2 Co ar	Provide per Chapter 3. Critical area. Design to 70 deg F (21.1 deg C) dry bulb and 50% RH for indoor design cooling conditions, and 68 deg F (20 deg C) dry bulb and 40% RH for indoor design heating conditions. Temperature and relative humidity operating ranges must be 68 deg F (20 deg C) to 72 deg F (22.2 deg C) and 45% RH to 53% RH for indoor cooling conditions, and 66 deg F (18.9 deg C) to 70 deg F (21.1 deg C) and 37% RH to 45% RH for indoor heating conditions. Provide fume hood.		
	rovide per C	hapter 3 & 4.	
Safety Power Pi	rovide per C	hapter 3 with the addition of cable reels.	
		hapter 5 with the addition of cable reels.	
• •	Provide per Chapter 3 with the addition of SL, 15 fc (150 lux) ambient, 75 fc (750 lux) task, dimmable controls, and occupancy sensors.		
Communication To	elephone	Provide per Chapter 3.	
	ata	Provide per Chapter 3.	
C	ATV	·	
Security ID	DS	Yes.	
	CS	Yes.	
	СТУ		
Acoustics			
	/ork tables (	stainless steel), shelving and storage cabinets, as	
-	required.		
	-	vide flammable storage cabinets as required.	
· · ·		n larger Artifact storage spaces (both Micro and Macro).	
within Facility		, , , , , , , , , , , , , , ,	

# Table E-35 HRF – Artifact – Processing Area

	For use during project execution by the appropriate Service agency	
Occupancy	Staff	
	Other	
Min. net ft <sup>2</sup> (m <sup>2</sup> )		

Table E-36	HRF – A	rtifact -	Macro	Artifact	Storage
------------	---------	-----------	-------	----------	---------

Description / Usage	Artifact - Ma	cro Artifact Storage. Includes macro artifact processing
Description / Usage	area.	
Ceiling Height	20 ft. (6.1m) clear minimum.	
Windows		
Doors	Overhead co	iling door - 12 ft (3.7m) x 12 ft. (3.7m).
Interior Construction /		or large artifact storage.
Built-In Equipment		с с
Finishes	Walls	Paint - eggshell/satin finish.
	Floor	Sealed concrete.
	Base	Resilient.
	Ceiling	Exposed structure - paint.
Plumbing	•	Chapter 3. Provide stainless steel industrial trough sink with
	hot and cold	water supply and cleanouts.
HVAC	dry bulb and 50% RH for indoor design cooling conditions, and 68 deg F (20 deg C) dry bulb and 40% RH for indoor design heating conditions. Temperature and relative humidity operating ranges must be 70 deg F (21.1 deg C) to 74 deg F (23.3 deg C) and 45% RH to 53% RH for indoor cooling conditions, and 66 deg F (18.9 deg C) to 70 deg F (21.1 deg C) and 37% RH to 45% RH for indoor heating conditions. Coordinate with user on location of exhaust system for hazardous materials (i.e.; radium).	
Fire Protection and Life Safety	Provide per Chapter 3 & 4.	
Power	Provide per Chapter 3 with the addition of cable reels.	
Lighting	Provide per Chapter 3 with the addition of SL, 15 fc (150 lux) ambient and 30 fc (300 lux) task, multi-level switching, and occupancy sensors.	
Communication	Telephone	Provide per Chapter 3.
	Data	Provide per Chapter 3.
	CATV	
Security	IDS	Provide per Chapter 3 & 4.
	ACS	Provide per Chapter 3 & 4.
	<b>CCTV</b> Provide per Chapter 3 & 4.	
Acoustics	1	· · · · ·
Furnishings and Equipment	Storage cabinets and shelving, as required. Work tables, stools at Processing Area.	
Special Requirements		
Adjacencies/Location within Facility	Shipping/Red	ceiving, Artifact - Accessioning, Artifact - Decontamination.

	For use duri	For use during project execution by the appropriate Service agency	
Occupancy	Staff		
	Other		
Min. net ft <sup>2</sup> (m <sup>2</sup> )			

Description / Usage       Artifact - Cold Storage         Ceiling Height       12 ft. (3.7m) clear minimum.         Windows	Description (11		d Otorogo
Windows       Oversize - Pair 3 ft 6 inch (1.0m) wide x 10 ft. (3.0m) high.         Interior Construction /       Built-In Equipment         Finishes       Walls       Paint - eggshell/satin finish.         Floor       Sealed concrete.         Base       Resilient.         Ceiling       Exposed structure - paint.         Plumbing       Provide per Chapter 3. Critical area. Design to -25 deg F (-31.7 deg C) dry bulb for indoor design cooling and indoor design heating conditions. Temperature operating range must be -30 deg F (-34.4 deg C) to -20 deg F (-28.9 deg C) for indoor cooling and heating conditions. Verify and coordinate with user if microclimate/microenvironment is desired and/or recommended to satisfy these conditions.         Fire Protection and Life       Provide per Chapter 3 & 4.         Safety       Provide per Chapter 3.         Plufting       Provide per Chapter 3.         Lighting       Provide per Chapter 3.         Communication       Telephone         Dota       CATV         Security       IDS	Description / Usage	Antifact - Cold Storage	
Doors       Oversize - Pair 3 ft 6 inch (1.0m) wide x 10 ft. (3.0m) high.         Interior Construction / Built-In Equipment       Paint - eggshell/satin finish.         Finishes       Walls       Paint - eggshell/satin finish.         Floor       Sealed concrete.         Base       Resilient.         Ceiling       Exposed structure - paint.         Plumbing       Provide per Chapter 3. Critical area. Design to -25 deg F (-31.7 deg C) dry bulb for indoor design cooling and indoor design heating conditions.         Temperature operating range must be -30 deg F (-34.4 deg C) to -20 deg F (-28.9 deg C) for indoor cooling and heating conditions. Verify and coordinate with user if microclimate/microenvironment is desired and/or recommended to satisfy these conditions.         Fire Protection and Life       Provide per Chapter 3 & 4.         Safety       Provide per Chapter 3.         Power       Provide per Chapter 3 with the addition of SL, 5 fc (50 lux) ambient and 30 fc (300 lux) task, multi-level switching, and occupancy sensors.         Communication       Telephone         Data       CATV         Security       IDS       Provide per Chapter 3 & 4	Ceiling Height	12 ft. (3.7m)	clear minimum.
Interior Construction / Built-In Equipment       Walls       Paint - eggshell/satin finish.         Finishes       Walls       Paint - eggshell/satin finish.         Floor       Sealed concrete.         Base       Resilient.         Ceiling       Exposed structure - paint.         Plumbing       Provide per Chapter 3. Critical area. Design to -25 deg F (-31.7 deg C) dry bulb for indoor design cooling and indoor design heating conditions.         Temperature operating range must be -30 deg F (-34.4 deg C) to -20 deg F (-28.9 deg C) for indoor cooling and heating conditions. Verify and coordinate with user if microclimate/microenvironment is desired and/or recommended to satisfy these conditions.         Fire Protection and Life       Provide per Chapter 3 & 4.         Safety       Provide per Chapter 3.         Power       Provide per Chapter 3 with the addition of SL, 5 fc (50 lux) ambient and 30 fc (300 lux) task, multi-level switching, and occupancy sensors.         Communication       Telephone         Data       CATV         Security       IDS       Provide per Chapter 3 & 4	Windows		
Built-In Equipment       Paint - eggshell/satin finish.         Finishes       Walls       Paint - eggshell/satin finish.         Floor       Sealed concrete.         Base       Resilient.         Ceiling       Exposed structure - paint.         Plumbing       HVAC         HVAC       Provide per Chapter 3. Critical area. Design to -25 deg F (-31.7 deg C) dry bulb for indoor design cooling and indoor design heating conditions. Temperature operating range must be -30 deg F (-34.4 deg C) to -20 deg F (-28.9 deg C) for indoor cooling and heating conditions. Verify and coordinate with user if microclimate/microenvironment is desired and/or recommended to satisfy these conditions.         Fire Protection and Life       Provide per Chapter 3 & 4.         Safety       Provide per Chapter 3.         Power       Provide per Chapter 3.         Lighting       Provide per Chapter 3 with the addition of SL, 5 fc (50 lux) ambient and 30 fc (300 lux) task, multi-level switching, and occupancy sensors.         Communication       Telephone         Data       CATV         Security       IDS	Doors	Oversize - Pa	air 3 ft 6 inch (1.0m) wide x 10 ft. (3.0m) high.
Finishes       Walls       Paint - eggshell/satin finish.         Floor       Sealed concrete.         Base       Resilient.         Ceiling       Exposed structure - paint.         Plumbing       Provide per Chapter 3. Critical area. Design to -25 deg F (-31.7 deg C) dry bulb for indoor design cooling and indoor design heating conditions. Temperature operating range must be -30 deg F (-34.4 deg C) to -20 deg F (-28.9 deg C) for indoor cooling and heating conditions. Verify and coordinate with user if microclimate/microenvironment is desired and/or recommended to satisfy these conditions.         Fire Protection and Life       Provide per Chapter 3 & 4.         Safety       Power       Provide per Chapter 3.         Lighting       Provide per Chapter 3 with the addition of SL, 5 fc (50 lux) ambient and 30 fc (300 lux) task, multi-level switching, and occupancy sensors.         Communication       Telephone       Data         Data       Data         IDS       Provide per Chapter 3 & 4	Interior Construction /		
Floor       Sealed concrete.         Base       Resilient.         Ceiling       Exposed structure - paint.         Plumbing       Provide per Chapter 3. Critical area. Design to -25 deg F (-31.7 deg C) dry bulb for indoor design cooling and indoor design heating conditions. Temperature operating range must be -30 deg F (-34.4 deg C) to -20 deg F (-28.9 deg C) for indoor cooling and heating conditions. Verify and coordinate with user if microclimate/microenvironment is desired and/or recommended to satisfy these conditions.         Fire Protection and Life       Provide per Chapter 3 & 4.         Safety       Provide per Chapter 3.         Lighting       Provide per Chapter 3.         Dight for (300 lux) task, multi-level switching, and occupancy sensors.         Communication       Telephone         Data       Data         CATV       Security       IDS       Provide per Chapter 3 & 4	Built-In Equipment		
Base       Resilient.         Ceiling       Exposed structure - paint.         Plumbing       Provide per Chapter 3. Critical area. Design to -25 deg F (-31.7 deg C) dry bulb for indoor design cooling and indoor design heating conditions. Temperature operating range must be -30 deg F (-34.4 deg C) to -20 deg F (-28.9 deg C) for indoor cooling and heating conditions. Verify and coordinate with user if microclimate/microenvironment is desired and/or recommended to satisfy these conditions.         Fire Protection and Life       Provide per Chapter 3 & 4.         Safety       Provide per Chapter 3.         Lighting       Provide per Chapter 3.         Description       Telephone         Data       Data         CATV       Provide per Chapter 3 & 4	Finishes	Walls	**
CeilingExposed structure - paint.PlumbingHVACProvide per Chapter 3. Critical area. Design to -25 deg F (-31.7 deg C) dry bulb for indoor design cooling and indoor design heating conditions. Temperature operating range must be -30 deg F (-34.4 deg C) to -20 deg F (-28.9 deg C) for indoor cooling and heating conditions. Verify and coordinate with user if microclimate/microenvironment is desired and/or recommended to satisfy these conditions.Fire Protection and Life SafetyProvide per Chapter 3 & 4.PowerProvide per Chapter 3.LightingProvide per Chapter 3 with the addition of SL, 5 fc (50 lux) ambient and 30 fc (300 lux) task, multi-level switching, and occupancy sensors.CommunicationTelephoneDataCATVSecurityIDSProvide per Chapter 3 & 4		Floor	
Plumbing       Provide per Chapter 3. Critical area. Design to -25 deg F (-31.7 deg C) dry bulb for indoor design cooling and indoor design heating conditions. Temperature operating range must be -30 deg F (-34.4 deg C) to -20 deg F (-28.9 deg C) for indoor cooling and heating conditions. Verify and coordinate with user if microclimate/microenvironment is desired and/or recommended to satisfy these conditions.         Fire Protection and Life       Provide per Chapter 3 & 4.         Safety       Provide per Chapter 3.         Lighting       Provide per Chapter 3 with the addition of SL, 5 fc (50 lux) ambient and 30 fc (300 lux) task, multi-level switching, and occupancy sensors.         Communication       Telephone         Data       CATV         Security       IDS       Provide per Chapter 3 & 4		Base	Resilient.
HVAC       Provide per Chapter 3. Critical area. Design to -25 deg F (-31.7 deg C) dry bulb for indoor design cooling and indoor design heating conditions. Temperature operating range must be -30 deg F (-34.4 deg C) to -20 deg F (-28.9 deg C) for indoor cooling and heating conditions. Verify and coordinate with user if microclimate/microenvironment is desired and/or recommended to satisfy these conditions.         Fire Protection and Life       Provide per Chapter 3 & 4.         Safety       Provide per Chapter 3.         Lighting       Provide per Chapter 3 with the addition of SL, 5 fc (50 lux) ambient and 30 fc (300 lux) task, multi-level switching, and occupancy sensors.         Communication       Telephone         Data       CATV         Security       IDS		Ceiling	Exposed structure - paint.
dry bulb for indoor design cooling and indoor design heating conditions.         Temperature operating range must be -30 deg F (-34.4 deg C) to -20 deg F (-28.9 deg C) for indoor cooling and heating conditions. Verify and coordinate with user if microclimate/microenvironment is desired and/or recommended to satisfy these conditions.         Fire Protection and Life       Provide per Chapter 3 & 4.         Safety       Provide per Chapter 3.         Lighting       Provide per Chapter 3 with the addition of SL, 5 fc (50 lux) ambient and 30 fc (300 lux) task, multi-level switching, and occupancy sensors.         Communication       Telephone         Data       CATV         Security       IDS       Provide per Chapter 3 & 4	Plumbing		
SafetyPowerProvide per Chapter 3.LightingProvide per Chapter 3 with the addition of SL, 5 fc (50 lux) ambient and 30 fc (300 lux) task, multi-level switching, and occupancy sensors.CommunicationTelephoneDataDataCATVSecurityIDSProvide per Chapter 3 & 4	ITVAC	dry bulb for indoor design cooling and indoor design heating conditions. Temperature operating range must be -30 deg F (-34.4 deg C) to -20 deg F (-28.9 deg C) for indoor cooling and heating conditions. Verify and coordinate with user if microclimate/microenvironment is desired	
LightingProvide per Chapter 3 with the addition of SL, 5 fc (50 lux) ambient and 30 fc (300 lux) task, multi-level switching, and occupancy sensors.CommunicationTelephoneDataDataCATVSecurityIDSProvide per Chapter 3 & 4		Provide per (	Chapter 3 & 4.
30 fc (300 lux) task, multi-level switching, and occupancy sensors.         Communication       Telephone         Data         CATV         Security       IDS         Provide per Chapter 3 & 4	Power	Provide per 0	Chapter 3.
Data       CATV       Security     IDS     Provide per Chapter 3 & 4	Lighting		
CATV       Security     IDS     Provide per Chapter 3 & 4	Communication	Telephone	
Security IDS Provide per Chapter 3 & 4		Data	
		CATV	
	Security	IDS	Provide per Chapter 3 & 4
ACS Provide per Chapter 3 & 4		ACS	
CCTV Provide per Chapter 3 & 4		ссти	· ·
Acoustics	Acoustics		
Furnishings and Storage cabinets and rack shelving, as required.		Storage cabi	nets and rack shelving, as required.
Equipment	-	3	
Special Requirements		1	
Adjacencies/Location Artifact - Accessioning, Artifact - Decontamination, Artifact - Storage	· · ·	Artifact - Acc	essioning, Artifact - Decontamination, Artifact - Storage
within Facility Areas.	-		

# Table E-37 HRF – Artifact – Cold Storage

	For use duri	For use during project execution by the appropriate Service agency	
Occupancy	Staff		
	Other		
Min. net ft <sup>2</sup> (m <sup>2</sup> )			

<b>-</b>		
Description / Usage	Artifact - Classified Storage.	
Ceiling Height	12 ft. (3.7m)	clear minimum.
Windows		
Doors	Oversize - Pa	air 3 ft 6 inch (1.0m) wide x 10 ft. (3.0m) high.
Interior Construction /	Pallet racks a	and high-density mobile shelving, as required.
Built-In Equipment		
Finishes	Walls	Paint - eggshell/satin finish.
	Floor	Sealed concrete.
	Base	Resilient.
	Ceiling	Exposed structure - paint.
Plumbing		
HVAC	Provide per Chapter 3. Critical area. Design to 72 deg F (22.2 deg C) dry bulb and 50% RH for indoor design cooling conditions, and 68 deg F (20 deg C) dry bulb and 40% RH for indoor design heating conditions. Temperature and relative humidity operating ranges must be 70 deg F (21.1 deg C) to 74 deg F (23.3 deg C) and 45% RH to 53% RH for indoor cooling conditions, and 66 deg F (18.9 deg C) to 70 deg F (21.1 deg C) and 37% RH to 45% RH for indoor heating conditions.	
Fire Protection and Life Safety	Provide per Chapter 3 & 4.	
Power	Provide per Chapter 3.	
Lighting	Provide per Chapter 3 with the additions of SL, 5 - 25 fc (50 to 250 lux) ambient, 50 fc (500 lux) task, bi-level or multi-level switching. and occupancy sensors.	
Communication	Telephone	
	Data	
	CATV	
Security	IDS	Provide per Chapters 3 & 4.
	ACS	Provide per Chapters 3 & 4.
	ССТУ	Provide per Chapters 3 & 4.
Acoustics		
Furnishings and Equipment	Storage cabinets, as required.	
Special Requirements	Restricted access. Provide open floor space for larger artifacts.	
Adjacencies/Location within Facility	Artifact - Storage Areas.	

# Table E-38 HRF – Artifact - Classified Storage

	For use duri	For use during project execution by the appropriate Service agency	
Occupancy	Staff		
	Other		
Min. net ft <sup>2</sup> (m <sup>2</sup> )			

Description / Usage	Artifact - M/o	apons Storage. Historic weapons and inert ordinance
Description / Usage	storage vault.	
Ceiling Height	12 ft. (3.7 m) clear minimum.	
Windows	12 11. (3.7 11)	
		air 2 ft = 6 in ab (1.0m) wide v 10 ft (2.0m) bigh
Doors		air 3 ft 6 inch (1.0m) wide x 10 ft. (3.0m) high.
Interior Construction /	High-density	mobile shelving, as required.
Built-In Equipment	147.11	Deint - ennehellte tin Geiste
Finishes	Walls	Paint - eggshell/satin finish.
	Floor	Sealed concrete.
	Base	Resilient.
	Ceiling	Exposed structure - paint.
Plumbing HVAC		Chapter 3. Critical area. Design to 72 deg F (22.2 deg C)
	dry bulb and 50% RH for indoor design cooling conditions, and 68 deg F (20 deg C) dry bulb and 40% RH for indoor design heating conditions. Temperature and relative humidity operating ranges must be 70 deg F (21.1 deg C) to 74 deg F (23.3 deg C) and 45% RH to 53% RH for indoor cooling conditions, and 66 deg F (18.9 deg C) to 70 deg F (21.1 deg C) and 37% RH to 45% RH for indoor heating conditions. Coordinate locations of temperature and humidity data loggers with end user.	
Fire Protection and Life Safety	Provide per Chapter 3 & 4.	
Power	Provide per Chapter 3 with the addition of cable reels.	
Lighting	Provide per Chapter 3 with the addition of SL, 15 fc (150 lux) ambient and 30 fc (300 lux) task, multi-level switching, and occupancy sensors.	
Communication	Telephone	
	Data	
	CATV	
Security	IDS	Provide per Chapter 3 & 4.
	ACS	Provide per Chapter 3 & 4.
	ССТУ	Provide per Chapter 3 & 4.
Acoustics		
Furnishings and Equipment	Weapons storage cabinets, as required. Work table. Provide open floor space for larger weapons.	
Special Requirements	Restricted access. Vault construction.	
Adjacencies/Location within Facility		apons Work/Research Area.

	For use duri	For use during project execution by the appropriate Service agency	
Occupancy	Staff		
	Other		
Min. net ft <sup>2</sup> (m <sup>2</sup> )			

Table E-40 HRF – Artifact –	Weapons Work/Research Area
-----------------------------	----------------------------

Description / Usage	Artifact Colle	oction Washans Wark/Passarch Area, Space outfitted for		
Description / Usage	Artifact Collection - Weapons Work/Research Area. Space outfitted for maintainance of weapons.			
Coiling Upight				
Ceiling Height	12 11. (3.7 11)	12 ft. (3.7 m) clear minimum.		
Windows		a = 26 (10 m) (10 m) (10 m) (10 m) (10 m)		
Doors	Oversize - P	air 3 ft 6 inch (1.0m) wide x 10 ft. (3.0m) high.		
Interior Construction /				
Built-In Equipment		Delate a success all face the Carlada		
Finishes	Walls	Paint - eggshell/satin finish.		
	Floor	Sealed concrete.		
	Base	Resilient.		
	Ceiling	Exposed structure - painted.		
Plumbing HVAC		Chapter 3. Critical area. Design to 72 deg F (22.2 deg C)		
	dry bulb and 50% RH for indoor design cooling conditions, and 68 deg F (20 deg C) dry bulb and 40% RH for indoor design heating conditions. Temperature and relative humidity operating ranges must be 70 deg F (21.1 deg C) to 74 deg F (23.3 deg C) and 45% RH to 53% RH for indoor cooling conditions, and 66 deg F (18.9 deg C) to 70 deg F (21.1 deg C) and 37% RH to 45% RH for indoor heating conditions. Coordinate locations of temperature and humidity data loggers with end user. Provide fume hood.			
Fire Protection and Life Safety	Provide per Chapter 3 & 4.			
Power	Provide per Chapter 3 with the addition of cable reels.			
Lighting	Provide per Chapter 3 with the addition of SL, 15 fc (150 lux) ambient, 50 fc ( 500 lux) task, and multi-level switching.			
Communication	Telephone	Provide per Chapter 3.		
	Data	Provide per Chapter 3.		
	CATV			
Security	IDS	Provide per Chapter 3 & 4.		
	ACS	Provide per Chapter 3 & 4.		
	ССТУ	Provide per Chapter 3 & 4.		
Acoustics				
Furnishings and	Provide work	station and storage for weapons specialist. Provide		
Equipment	chemical/flammable storage cabinets, as required.			
Special Requirements	Provide cipher lock on entry door. Verify required security and construction level to meet the requirements of this space. Reference OPNAVINST 5530.13C			
Adjacencies/Location within Facility	Artifact - Weapons Storage.			

	For use during project execution by the appropriate Service agency	
Occupancy	Staff	
	Other	
Min. net ft <sup>2</sup> (m <sup>2</sup> )		

Departmention / Hoogo	Artifact Dha	to Room Space for imaging documentation of chiests	
Description / Usage	Artifact - Photo Room. Space for imaging documentation of objects.		
Ceiling Height	12 ft. (3.7m) clear minimum.		
Windows			
Doors	Overhead co	iling door - 10 ft (3.0m) x 10 ft. (3.0m).	
Interior Construction /			
Built-In Equipment			
Finishes	Walls	Paint - eggshell/satin finish (dark gray).	
	Floor	Resilient or sealed concrete (dark gray).	
	Base	Resilient (dark gray).	
	Ceiling	Exposed structure - painted dark gray.	
Plumbing			
HVAC	Provide per Chapter 3. Critical area. Design to 72 deg F (22.2 deg C) dry bulb and 50% RH for indoor design cooling conditions, and 68 deg F (20 deg C) dry bulb and 40% RH for indoor design heating conditions. Temperature and relative humidity operating ranges must be 70 deg F (21.1 deg C) to 74 deg F (23.3 deg C) and 45% RH to 53% RH for indoor cooling conditions, and 66 deg F (18.9 deg C) to 70 deg F (21.1 deg C) and 37% RH to 45% RH for indoor heating conditions.		
Fire Protection and Life Safety	Provide per Chapter 3 & 4.		
Power	Provide per Chapter 3. Provide dedicated power circuits required for photographic lighting.		
Lighting	Provide per Chapter 3 with the addition of SL, 5 fc ( 50 lux) ambient, 50 fc (500 lux) task, and dimmable controls.		
Communication	Telephone	Provide per Chapter 3.	
	Data	Provide per Chapter 3.	
	CATV		
Security	IDS	Provide per Chapter 3 & 4	
	ACS	Provide per Chapter 3 & 4	
	ССТУ	Provide per Chapter 3 & 4	
Acoustics	1		
Furnishings and Equipment			
Special Requirements	3-D scanner.		
Adjacencies/Location	Artifact - Storage Areas, Artifact - Loan Object Processing, Artifact -		
-	Accessioning/Decontamination.		

	For use during project execution by the appropriate Service agency	
Occupancy	Staff	
	Other	
Min. net ft <sup>2</sup> (m <sup>2</sup> )		

Description / Usage	Artifact - Artifact Loan Processing. Artifact receiving, cleaning and		
	packing for loans.		
Ceiling Height	12 ft. (3.7m) clear minimum.		
Windows			
Doors	Oversize - Pa	air 3 ft 6 inch (1.0m) wide x 10 ft. (3.0m) high	
Interior Construction /			
Built-In Equipment			
Finishes	Walls	Paint - eggshell/satin finish.	
	Floor	Sealed concrete.	
	Base	Resilient.	
	Ceiling	Exposed structure - paint.	
Plumbing			
HVAC	Provide per Chapter 3. Critical area. Design to 70 deg F (21.1 deg C) dry bulb and 50% RH for indoor design cooling conditions, and 68 deg F (20 deg C) dry bulb and 42% RH for indoor design heating conditions. Temperature and relative humidity operating ranges must be 68 deg F (20 deg C) to 72 deg F (22.2 deg C) and 45% RH to 53% RH for indoor cooling conditions, and 66 deg F (18.9 deg C) to 70 deg F (21.1 deg C) and 40% RH to 45% RH for indoor heating conditions.		
Fire Protection and Life Safety	Provide per Chapter 3 & 4.		
Power	Provide per Chapter 3 with the addition of cable reels and local power panels.		
Lighting	Provide per Chapter 3 with the addition of SL, 15 fc (150 lux) ambient and 75 fc (750 lux) task, dimmable controls, and occupancy sensors.		
Communication	Telephone	Provide per Chapter 3.	
	Data	Provide per Chapter 3.	
	CATV		
Security	IDS	Provide per Chapter 3 & 4	
	ACS	Provide per Chapter 3 & 4	
	CCTV	Provide per Chapter 3 & 4	
Acoustics			
Furnishings and	Work tables	(stainless steel), stools, shelving and storage cabinets, as	
Equipment	required.		
Special Requirements	Scanner.		
Adjacencies/Location		contamination, Artifact - Accessioning, Artifact - Photo	
within Facility			
	Room, Artifact - Storage Areas.		

# Table E-42 HRF – Artifact – Artifact Loan Processing

	For use during project execution by the appropriate Service agency	
Occupancy	Staff	
	Other	
Min. net ft <sup>2</sup> (m <sup>2</sup> )		

Description / Heave	Autifact Dec	enterningtion Deem Deem for inclution of incoming	
Description / Usage	Artifact - Decontamination Room. Room for isolation of incoming		
	artifacts which may contain hazardous materials (i.e.; radium) and/or		
	pest infestation.		
Ceiling Height	20 ft. (6.1m)	clear minimum.	
Windows			
Doors		iling door - 12 ft. (3.7m) x 12 ft. (3.7m)	
Interior Construction /	Pallet racks,	as required.	
Built-In Equipment			
Finishes	Walls	Paint - eggshell/stain finish.	
	Floor	Sealed concrete.	
	Base	Resilient.	
	Ceiling	Exposed structure - paint.	
Plumbing			
HVAC	Provide per C	Chapter 3.	
Fire Protection and Life	-	Chapter 3 & 4.	
Safety			
Power	Provide per Chapter 3 with the addition of cable reels.		
Lighting	Provide per Chapter 3 with the additions of SL, 5 - 25 fc (50 to 250 lux)		
99	ambient, 50 fc (500 lux) task, bi-level or multi-level switching. and		
	occupancy sensors.		
Communication	Telephone Provide per Chapter 3.		
	Data Provide per Chapter 3.		
	CATV	· · ·	
Security	IDS		
	ACS		
	ССТУ		
Acoustics			
Furnishings and	Storage cabi	note and chalving as required. Large work tables, stools	
	Storage cabinets and shelving, as required. Large work tables, stools,		
Equipment	hazaradous material containers, as required.		
Special Requirements	Shipping/Doc	naiving Artifact Storage Areas	
Adjacencies/Location	Shipping/Receiving, Artifact - Storage Areas.		
within Facility	For use during project execution by the appropriate Corvice errors		
0	For use during project execution by the appropriate Service agency		
Occupancy	Staff		
2 2	Other		
Min. net ft <sup>2</sup> (m <sup>2</sup> )			

Table E-44	HRF – A	rtifact –	Accessioning	Area
------------	---------	-----------	--------------	------

Description / Usage	Artifact - Acc	essioning Area. Holding area for incoming artifacts.		
		ç ç ç		
Ceiling Height	15 ft. (4.6m) clear minimum.			
Windows				
Doors	Overhead co	iling door - 12 ft (3.7m) x 12 ft (3.7m).		
Interior Construction /				
Built-In Equipment				
Finishes	Walls	Paint - eggshell/satin finish.		
	Floor	Sealed concrete.		
	Base	Resilient.		
	Ceiling	Exposed structure - painted.		
Plumbing				
HVAC	Provide per Chapter 3. Critical area. Design to 70 deg F (21.1 deg C) dry bulb and 50% RH for indoor design cooling conditions, and 68 deg F (20 deg C) dry bulb and 42% RH for indoor design heating conditions. Temperature and relative humidity operating ranges must be 68 deg F (20 deg C) to 72 deg F (22.2 deg C) and 45% RH to 53% RH for indoor cooling conditions, and 66 deg F (18.9 deg C) to 70 deg F (21.1 deg C) and 40% RH to 45% RH for indoor heating conditions.			
Fire Protection and Life Safety	Provide per Chapter 3 & 4.			
Power	Provide per Chapter 3 with the addition of cable reels.			
Lighting	Provide per Chapter 3 with the additions of SL, 15 fc (150 lux) ambient, 30 fc (300 lux) task, and bi-level or multi-level switching.			
Communication	Telephone	Provide per Chapter 3.		
	Data	Provide per Chapter 3.		
	CATV			
Security	IDS	Provide per Chapter 3 & 4.		
	ACS	Provide per Chapter 3 & 4.		
	ССТУ	Provide per Chapter 3 & 4.		
Acoustics				
Furnishings and Equipment	Large work tables, stools, filing, storage as required.			
Special Requirements	1			
Adjacencies/Location within Facility	Artifact - Storage Areas, Shipping/Receiving.			

	For use during project execution by the appropriate Service agency	
Occupancy	Staff	
	Other	
Min. net ft <sup>2</sup> (m <sup>2</sup> )		

Description / Usage	Artifact - Workshop. General work area to include mount making. OPTION: May include provision for paint spray booth for conservation, if required by exhibit designers.		
Ceiling Height	12 ft. (3.7m) clear minimum.		
Windows			
Doors	Oversize - Pair 3 ft 6 inch (1.0m) wide x 10 ft. (3.0m) high.		
Interior Construction / Built-In Equipment			
Finishes	Walls	Paint - eggshell/satin finish.	
	Floor	Sealed concrete.	
	Base	Resilient.	
	Ceiling	Exposed structure - paint.	
Plumbing			
HVAC	Provide per Chapter 3. If paint spray booth is required, provide exhaust system for removal of fumes. Provide snorkel type localized exhaust systems with articulating arms that can be adjusted and manually set to desired positions of users where required for equipment below.		
Fire Protection and Life Safety	Provide per Chapter 3 & 4. NFPA 30 as applicable.		
Power	Provide per Chapter 3 with the addition of cable reels and local power panels.		
Lighting	Provide per Chapter 3 with the addition of an avg. of 50 fc (500 lux) ambient, daylighting, and bi-level or multi-level switching.		
Communication	Telephone	Provide per Chapter 3.	
	Data	Provide per Chapter 3.	
	CATV		
Security	IDS	Provide per Chapter 3 & 4.	
	ACS	Provide per Chapter 3 & 4.	
	ссти	Provide per Chapter 3 & 4.	
Acoustics		<u> </u>	
Furnishings and Equipment	Miter saw, power and hand tools, workbench, stools.		
Special Requirements			
Adjacencies/Location within Facility	Artifact - Loan Processing, Shipping/Receiving.		

# Table E-45 HRF – Artifact – Workshop

	For use during project execution by the appropriate Service agency	
Occupancy	Staff	
	Other	
Min. net ft <sup>2</sup> (m <sup>2</sup> )		

Description / Hears	Artifact Chi	
Description / Usage	Artifact - Shipping/Receiving.	
Ceiling Height	20 ft. (6.1m) clear minimum.	
Windows		
Doors	Overhead co	iling door - 12 ft (3.7m) x 12 ft. (3.7m).
Interior Construction /	Pallet racks,	as required.
Built-In Equipment		
Finishes	Walls	Epoxy paint - eggshell/satin finish.
	Floor	Sealed concrete.
	Base	Resilient.
	Ceiling	Exposed structure - paint.
Plumbing		
HVAC	Provide per Chapter 3. Critical area. Design to 72 deg F (22.2 deg C) dry bulb and 50% RH for indoor design cooling conditions, and 68 deg F (20 deg C) dry bulb and 40% RH for indoor design heating conditions. Temperature and relative humidity operating ranges must be 70 deg F (21.1 deg C) to 74 deg F (23.3 deg C) and 45% RH to 53% RH for indoor cooling conditions, and 66 deg F (18.9 deg C) to 70 deg F (21.1 deg C) and 37% RH to 45% RH for indoor heating conditions.	
Fire Protection and Life Safety	Provide per Chapter 3 & 4.	
Power	Provide per Chapter 3.	
Lighting	Provide per Chapter 3 with the addition of an avg. 30 fc (300 lux) ambient.	
Communication	Telephone	
	Data	
	CATV	
Security	IDS	Provide per Chapter 3 & 4.
	ACS	Provide per Chapter 3 & 4.
	ССТУ	Provide per Chapter 3 & 4.
Acoustics	1	
Furnishings and Equipment	Work tables,	stools. Shelving, as required.
Special Requirements	1	
Adjacencies/Location within Facility	Artifact - Accessioning, Artifact - Storage Areas.	

# Table E-46 HRF – Artifact – Shipping/Receiving Room

	For use during project execution by the appropriate Service agency	
Occupancy	Staff	
	Other	
Min. net ft <sup>2</sup> (m <sup>2</sup> )		

Table E-47	HRF –	Artifact -	Equipme	nt Storage
------------	-------	------------	---------	------------

Description / Usage	Artifact - Equ	ipment Storage Area. Storage for forklift, pallet jacks,
Description / Usage	carts, etc.	
Ceiling Height	15 ft. (4.6m) clear minimum.	
Windows		
Doors	Overhead co	iling door - 12 ft. (3.7m) x 12 ft. (3.7m).
Interior Construction /		· · · · · · ·
Built-In Equipment		
Finishes	Walls	Epoxy paint - eggshell/satin finish.
	Floor	Sealed concrete.
	Base	Resilient.
	Ceiling	Exposed structure - paint.
Plumbing		
HVAC	Provide per (	Chapter 3.
Fire Protection and Life	Provide per (	Chapter 3 & 4.
Safety		
Power	Provide per (	Chapter 3.
Lighting	Provide per (	Chapter 3.
Communication	Telephone	
	Data	
	CATV	
Security	IDS	Provide per Chapter 3 & 4.
	ACS	Provide per Chapter 3 & 4.
	ССТУ	Provide per Chapter 3 & 4.
Acoustics		
Furnishings and		
Equipment		
Special Requirements		
Adjacencies/Location	Loading Doc	k.
within Facility		
	For use during project execution by the appropriate Service agency	
Occupancy	Staff	
	Other	
Min. net ft <sup>2</sup> (m <sup>2</sup> )		

Table E-48	HRF – Artifact –	Supply Storage
------------	------------------	----------------

Description / Hoogo	Artifact Sup	nhy Storogo
Description / Usage	Artifact - Supply Storage.	
Ceiling Height	12 ft. (3.7m) clear minimum.	
Windows		
Doors	Oversize - Pa	air 3 ft 6 inch (1.0m) wide x 10 ft. (3.0m) high.
Interior Construction /		
Built-In Equipment		
Finishes	Walls	Paint - eggshell/satin finish.
	Floor	Sealed concrete.
	Base	Resilient.
	Ceiling	Exposed structure - painted.
Plumbing		
HVAC	Provide per C	Chapter 3.
Fire Protection and Life	Provide per C	Chapter 3 & 4.
Safety		
Power	Provide per C	Chapter 3.
Lighting	Provide per C	Chapter 3.
Communication	Telephone	
	Data	
	CATV	
Security	IDS	
	ACS	
	ССТУ	
Acoustics		
Furnishings and	Shelving and storage cabinets, as required.	
Equipment	Ũ	
Special Requirements		
Adjacencies/Location	Artifact - Processing Areas, Artifact - Storage Areas, Artifact -	
within Facility	Accessioning.	
	For use during project execution by the appropriate Service agency	
Occupancy	Staff	
	Other	
Min. net ft <sup>2</sup> (m <sup>2</sup> )		

Description / Usage	Artifact - Exte	erior Storage Pad. Covered area for larger macro artifact
Description / Usage	storage.	
Coiling Hoight	Exposed - 20 ft (6.1m) clear minimum.	
Ceiling Height	Exposed - 20	
Windows	Drevide reere	annal daara ta Chinning/Daasining and Maana Artifast
Doors		onnel doors to Shipping/Receiving and Macro Artifact
	Storage area	
Interior Construction /		
Built-In Equipment		
Finishes	Walls	
	Floor	Reinforced concrete slab for heavy objects.
	Base	
	Ceiling	
Plumbing	Provide per C	Chapter 3 and 4. Provide hose bibbs and drains. Provide
	freeze proof	hydrants in lieu of hose bibbs where climate demands.
	Connect drai	ns to separate chemical containment system that includes
	holding tank(	s) for Underwater Archaeology.
HVAC		
Fire Protection and Life	Provide per 0	Chapter 3.
Safety		
Power	Provide per Chapter 3.	
Lighting	Provide per Chapter 3 with the addition of 0.6 fc ( 6 lux) and occupancy	
99	sensor with integrated photocell.	
Communication	Telephone	
	Data	
	CATV	
Socurity	IDS	
Security		
	ACS	
	ССТУ	
Acoustics		
Furnishings and		
Equipment		
Special Requirements	Provide truck access.	
Adjacencies/Location	Shipping/Receiving, Artifact - Macro Artifact Storage.	
within Facility		
	For use during project execution by the appropriate Service agency	
Occupancy	Staff	
	Other	
Min. net ft <sup>2</sup> (m <sup>2</sup> )		

# Table E-50 HRF - Art – Office Space

Description / Usage	Art - Office Space. Open office area to accommodate Art staff and associated office functions. This space may be combined with Art - Processing Area. May include wall space for artwork display area associated with loan check-out.		
Ceiling Height	9 ft. (2.7m) m	iinimum	
Windows	Provide, if po	ssible, for views and daylighting.	
Doors	· · ·		
Interior Construction /			
Built-In Equipment			
Finishes	Walls	Paint - eggshell/satin finish.	
	Floor	Carpet tile.	
	Base	Resilient.	
	Ceiling	ACT.	
Plumbing		<u>ı</u> -	
HVAC	Provide per C	Chapter 3.	
Fire Protection and Life	Provide per C	·	
Safety			
Power	Provide per C	Chapter 3	
Lighting		Chapter 3 with the addition of SL, 5 - 25 fc, (50 to 250 lux)	
	ambient and 50 fc (750 lux) task, daylighting, dimmability, and		
	occupancy sensors.		
Communication	Telephone         Provide per Chapter 3.		
Communication	Data	Provide per Chapter 3.	
Coouritu	-		
Security	IDS		
	ACS		
	CCTV		
Acoustics			
Furnishings and	Workstations	, ergonomic task chairs, task lighting, side chairs, filing and	
Equipment	storage.		
Special Requirements	•	Include space for required copier, printers, scanners and any common	
	storage requi	storage requirements.	
Adjacencies/Location	Art - Process	Art - Processing Area, Art - Storage, Near Shipping/Receiving.	
within Facility			
	For use duri	ng project execution by the appropriate Service agency	
Occupancy	Staff		
	Other		
Min. net ft <sup>2</sup> (m <sup>2</sup> )			

Table E-51	HRF – Art – Artist-in	-Residence
------------	-----------------------	------------

Description / Usage	$\Lambda rt = \Lambda rtict(c)$	-in-Residence Space for Nawy staff artist(s) to produce	
Description / Usage	Art - Artist(s)-in-Residence. Space for Navy staff artist(s) to produce artwork.		
Coiling Hoight			
Ceiling Height	9 ft. (2.7m) minimum.		
Windows	Provide for v	iews and daylighting necessary for art production.	
Doors			
Interior Construction /	Casework to	include sink and base/wall cabinets for storage.	
Built-In Equipment			
Finishes	Walls	Paint - eggshell/satin finish.	
	Floor	Resilient or sealed concrete.	
	Base	Resilient.	
	Ceiling	ACT.	
Plumbing	Provide per (	Chapter 3. Provide a stainless steel sink with hot and cold	
	water supply	and a cleanout.	
HVAC	Provide per (	Chapter 3. Verify if exhaust system is required for removal	
	of potential f	umes created in this space from paints and solvents.	
Fire Protection and Life	Provide per (	Chapter 3.	
Safety			
Power	Provide per Chapter 3 with the addition of cable reels.		
Lighting	Provide per Chapter 3 with the addition of SL, 5 - 25 fc, (50 to 250 lux)		
	ambient and 50 fc (500 lux) task, daylighting, dimmability, and		
	occupancy sensors.		
Communication	Telephone         Provide per Chapter 3.		
	Data	Provide per Chapter 3.	
	CATV	· · ·	
Security	IDS		
	ACS		
	ССТУ		
Acoustics		l	
Furnishings and	Cabinets for art supply storage, work tables, stools, flammable locker,		
Equipment		omic task chair, easel, task lighting.	
Special Requirements			
Adjacencies/Location	Art Gallery, Art - Office Space.		
within Facility		art - Onice Space.	
0		ing project execution by the appropriate Service agency	
Occupancy	Staff		
2 3	Other		
Min. net ft <sup>2</sup> (m <sup>2</sup> )			

### Table E-52 HRF – Art – Break Area

Description / Usage	Art - Break Area. Space used for breaks and lunches. Includes		
	kitchenette for storage, warming and minimal prep of food and area for		
	seating/tables.		
Ceiling Height	9 ft. (2.7m) m		
Windows	Provide, if po	ssible, for exterior views and daylighting.	
Doors			
Interior Construction /	Casework to	include sink and base/wall cabinets.	
Built-In Equipment			
Finishes	Walls	Paint - eggshell/satin finish.	
	Floor	Resilient.	
	Base	Resilient.	
	Ceiling	ACT.	
Plumbing	Provide per 0	Chapter 3. Provide a stainless steel sink with hot and cold	
_	water supply	and a cleanout. Provide a water connection for icemaker	
	at refrigerato	r.	
HVAC	Provide per 0	Chapter 3.	
Fire Protection and Life	Provide per 0	Chapter 3.	
Safety			
Power	Provide per 0	Chapter 3.	
Lighting	Provide per 0	Chapter 3.	
Communication	Telephone         Provide per Chapter 3.		
	Data	Provide per Chapter 3.	
	CATV		
Security	IDS		
	ACS		
	ССТУ		
Acoustics			
Furnishings and	Refrigerator,	Refrigerator, countertop microwave, coffee maker, tables, chairs,	
Equipment	recycling and trash containers.		
Special Requirements	Vending machines.		
Adjacencies/Location	Art - Office S	pace.	
within Facility			
	For use during project execution by the appropriate Service agency		
Occupancy	Staff		
	Other		
Min. net ft <sup>2</sup> (m <sup>2</sup> )			

Description / Usage	Art - Framing Room. Space to fabricate and assemble frames.		
Ceiling Height	12 ft. (3.7m) clear minimum.		
Windows			
Doors	Oversize - Pa	air 3 ft 6 inch (1.0m) wide x 10 ft. (3.0m) high.	
Interior Construction /			
Built-In Equipment			
Finishes	Walls	Paint - eggshell/satin finish.	
	Floor	Sealed concrete.	
	Base	Resilient.	
	Ceiling	Exposed structure - paint.	
Plumbing	-	Chapter 3. Provide emergency eyewash station.	
HVAC	of potential fu Provide snor that can be a	Provide per Chapter 3. Verify if exhaust system is required for removal of potential fumes created in this space from paints and solvents. Provide snorkel type localized exhaust systems with articulating arms that can be adjusted and manually set to desired positions of users where required for equipment below.	
Fire Protection and Life	Provide per 0	Chapter 3 & 4.	
Safety			
Power	Provide per Chapter 3 with the addition of cable reels and local power panels.		
Lighting	Provide per Chapter 3 with the addition of SL, 5 - 25 fc (50 to 250 lux) ambient, 50 fc (500 lux) task, and bi-level or multi-level switching.		
Communication	Telephone		
	Data		
	CATV		
Security	IDS	Provide per Chapter 3 & 4	
	ACS	Provide per Chapter 3 & 4	
	ССТУ	Provide per Chapter 3 & 4	
Acoustics			
Furnishings and	Tables stool	s, workbench, storage for moldings and other framing	
Equipment	supplies, mitre saw, dry mount press, frame chopper.		
Special Requirements			
Adjacencies/Location	Artist-in-Residence, Shipping.		
within Facility			
	For use during project execution by the appropriate Service agency		
Occupancy	Staff		
	Other		
Min. net ft <sup>2</sup> (m <sup>2</sup> )			

## Table E-53 HRF – Art – Framing Room

Table E-54	HRF –	Art –	Processing	Area
------------	-------	-------	------------	------

Description / Hoors	Art Drocco	ing Aroo	
Description / Usage	Art - Processing Area		
Ceiling Height	12 ft. (3.7m) clear minimum.		
Windows			
Doors	Oversize - Pa	air 3 ft 6 inch (1.0m) wide x 10 ft. (3.0m) high.	
Interior Construction /			
Built-In Equipment			
Finishes	Walls	Paint - eggshell/satin finish.	
	Floor	Sealed concrete.	
	Base	Resilient.	
	Ceiling	Exposed structure - painted.	
Plumbing			
HVAC	Provide per Chapter 3. Critical area. Design to 72 deg F (22.2 deg C) dry bulb and 50% RH for indoor design cooling conditions, and 68 deg F (20 deg C) dry bulb and 40% RH for indoor design heating conditions. Temperature and relative humidity operating ranges must be 70 deg F (21.1 deg C) to 74 deg F (23.3 deg C) and 45% RH to 53% RH for indoor cooling conditions, and 66 deg F (18.9 deg C) to 70 deg F (21.1 deg C) and 37% RH to 45% RH for indoor heating conditions.		
Fire Protection and Life	Provide per Chapter 3 & 4.		
Safety Power	Drovido por (	Chapter 2 with the addition of eable reals	
	Provide per Chapter 3 with the addition of cable reels.		
Lighting	Provide per Chapter 3 with the additions of SL, 5 - 25 fc (50 to 250 lux) ambient, 50 fc (500 lux) task, bi-level or multi-level switching. and occupancy sensors.		
Communication	Telephone	Provide per Chapter 3.	
	Data	Provide per Chapter 3.	
	CATV		
Security	IDS	Provide per Chapter 3 & 4	
	ACS	Provide per Chapter 3 & 4	
	ссти	Provide per Chapter 3 & 4	
Acoustics		,	
Furnishings and Equipment	Large work tables, storage as required.		
Special Requirements	Provide space for digitizers and scanners, as required.		
Adjacencies/Location	Art - Storage, Art - Accessioning.		
within Facility			

	For use during project execution by the appropriate Service agency	
Occupancy	Staff	
	Other	
Min. net ft <sup>2</sup> (m <sup>2</sup> )		

Description / Usage	Art - Accessi	oning Area. Intake area for artwork.	
Ceiling Height	12 ft. (3.7m) clear minimum to accommodate larger art.		
Windows			
Doors	Oversize - Pa	air 3 ft 6 inch (1.0m) wide x 10 ft. (3.0m) high.	
Interior Construction /			
Built-In Equipment			
Finishes	Walls	Paint - eggshell/satin finish.	
	Floor	Sealed concrete.	
	Base	Resilient.	
	Ceiling	Exposed structure - paint.	
Plumbing			
HVAC	Provide per Chapter 3. Critical area. Design to 72 deg F (22.2 deg C) dry bulb and 50% RH for indoor design cooling conditions, and 68 deg F (20 deg C) dry bulb and 40% RH for indoor design heating conditions. Temperature and relative humidity operating ranges must be 70 deg F (21.1 deg C) to 74 deg F (23.3 deg C) and 45% RH to 53% RH for indoor cooling conditions, and 66 deg F (18.9 deg C) to 70 deg F (21.1 deg C) and 37% RH to 45% RH for indoor heating conditions.		
Fire Protection and Life Safety	Provide per Chapter 3 & 4.		
Power	Provide per Chapter 3 with the addition of cable reels.		
Lighting	Provide per Chapter 3 with the additions of SL, 5 - 25 fc (50 to 250 lux) ambient, 50 fc (500 lux) task, bi-level or multi-level switching. and occupancy sensors.		
Communication	Telephone	Provide per Chapter 3.	
	Data	Provide per Chapter 3.	
	CATV		
Security	IDS	Provide per Chapter 3 & 4	
,	ACS	Provide per Chapter 3 & 4	
	ССТУ	Provide per Chapter 3 & 4	
Acoustics		· · · ·	
Furnishings and Equipment	Large work ta	ables, filing, storage as required.	
Special Requirements			
Adjacencies/Location within Facility	Art - Processing, Loading Dock.		

## Table E-55 HRF – Art – Accessioning Area

	For use during project execution by the appropriate Service agency	
Occupancy	Staff	
	Other	
Min. net ft <sup>2</sup> (m <sup>2</sup> )		

Table E-56	HRF –	Art – Storage
------------	-------	---------------

Description / Usage	Art - Storago	. Storage space for artwork. May include wall space for
Description / Usage	artwork display area associated with loan check-out.	
Ceiling Height	12 ft. (3.7m) clear minimum	
	12 11. (3.711)	
Windows		air 2 ft Circh (1.0m) wide $x (10 ft (2.0m)$ high
Doors		air 3 ft 6 inch (1.0m) wide x 10 ft. (3.0m) high.
Interior Construction /	Art storage u	inits, if mobile high density system.
Built-In Equipment		
Finishes	Walls	Paint - eggshell/satin finish.
	Floor	Sealed concrete.
	Base	Resilient.
	Ceiling	Exposed structure - paint.
Plumbing HVAC		
	Provide per Chapter 3. Critical area. Design to 72 deg F (22.2 deg C) dry bulb and 50% RH for indoor design cooling conditions, and 68 deg F (20 deg C) dry bulb and 40% RH for indoor design heating conditions. Temperature and relative humidity operating ranges must be 70 deg F (21.1 deg C) to 74 deg F (23.3 deg C) and 45% RH to 53% RH for indoor cooling conditions, and 66 deg F (18.9 deg C) to 70 deg F (21.1 deg C) and 37% RH to 45% RH for indoor heating conditions. Coordinate locations of temperature and humidity data loggers with end user.	
Fire Protection and Life Safety	Provide per Chapter 3 & 4.	
Power	Provide per Chapter 3.	
Lighting	Provide per Chapter 3 with the additions of SL, 5 - 25 fc (50 to 250 lux) ambient, 30 fc (300 lux) task, and bi-level or multi-level switching. Provide display area lighting per chapter 4 museum exhibit requirements.	
Communication	Telephone	
	Data	
	CATV	
Security	IDS	Provide per Chapter 3 & 4
· · · · · · · · · · · · · · · · · · ·	ACS	Provide per Chapter 3 & 4
	ССТУ	Provide per Chapter 3 & 4
Acoustics		
Furnishings and Equip.	Art Storage I	Jnits, if freestanding. Flat files for unframed prints.
Special Requirements	Mobile bin-type storage units or vertical hanging units. Provide varying bin sizes to accommodate varying artwork formats.	
Adjacencies/Location within Facility	Art - Processing, Loading Dock.	

	For use during project execution by the appropriate Service agency	
Occupancy	Staff	
	Other	
Min. net ft <sup>2</sup> (m <sup>2</sup> )		

Description / Usage	Art - Secure	Storage. Locked secure space for designated artwork.
Ceiling Height	12 ft. (3.7m) clear minimum.	
Windows		
Doors	Oversize - Pa	air 3 ft 6 inch (1.0m) wide x 10 ft. (3.0m) high.
Interior Construction /	Art storage u	nits, if mobile high-density system.
Built-In Equipment		
Finishes	Walls	Paint - eggshell/satin finish.
	Floor	Sealed concrete.
	Base	Resilient.
	Ceiling	Exposed structure - paint.
Plumbing		
HVAC	Provide per Chapter 3. Critical area. Design to 72 deg F (22.2 deg C) dry bulb and 50% RH for indoor design cooling conditions, and 68 deg F (20 deg C) dry bulb and 40% RH for indoor design heating conditions. Temperature and relative humidity operating ranges must be 70 deg F (21.1 deg C) to 74 deg F (23.3 deg C) and 45% RH to 53% RH for indoor cooling conditions, and 66 deg F (18.9 deg C) to 70 deg F (21.1 deg C) and 37% RH to 45% RH for indoor heating conditions.	
Fire Protection and Life Safety	Provide per 0	Chapter 3 & 4.
Power	Provide per C	Chapter 3.
Lighting	Provide per Chapter 3 with the additions of SL, 5 - 25 fc (50 to 250 lux) ambient and bi-level switching.	
Communication	Telephone	
	Data	
	CATV	
Security	IDS	Provide per Chapter 3 & 4
-	ACS	Provide per Chapter 3 & 4
	ССТУ	Provide per Chapter 3 & 4
Acoustics	1	, · · ·
Furnishings and	Art Storage L	Inits, if freestanding. Flat files for unframed prints.
Equipment		
Special Requirements		pe storage units or vertical hanging units. Provide varying
		ccommodate varying artwork formats.
Adjacencies/Location within Facility	Art - Storage.	

## Table E-57 HRF – Art – Secure Storage

	For use during project execution by the appropriate Service agency	
Occupancy	Staff	
	Other	
Min. net ft <sup>2</sup> (m <sup>2</sup> )		

Description / Usage	Art - Crate St	torage. Area for storage and assembly of crating materials.
Ceiling Height	12 ft. (3.7m) clear minimum.	
Windows		
Doors	Oversize - Pa	air 3 ft 6 inch (1.0m) wide x 10 ft. (3.0m) high.
Interior Construction /		
Built-In Equipment		
Finishes	Walls	Paint - eggshell/satin finish.
	Floor	Sealed concrete.
	Base	Resilient.
	Ceiling	Exposed structure - paint.
Plumbing		
HVAC	Provide per 0	Chapter 3.
Fire Protection and Life	Provide per 0	Chapter 3 & 4.
Safety		
Power	Provide per 0	Chapter 3.
Lighting	Provide per 0	Chapter 3.
Communication	Telephone	
	Data	
	CATV	
Security	IDS	Provide per Chapter 3 & 4.
	ACS	Provide per Chapter 3 & 4.
	ссти	Provide per Chapter 3 & 4.
Acoustics		
Furnishings and		
Equipment		
Special Requirements	Approximate	same size as Art - Storage.
Adjacencies/Location	Shipping/Red	ceiving, Loading Dock
within Facility		
	For use during project execution by the appropriate Service agency	
Occupancy	Staff	
	Other	
Min. net ft <sup>2</sup> (m <sup>2</sup> )		

# Table E-58 HRF – Art – Crate Storage

Table E-59	HRF –	UA – Offi	ce Space
------------	-------	-----------	----------

Description / Usage	UA - Office Space. Open office area to accommodate UA staff and		
	associated office functions. Includes reference area for document research.		
Ceiling Height	9 ft. (2.7m) m		
Windows	Provide, if po	ssible, for views and daylighting.	
Doors			
Interior Construction /			
Built-In Equipment			
Finishes	Walls	Paint - egghsell/satin finish.	
	Floor	Carpet tile.	
	Base	Resilient.	
	Ceiling	ACT.	
Plumbing			
HVAC	Provide per 0	Chapter 3.	
Fire Protection and Life	Provide per 0	Chapter 3.	
Safety			
Power	Provide per 0	Chapter 3.	
Lighting	Provide per 0	Chapter 3.	
Communication	Telephone	Provide per Chapter 3.	
	Data	Provide per Chapter 3.	
	CATV		
Security	IDS		
	ACS		
	ССТУ		
Acoustics	If adjacent to	lab spaces, provide additional sound attenuation.	
Furnishings and	Workstations (intern and full-time staff), ergonomic task chairs, display		
Equipment		cabinets for exhibits, files and storage cabinets as required. Research	
	area - small v	work table/desk, locking document storage.	
Special Requirements	Provide space to accommodate required printers and copier.		
	-	Incorporate research area.	
Adjacencies/Location	Entry, UA -Director Office, UA - Conference Room.		
within Facility			
	For use duri	For use during project execution by the appropriate Service agency	
Occupancy	Staff		
	Other		
Min. net ft <sup>2</sup> (m <sup>2</sup> )			

Description / Usage	UA - Director Office.	
Ceiling Height	· · ·	ear minimum.
Windows	Provide, if po	ssible, for views and daylighting.
Doors		
Interior Construction /		
Built-In Equipment		
Finishes	Walls	Paint - eggshell/satin finish.
	Floor	Carpet tile.
	Base	Resilient.
	Ceiling	ACT.
Plumbing		
HVAC	Provide per C	
Fire Protection and Life	Provide per C	Chapter 3.
Safety		
Power	Provide per C	Chapter 3.
Lighting	Provide per C	Chapter 3.
Communication	Telephone	Provide per Chapter 3.
	Data	Provide per Chapter 3.
	CATV	
Security	IDS	
	ACS	
	ССТУ	
Acoustics		
Furnishings and	Freestanding	desking system, task lighting, ergonomic desk chair, side
Equipment	chairs, filing/storage.	
Special Requirements		
Adjacencies/Location	UA - Office S	pace, Conference Room.
within Facility		
	For use duri	ng project execution by the appropriate Service agency
Occupancy	Staff	
	Other	
Min. net ft <sup>2</sup> (m <sup>2</sup> )		

Table E-61	HRF – U	A – Conference	Room
------------	---------	----------------	------

Description / Usage	UA - Confere	nce Room.
Ceiling Height	9 ft. (2.7m) m	ninimum.
Windows	Provide, if po	ssible, for views and daylighting.
Doors		
Interior Construction /	Recessed pro	ojection screen, projector mount. Visual display system -
Built-In Equipment	whiteboards,	tackboards, etc. Map display rail.
Finishes	Walls	Paint - eggshell/satin finish. Optional finish treatments (wood wainscott, acoustical wall panels, etc.).
	Floor	Carpet tile.
	Base	Resilient or wood.
	Ceiling	ACT. Could introduce GWB soffits for interest.
Plumbing	Ĭ	,
HVAC	Provide per C	Chapter 3.
Fire Protection and Life	Provide per C	Chapter 3.
Safety		
Power	Provide per Chapter 3.	
Lighting	Provide per Chapter 3.	
Communication	Telephone Provide per Chapter 3.	
	Data	Provide per Chapter 3 with addition of infrastructure for
		Video teleconferencing hookup for training purposes.
	CATV	Provide per Chapter 3.
Security	IDS	
	ACS	
	ССТУ	
Acoustics		
Furnishings and	Conference t	able, chairs (around table and stacking for additional
Equipment	capacity), lectern, storage credenza, mobile flipchart easel.	
Special Requirements	Consider Video Teleconferencing (VTC).	
Adjacencies/Location	Entry, UA Office space, UA Director office.	
within Facility		
	For use during project execution by the appropriate Service agency	
Occupancy	Staff	
	Other	
Min. net ft <sup>2</sup> (m <sup>2</sup> )		

Table E-62 HF	RF – UA –	<b>Break Area</b>
---------------	-----------	-------------------

Description / Usage	UA - Break A	rea	
Decemption, couge			
Ceiling Height	8 ft. (2.4m) minimum.		
Windows	Provide, if po	ssible, for views and daylighting.	
Doors			
Interior Construction / Built-In Equipment	Casework to	include sink and base/wall cabinets.	
Finishes	Walls	Paint - eggshell/satin finish.	
	Floor	Resilient.	
	Base	Resilient.	
	Ceiling	ACT.	
Plumbing		Chapter 3. Provide a stainless steel sink with hot and cold	
		and a cleanout. Provide a water connection for icemaker at	
HVAC		Provide per Chapter 3.	
Fire Protection and Life	Provide per Chapter 3.		
Safety			
Power	Provide per Chapter 3.		
Lighting	Provide per Chapter 3.		
Communication	Telephone Provide per Chapter 3.		
	Data	Provide per Chapter 3.	
	CATV		
Security	IDS		
	ACS		
	ССТУ		
Acoustics			
Furnishings and	Refrigerator,	countertop microwave, coffee maker, tables, chairs,	
Equipment	recycling and trash containers.		
Special Requirements	Provide space for vending machines, if required.		
Adjacencies/Location	UA - Office S	pace.	
within Facility			
	For use duri	ng project execution by the appropriate Service agency	
Occupancy	Staff		
	Other		
Min. net ft <sup>2</sup> (m <sup>2</sup> )			

Description / Hoors		Librory Monogoment of plan stars of a consitive
Description / Usage	UA - Secure Library. Management of plan storage for sensitive, unclassified materials.	
	8 ft. (2.4m) minimum.	
Ceiling Height	8 ft. (2.4m) n	ninimum.
Windows		
Doors		
Interior Construction /		
Built-In Equipment		
Finishes	Walls	Paint - eggshell/satin finish.
	Floor	Carpet tile.
	Base	Resilient.
	Ceiling	ACT.
Plumbing HVAC		
	Provide per Chapter 3. Critical area. Design to 72 deg F (22.2 deg C) dry bulb and 50% RH for indoor design cooling conditions, and 68 deg F (20 deg C) dry bulb and 40% RH for indoor design heating conditions. Temperature and relative humidity operating ranges must be 70 deg F (21.1 deg C) to 74 deg F (23.3 deg C) and 45% RH to 53% RH for indoor cooling conditions, and 66 deg F (18.9 deg C) to 70 deg F (21.1 deg C) and 37% RH to 45% RH for indoor heating conditions.	
Fire Protection and Life Safety	Provide per Chapter 3 & 4.	
Power	Provide per Chapter 3.	
Lighting	Provide per Chapter 3 with addition of SL, 15 fc (150 lux) ambient.	
Communication	Telephone	
	Data	
	CATV	
Security	IDS	Provide per Chapter 3 & 4.
,	ACS	Provide per Chapter 3 & 4.
	ССТУ	Provide per Chapter 3 & 4.
Acoustics		
Furnishings and	+	
Equipment		
Special Requirements	Restricted access.	
Adjacencies/Location	UA Office Space.	
within Facility	on once space.	

## Table E-63 HRF – UA – Secure Library

	For use during project execution by the appropriate Service agency	
Occupancy	Staff	
	Other	
Min. net ft <sup>2</sup> (m <sup>2</sup> )		

Table E-64	HRF – UA -	- Map/Drafting	g/Archives Room
------------	------------	----------------	-----------------

Description / Usage	IIA - Man/Dra	afting/Archives Room. Area to read, plot, prepare and store
Description / Usage	maps.	
Ceiling Height	9 ft. (2.7m) minimum.	
Windows	5 10. (2.711) 11	
Doors		
Interior Construction /		
Built-In Equipment		Deint erschell/estin finish
Finishes	Walls	Paint - eggshell/satin finish.
	Floor	Carpet tile or Resilient. Resilient.
	Base	
	Ceiling	ACT.
Plumbing HVAC		Chapter 3. Critical area. Design to 72 deg F (22.2 deg C)
	dry bulb and 50% RH for indoor design cooling conditions, and 68 deg F (20 deg C) dry bulb and 40% RH for indoor design heating conditions. Temperature and relative humidity operating ranges must be 70 deg F (21.1 deg C) to 74 deg F (23.3 deg C) and 45% RH to 53% RH for indoor cooling conditions, and 66 deg F (18.9 deg C) to 70 deg F (21.1 deg C) and 37% RH to 45% RH for indoor heating conditions.	
Fire Protection and Life Safety	Provide per Chapter 3 & 4.	
Power	Provide per Chapter 3.	
Lighting	Provide per Chapter 3 with the additions of SL, 5 - 25 fc (50 to 250 lux) ambient, 50 fc (500 lux) task, and bi-level or multi-level switching.	
Communication	Telephone	Provide per Chapter 3.
	Data	Provide per Chapter 3.
	CATV	
Security	IDS	
	ACS	
	CCTV	
Acoustics		
	Workstation	or tables, as required. Map table (standing height), flat files.
Furnishings and Equipment		
Special Requirements	Storage cabinets/shelving, as required.	
	Provide space to accommodate 3-D model production equipment, large plotter and scanner.	
Adjacencies/Location within Facility	UA - Office Space, UA - Director Office	

	For use during project execution by the appropriate Service agency	
Occupancy	Staff	
	Other	
Min. net ft <sup>2</sup> (m <sup>2</sup> )		

Table E-65 HRF – UA – Colle	ections Storage
-----------------------------	-----------------

Decembrations / Lineare		Change Change and
Description / Usage	UA - Collectio	ons Storage.
Ceiling Height	15 ft. (4.6m) clear minimum.	
Windows		
Doors	Overhead co	iling door - 12 ft. (3.7m) x 12 ft. (3.7m).
Interior Construction /	Overhead cra	ane, pallet racks.
Built-In Equipment		
Finishes	Walls	Epoxy paint - eggshell/satin finish.
	Floor	Sealed concrete.
	Base	Resilient.
	Ceiling	Exposed structure - paint.
Plumbing	Provide floor	Chapter 3 and 4. Provide emergency eyewash station(s). drain that connects to separate chemical containment ncludes holding tank(s) for Underwater Archaeology.
HVAC	Provide per Chapter 3. Critical area. Design to 70 deg F (21.1 deg C) dry bulb and 50% RH for indoor design cooling conditions, and 68 deg F (20 deg C) dry bulb and 42% RH for indoor design heating conditions. Temperature and relative humidity operating ranges must be 68 deg F (20 deg C) to 72 deg F (22.2 deg C) and 45% RH to 53% RH for indoor cooling conditions, and 66 deg F (18.9 deg C) to 70 deg F (21.1 deg C) and 40% RH to 45% RH for indoor heating conditions. Coordinate with user on location of exhaust system for hazardous materials (i.e.; radium).	
Fire Protection and Life Safety	Provide per Chapter 3 & 4.	
Power	Provide per Chapter 3.	
Lighting	Provide per Chapter 3 with the additions of SL, 5 - 25 fc (50 to 250 lux) ambient, 30 fc (300 lux) task, and bi-level or multi-level switching.	
Communication	Telephone	
	Data	
	CATV	
Security	IDS	Provide per Chapter 3 & 4
	ACS	Provide per Chapter 3 & 4
	ССТУ	Provide per Chapter 3 & 4
Acoustics		· · · ·
Furnishings and Equip.	Forklift.	
Special Requirements	Overhead cra	ane.
Adjacencies/Location within Facility	UA - Conservation Lab, UA - Field Equipment, UA - Dive Locker.	

	For use during project execution by the appropriate Service agency	
Occupancy	Staff	
	Other	
Min. net ft <sup>2</sup> (m <sup>2</sup> )		

Table E-66 H	RF – UA –	Small O	bject S	Storage
--------------	-----------	---------	---------	---------

Description / Usage	IIA - Small (	Dbject Storage.
Description / Usage		bject Storage.
Ceiling Height	10 ft. (3.0m)	clear minimum.
Windows		
Doors		
Interior Construction /		
Built-In Equipment		
Finishes	Walls	Paint - eggshell/satin finish.
	Floor	Sealed concrete.
	Base	Resilient.
	Ceiling	Exposed structure - paint.
Plumbing		
HVAC	Provide per Chapter 3. Critical area. Design to 70 deg F (21.1 deg C) dry bulb and 50% RH for indoor design cooling conditions, and 68 deg F (20 deg C) dry bulb and 42% RH for indoor design heating conditions. Temperature and relative humidity operating ranges must be 68 deg F (20 deg C) to 72 deg F (22.2 deg C) and 45% RH to 53% RH for indoor cooling conditions, and 66 deg F (18.9 deg C) to 70 deg F (21.1 deg C) and 40% RH to 45% RH for indoor heating conditions.	
Fire Protection and Life Safety	Provide per (	Chapter 3 & 4.
Power	Provide per Chapter 3.	
Lighting	Provide per Chapter 3 with the additions of SL, 5 - 25 fc (50 to 250 lux) ambient.	
Communication	Telephone	
	Data	
	CATV	
Security	IDS	Provide per Chapter 3 & 4.
	ACS	Provide per Chapter 3 & 4.
	ССТУ	Provide per Chapter 3 & 4.
Acoustics		
Furnishings and Equipment	Shelving and	l storage cabinets, as required.
Special Requirements		
Adjacencies/Location within Facility	Could be located within UA - Collections Storage.	

	For use during project execution by the appropriate Service agency	
Occupancy	Staff	
	Other	
Min. net ft <sup>2</sup> (m <sup>2</sup> )		

Description / Usage	UA - Boat Sto	prage. Area used to store trailered boats.
Ceiling Height	15 ft. (4.6m)	clear minimum.
Windows		
Doors	Provide perse	onnel door to space.
Interior Construction /		
Built-In Equipment		
Finishes	Walls	Epoxy paint - eggshell/satin finish.
	Floor	Sealed concrete.
	Base	
	Ceiling	Exposed structure - paint.
Plumbing	Provide per C	Chapter 3. Provide hose bibbs. Provide freeze-proof
	hydrants in lie	eu of hose bibbs where climate demands. Consider
	rainwater col	lection system.
HVAC	Provide per C	Chapter 3.
Fire Protection and Life	Provide per C	Chapter 3 & 4.
Safety		
Power	Provide per C	Chapter 3 with the addition of local power panels.
Lighting	Provide per C	Chapter 3.
Communication	Telephone Provide per Chapter 3.	
	Data	
	CATV	
Security	IDS	
	ACS	
	ссти	
Acoustics		Į
Furnishings and		
Equipment		
Special Requirements	Smaller boat storage to be enclosed. Larger boats - provide exterior	
		a for boats up to 30 ft (9.1m) long (including trailer).
Adjacencies/Location	Exterior access.	
within Facility		
	For use during project execution by the appropriate Service agency	
Occupancy	Staff	
	Other	
Min. net ft <sup>2</sup> (m <sup>2</sup> )		

## Table E-67 HRF – UA – Boat Storage

## Table E-68 HRF – UA – Dive Locker and Remote Sensing Equipment

Description / Usage Ceiling Height Windows Doors	UA - Dive Locker and Remote Sensing Equipment. Space for dive suits to hang and dry, storage of compressed dive tanks and remote sensing equipment. 10 ft. (3.0 m) clear minimum. Oversize - Pair 3 ft 6 inch (1.0m) wide x 8 ft. (2.4m) high.	
Interior Construction /		
Built-In Equipment	Malla	Enour point annahall/actin finish
Finishes	Walls Floor	Epoxy paint - eggshell/satin finish. Sealed concrete.
	Base	Resilient.
Plumbing	Ceiling Brovide por (	Exposed structure - paint.
Fluinbing	Provide per Chapter 3 and 4. Provide compressed air system with air dryer. Coordinate locations of air drops with user. Verify if ceiling hung hose reels are required for compressed air system. Coordinate with user the location of the floor drain(s) for drying area of dive suits.	
HVAC	Provide per Chapter 3. Coordinate with user to provide required air circulation and 45% RH for indoor design cooling conditions, and 40% RH for indoor design heating conditions for drying area of dive suits. Relative humidity operating ranges must be 42% RH to 48% RH for indoor cooling conditions, and 37% RH to 43% RH for indoor heating conditions.	
Fire Protection and Life Safety	Provide per Chapter 3 & 4.	
Power	Provide per Chapter 3.	
Lighting	Provide per Chapter 3 with the additions of 20 fc (200 lux) ambient, damp or wet label as appropriate, and occupancy sensors.	
Communication	Telephone	
	Data	
	CATV	
Security	IDS	
	ACS	
	CCTV	
Acoustics		
Furnishings and Equipment	Scuba tank racks, as required.	
Special Requirements	Dive tanks storage. Exterior access required.	
Adjacencies/Location within Facility	UA - Collections Storage.	

	For use during project execution by the appropriate Service agency	
Occupancy	Staff	
	Other	
Min. net ft <sup>2</sup> (m <sup>2</sup> )		

Table E-69	HRF – UA –	Field Equipment
------------	------------	-----------------

Description / Usage	IIA - Field Ec	quipment. Storage area for equipment (generators,	
Description / Usage	compressors, etc.).		
Ceiling Height	10 ft. (3.0m) clear minimum.		
	10 11. (3.011)		
Windows		air 2 ft Cinch (4 0m) wide v 0 ft (2 4m) high	
Doors	Oversize - Pa	air 3 ft 6 inch (1.0m) wide x 8 ft. (2.4m) high.	
Interior Construction /			
Built-In Equipment			
Finishes	Walls	Epoxy paint - semi-gloss finish.	
	Floor	Sealed concrete.	
	Base	Resilient.	
	Ceiling	Exposed structure - paint.	
Plumbing			
HVAC	Provide per 0		
Fire Protection and Life	Provide per 0	Chapter 3.	
Safety			
Power	Provide per Chapter 3.		
Lighting	Provide per 0	Provide per Chapter 3 with vacancy sensor.	
Communication	Telephone		
	Data		
	CATV		
Security	IDS		
	ACS		
	ССТУ		
Acoustics			
Furnishings and	Storage cabi	Storage cabinets.	
Equipment	Storage cabinets.		
Special Requirements	Exterior acce	Exterior access.	
opeoial requirements			
Adjacencies/Location	UA - Dive Locker, UA - Conservation Lab, UA - Collection Storage.		
within Facility		UN - Dive Locker, UN - Conservation Lab, UN - Conection Stolage.	
	For use during project execution by the appropriate Service agency		
Occupancy	Staff		
Cocupancy	Juli		
	Other		
Min. net ft <sup>2</sup> (m <sup>2</sup> )			

Description / Usage	UA - Demonstration Laboratory. Public viewing and demonstration		
Description / Usage	space.		
Ceiling Height	10 ft. (3.0m) clear minimum.		
Windows			
Doors	Oversize - P	pir 3 ft - 6 inch (1 0m) wide x 8 ft (2 4m) high	
Interior Construction /	Oversize - Pair 3 ft 6 inch (1.0m) wide x 8 ft. (2.4m) high. Casework (stainless steel tops) to include base/wall cabinets for storage.		
Built-In Equipment	Provide viewing glass for spectators.		
Finishes	Walls         Epoxy paint - semi-gloss finish.		
	Floor	Sealed concrete.	
	Base	Resilient.	
Plumbing	Ceiling	Exposed structure - paint. Chapter 3 and 4. Provide emergency shower/eyewash	
	station. Provide stainless steel industrial trough sink(s) with hot and cold water supply and cleanout. Provide emergency eyewash station adjacent to sink. Provide floor drains where required by user that connect to separate chemical containment system that includes holding tank(s) for Underwater Archaeology. Provide compressed air system with air dryer. Coordinate locations of air drops with user. Verify if ceiling hung hose reels are required for compressed air system.		
HVAC	Provide per Chapter 3. Critical area. Design to 72 deg F (22.2 deg C) dry bulb for indoor design cooling and indoor design heating conditions. Design to 50% RH for conserved organic materials, and to 30% RH for conserved metals. Temperature operating range must be 70 deg F (21.1 deg C) to 74 deg F (23.3 deg C) for indoor cooling and heating conditions. Relative humidity operating range must be 47% RH to 53% RH for conserved organic materials, and 27% RH to 33% RH for conserved metals.		
Fire Protection and Life	Provide per Chapter 3 & 4.		
Safety			
Power	Provide per Chapter 3 with the addition of power panels and cable reels.		
Lighting	Provide per Chapter 3 with the addition of SL, 25 fc (250 lux) ambient, 100 fc (1000 lux) task and bi-level or multi-level switching.		
Communication	Telephone	Provide per Chapter 3.	
	Data	Provide per Chapter 3.	
	CATV		
Security	IDS		
,	ACS		
	CCTV		

## Table E-70 HRF – UA – Demonstration Laboratory

Acoustics				
Furnishings and	Stainless steel	Stainless steel work tables. Storage cabinets, as required.		
Equipment				
Special Requirements	Provide viewing glass between adjacent Conservation Lab and			
	Administrative Space.			
Adjacencies/Location	UA - Conservat	UA - Conservation Lab, UA - Collection Storage, near entry.		
within Facility				
	For use during project execution by the appropriate Service agency			
Occupancy	Staff			
	Other			
Min. net ft <sup>2</sup> (m <sup>2</sup> )				

Table E-71	HRF – UA –	<b>Conservation Laboratory</b>
------------	------------	--------------------------------

Ceiling Height       10 ft. (3.0m) clear minimum.         Windows       Overhead coiling door - 12 ft. (3.7m) x 12 ft. (3.7m) from Processing area.         Interior Construction /       Overhead crane. Casework (stainless steel tops) to include base/wall cabinets for storage. Provide viewing glass for spectators.         Finishes       Walls       Paint - eggshell/satin finish.         Floor       Sealed concrete.         Base       Resilient.         Ceiling       Exposed structure - paint.         Plumbing       Provide per Chapter 3 and 4. Provide emergency shower/eyewash stations adjacent to sinks. Provide floor drains where required by user that connect to separate chemical containment system that includes holding tank(s) for Underwater Archaeology. Provide compressed air system with air dryer. Coordinate locations of air drops with user. Verify if ceiling hung hose reels are required for compressed air system.         HVAC       Provide per Chapter 3. Critical area. Design to 72 deg F (22.2 deg C) dry bulb for indoor design cooling and indoor design heating conditions. Pleasing the for conserved organic materials, and to 30% RH for conserved organic materials, and 27% RH to 53% RH for conserved organic materials, and 27% RH to 53% RH for conserved organic materials, and 27% RH to 53% RH for conserved organic materials, and 27% RH to 53% RH for conserved organic materials, and 27% RH to 53% RH for conserved organic materials, and 27% RH to 23% RH for conserved organic materials, and 27% RH to 23% RH	Description / Usage		vation Laboratory
Windows         Overhead coiling door - 12 ft. (3.7m) x 12 ft. (3.7m) from Processing area.           Interior Construction / Built-In Equipment         Overhead crane. Casework (stainless steel tops) to include base/wall cabinets for storage. Provide viewing glass for spectators.           Finishes         Walls         Paint - eggshell/satin finish.           Floor         Sealed concrete.         Base           Base         Resilient.         Ceiling           Ceiling         Exposed structure - paint.           Plumbing         Provide per Chapter 3 and 4. Provide emergency shower/eyewash station. Provide stainless steel industrial trough sink(s) with hot and cold water supply and cleanouts. Provide emergency eyewash stations adjacent to sinks. Provide floor drains where required by user that connect to separate chemical containment system that includes holding tank(s) for Underwater Archaeology. Provide compressed air system with air drycr. Coordinate locations of air drops with user. Verify if ceiling hung hose reels are required for compressed air system.           HVAC         Provide per Chapter 3. Critical area. Design to 72 deg F (22.2 deg C) dry bub for indoor design cooling and indoor design heating conditions. Design to 50% RH for conserved organic materials, and to 30% RH for conserved organic materials, and to 30% RH for conserved metals. Temperature operating range must be 70 deg F (21.1 deg C) to 74 deg F (23.3 deg C) for indoor cooling and heating conditions. Relative humidity operating range must be 47% RH to 53% RH for conserved metals. Provide fum hoods and/or ventilated safety cabinets as required by the end user.           Fire Protection and Life <td< th=""><th>Description / Usage</th><th>UA - Conser</th><th>valion Laboratory.</th></td<>	Description / Usage	UA - Conser	valion Laboratory.
Windows         Overhead coiling door - 12 ft. (3.7m) x 12 ft. (3.7m) from Processing area.           Interior Construction / Built-In Equipment         Overhead crane. Casework (stainless steel tops) to include base/wall cabinets for storage. Provide viewing glass for spectators.           Finishes         Walls         Paint - eggshell/satin finish.           Floor         Sealed concrete.         Base           Base         Resilient.         Ceiling           Ceiling         Exposed structure - paint.           Plumbing         Provide per Chapter 3 and 4. Provide emergency shower/eyewash station. Provide stainless steel industrial trough sink(s) with hot and cold water supply and cleanouts. Provide emergency eyewash stations adjacent to sinks. Provide floor drains where required by user that connect to separate chemical containment system that includes holding tank(s) for Underwater Archaeology. Provide compressed air system with air drycr. Coordinate locations of air drops with user. Verify if ceiling hung hose reels are required for compressed air system.           HVAC         Provide per Chapter 3. Critical area. Design to 72 deg F (22.2 deg C) dry bub for indoor design cooling and indoor design heating conditions. Design to 50% RH for conserved organic materials, and to 30% RH for conserved organic materials, and to 30% RH for conserved metals. Temperature operating range must be 70 deg F (21.1 deg C) to 74 deg F (23.3 deg C) for indoor cooling and heating conditions. Relative humidity operating range must be 47% RH to 53% RH for conserved metals. Provide fum hoods and/or ventilated safety cabinets as required by the end user.           Fire Protection and Life <td< th=""><th>Ceiling Height</th><th colspan="2">10 ft (3.0m) clear minimum</th></td<>	Ceiling Height	10 ft (3.0m) clear minimum	
Doors         Overhead coiling door - 12 ft. (3.7m) x 12 ft. (3.7m) from Processing area.           Interior Construction / Built-In Equipment         Overhead crane. Casework (stainless steel tops) to include base/wall cabinets for storage. Provide viewing glass for spectators.           Finishes         Walls         Paint - eggshell/satin finish.           Floor         Sealed concrete.           Base         Resilient.           Ceiling         Exposed structure - paint.           Plumbing         Provide per Chapter 3 and 4. Provide emergency shower/eyewash station. Provide per Chapter 3 and 4. Provide emergency eyewash stations adjacent to sinks. Provide floor drains where required by user that connect to separate chemical containment system that includes holding tank(s) for Underwater Archaeology. Provide compressed air system with air dryer. Coordinate locations of air drops with user. Verify if ceiling hung hose reels are required for compressed air system.           HVAC         Provide per Chapter 3. Critical area. Design to 72 deg F (22.2 deg C) dry bulb for indoor design cooling and indoor design heating conditions. Design to 50% RH for conserved organic materials, and to 30% RH for conserved metals. Temperature operating range must be 70 deg F (21.1 deg C) to 74 deg F (23.3 deg C) for indoor cooling and heating conditions. Relative humidity operating range must be 47% RH to 53% RH for conserved organic materials, and 27% RH to 33% RH for conserved metals. Provide fume hoods and/or ventilated safety cabinets as required by the end user.           Fire Protection and Life Safety         Provide per Chapter 3 & 4.           Power         Provide per C			
area.         Interior Construction / Built-In Equipment       Overhead crane. Casework (stainless steel tops) to include base/wall cabinets for storage. Provide viewing glass for spectators.         Finishes       Walls       Paint - eggshell/satin finish.         Floor       Sealed concrete.         Base       Resilient.         Ceiling       Exposed structure - paint.         Plumbing       Provide per Chapter 3 and 4. Provide emergency shower/eyewash station. Provide stainless steel industrial trough sink(s) with hot and cold water supply and cleanouts. Provide emergency eyewash stations adjacent to sinks. Provide floor drains where required by user that connect to separate chemical containment system that includes holding tank(s) for Underwater Archaeology. Provide compressed air system with air dryer. Coordinate locations of air drops with user. Verify if ceiling hung hose reels are required for compressed air system.         HVAC       Provide per Chapter 3. Critical area. Design to 72 deg F (22.2 deg C) dry bulb for indoor design cooling and indoor design heating conditions. Design to 50% RH for conserved organic materials, and to 30% RH for conserved metals. Temperature operating range must be 70 deg F (21.1 deg C) to 74 deg F (23.3 deg C) for indoor cooling and heating conditions. Relative humidity operating range must be 47% RH to 53% RH for conserved organic materials, and 27% RH to 53% RH to 53% RH for conserved organic materials, and 27% RH to 53% RH for conserved organic materials. Provide per Chapter 3 & 4.         Safety       Provide per Chapter 3 with the additions of cable reels and local power panels.         Lighting       Provide per Chapte		Overhead co	iling door - 12 ft (3 7m) x 12 ft (3 7m) from Processing
Interior Construction / Built-In Equipment         Overhead crane. Casework (stainless steel tops) to include base/wall cabinets for storage. Provide viewing glass for spectators.           Finishes         Walls         Paint - eggshell/satin finish.           Floor         Sealed concrete.           Base         Resilient.           Ceiling         Exposed structure - paint.           Plumbing         Provide per Chapter 3 and 4. Provide emergency shower/eyewash station. Provide stainless steel industrial trough sink(s) with hot and color water supply and cleanouts. Provide emergency eyewash stations adjacent to sinks. Provide floor drains where required by user that connect to separate chemical containment system that includes holding tank(s) for Underwater Archaeology. Provide compressed air system with air dryer. Coordinate locations of air drops with user. Verify if ceiling hung hose reels are required for compressed air system.           HVAC         Provide per Chapter 3. Critical area. Design to 72 deg F (22.2 deg C) dry bulb for indoor design cooling and indoor design heating conditions. Design to 50% RH for conserved organic materials, and to 30% RH for conserved metals. Temperature operating range must be 47% RH to 53% RH for conserved metals. Provide fum hoods and/or ventilated safety cabinets as required by the end user.           Fire Protection and Life Safety         Provide per Chapter 3 with the additions of cable reels and local power panels.           Lighting         Provide per Chapter 3 with the addition of SL, 25 fc (250 lux) ambient and 75 fc (750 lux) task, dimmable controls, and occupancy sensors.           Communication         Telep	20013		
Built-In Equipment       cabinets for storage. Provide viewing glass for spectators.         Finishes       Walls       Paint - eggshell/satin finish.         Filoor       Sealed concrete.         Base       Resilient.         Ceiling       Exposed structure - paint.         Plumbing       Provide per Chapter 3 and 4. Provide emergency shower/eyewash stations adjacent to sinks. Provide temergency eyewash stations adjacent to sinks. Provide floor drains where required by user that connect to separate chemical containment system that includes holding tank(s) for Underwater Archaeology. Provide compressed air system with air dryer. Coordinate locations of air drops with user. Verify if ceiling hung hose reels are required for compressed air system.         HVAC       Provide per Chapter 3. Critical area. Design to 72 deg F (22.2 deg C) dry bulb for indoor design cooling and indoor design heating conditions. Design to 50% RH for conserved organic materials, and to 30% RH for conserved metals. Temperature operating range must be 70 deg F (21.1 deg C) to 74 deg F (23.3 deg C) for indoor cooling and heating conditions. Relative humidity operating range must be 47% RH to 53% RH for conserved organic materials, and 27% RH to 33% RH for conserved metals. Provide fume hoods and/or ventilated safety cabinets as required by the end user.         Fire Protection and Life       Provide per Chapter 3 with the additions of cable reels and local power panels.         Lighting       Provide per Chapter 3 with the addition of SL, 25 fc (250 lux) ambient and 75 fc (750 lux) task, dimmable controls, and occupancy sensors.	Interior Construction /		ane Casework (stainless steel tons) to include base/wall
Finishes       Walls       Paint - eggshell/satin finish.         Floor       Sealed concrete.         Base       Resilient.         Ceiling       Exposed structure - paint.         Plumbing       Provide per Chapter 3 and 4. Provide emergency shower/eyewash station. Provide stainless steel industrial trough sink(s) with hot and cold water supply and cleanouts. Provide emergency eyewash stations adjacent to sinks. Provide floor drains where required by user that connect to separate chemical containment system that includes holding tank(s) for Underwater Archaeology. Provide compressed air system with air dryer. Coordinate locations of air drops with user. Verify if ceiling hung hose reels are required for compressed air system.         HVAC       Provide per Chapter 3. Critical area. Design to 72 deg F (22.2 deg C) dry bulb for indoor design cooling and indoor design heating conditions. Design to 50% RH for conserved organic materials, and to 30% RH for conserved metals. Temperature operating range must be 70 deg F (21.1 deg C) to 74 deg F (23.3 deg C) for indoor cooling and heating conditions. Relative humidity operating range must be 47% RH to 53% RH for conserved organic materials, and 27% RH to 33% RH for conserved metals. Provide fume hoods and/or ventilated safety cabinets as required by the end user.         Fire Protection and Life Safety       Provide per Chapter 3 with the additions of cable reels and local power panels.         Lighting       Provide per Chapter 3 with the addition of SL, 25 fc (250 lux) ambient and 75 fc (750 lux) task, dimmable controls, and occupancy sensors.         Communication       Telephone       Provide per Chapter 3. <th></th> <th></th> <th></th>			
Floor         Sealed concrete.           Base         Resilient.           Ceiling         Exposed structure - paint.           Plumbing         Provide per Chapter 3 and 4. Provide emergency shower/eyewash station. Provide stainless steel industrial trough sink(s) with hot and cold water supply and cleanouts. Provide emergency eyewash stations adjacent to sinks. Provide floor drains where required by user that connect to separate chemical containment system that includes holding tank(s) for Underwater Archaeology. Provide compressed air system with air dryer. Coordinate locations of air drops with user. Verify if ceiling hung hose reels are required for compressed air system.           HVAC         Provide per Chapter 3. Critical area. Design to 72 deg F (22.2 deg C) dry bulb for indoor design cooling and indoor design heating conditions. Design to 50% RH for conserved organic materials, and to 30% RH for conserved metals. Temperature operating range must be 70 deg F (21.1 deg C) to 74 deg F (23.3 deg C) for indoor cooling and heating conditions. Relative humidity operating range must be 47% RH to 53% RH for conserved metals. Provide fume hoods and/or ventilated safety cabinets as required by the end user.           Fire Protection and Life         Provide per Chapter 3 with the additions of cable reels and local power panels.           Power         Provide per Chapter 3 with the addition of SL, 25 fc (250 lux) ambient and 75 fc (750 lux) task, dimmable controls, and occupancy sensors.           Communication         Telephone         Provide per Chapter 3.			storagor i romao noming glaco for opostatoror
Floor         Sealed concrete.           Base         Resilient.           Ceiling         Exposed structure - paint.           Plumbing         Provide per Chapter 3 and 4. Provide emergency shower/eyewash station. Provide stainless steel industrial trough sink(s) with hot and cold water supply and cleanouts. Provide emergency eyewash stations adjacent to sinks. Provide floor drains where required by user that connect to separate chemical containment system that includes holding tank(s) for Underwater Archaeology. Provide compressed air system with air dryer. Coordinate locations of air drops with user. Verify if ceiling hung hose reels are required for compressed air system.           HVAC         Provide per Chapter 3. Critical area. Design to 72 deg F (22.2 deg C) dry bulb for indoor design cooling and indoor design heating conditions. Design to 50% RH for conserved organic materials, and to 30% RH for conserved metals. Temperature operating range must be 70 deg F (21.1 deg C) to 74 deg F (23.3 deg C) for indoor cooling and heating conditions. Relative humidity operating range must be 47% RH to 53% RH for conserved metals. Provide fume hoods and/or ventilated safety cabinets as required by the end user.           Fire Protection and Life         Provide per Chapter 3 with the additions of cable reels and local power panels.           Power         Provide per Chapter 3 with the addition of SL, 25 fc (250 lux) ambient and 75 fc (750 lux) task, dimmable controls, and occupancy sensors.           Communication         Telephone         Provide per Chapter 3.	Finishes	Walls	Paint - eggshell/satin finish.
CeilingExposed structure - paint.PlumbingProvide per Chapter 3 and 4. Provide emergency shower/eyewash station. Provide stainless steel industrial trough sink(s) with hot and cold water supply and cleanouts. Provide emergency eyewash stations adjacent to sinks. Provide floor drains where required by user that connect to separate chemical containment system that includes holding tank(s) for Underwater Archaeology. Provide compressed air system with air dryer. Coordinate locations of air drops with user. Verify if ceiling hung hose reels are required for compressed air system.HVACProvide per Chapter 3. Critical area. Design to 72 deg F (22.2 deg C) dry bulb for indoor design cooling and indoor design heating conditions. Design to 50% RH for conserved organic materials, and to 30% RH for conserved metals. Temperature operating range must be 70 deg F (21.1 deg C) to 74 deg F (23.3 deg C) for indoor cooling and heating conditions. Relative humidity operating range must be 47% RH to 53% RH for conserved metals. Provide fume hoods and/or ventilated safety cabinets as required by the end user.Fire Protection and Life SafetyProvide per Chapter 3 with the additions of cable reels and local power panels.LightingProvide per Chapter 3 with the addition of SL, 25 fc (250 lux) ambient and 75 fc (750 lux) task, dimmable controls, and occupancy sensors.CommunicationTelephone Provide per Chapter 3.Provide per Chapter 3.Provide per Chapter 3.		Floor	
Plumbing       Provide per Chapter 3 and 4. Provide emergency shower/eyewash station. Provide stainless steel industrial trough sink(s) with hot and cold water supply and cleanouts. Provide emergency eyewash stations adjacent to sinks. Provide floor drains where required by user that connect to separate chemical containment system that includes holding tank(s) for Underwater Archaeology. Provide compressed air system with air dryer. Coordinate locations of air drops with user. Verify if ceiling hung hose reels are required for compressed air system.         HVAC       Provide per Chapter 3. Critical area. Design to 72 deg F (22.2 deg C) dry bulb for indoor design cooling and indoor design heating conditions. Design to 50% RH for conserved organic materials, and to 30% RH for conserved metals. Temperature operating range must be 70 deg F (21.1 deg C) to 74 deg F (23.3 deg C) for indoor cooling and heating conditions. Relative humidity operating range must be 47% RH to 53% RH for conserved organic materials, and 27% RH to 33% RH for conserved organic materials. and 27% RH to 33% RH for conserved metals. Provide fume hoods and/or ventilated safety cabinets as required by the end user.         Fire Protection and Life       Provide per Chapter 3 & 4.         Safety       Provide per Chapter 3 with the additions of cable reels and local power panels.         Lighting       Provide per Chapter 3 with the addition of SL, 25 fc (250 lux) ambient and 75 fc (750 lux) task, dimmable controls, and occupancy sensors.         Communication       Telephone       Provide per Chapter 3.         Provide per Chapter 3 with the addition of SL, 25 fc (250 lux) ambient and 75 fc (750 lux) task, dimmable controls, and occupancy sensors.		Base	Resilient.
Plumbing       Provide per Chapter 3 and 4. Provide emergency shower/eyewash station. Provide stainless steel industrial trough sink(s) with hot and cold water supply and cleanouts. Provide emergency eyewash stations adjacent to sinks. Provide floor drains where required by user that connect to separate chemical containment system that includes holding tank(s) for Underwater Archaeology. Provide compressed air system with air dryer. Coordinate locations of air drops with user. Verify if ceiling hung hose reels are required for compressed air system.         HVAC       Provide per Chapter 3. Critical area. Design to 72 deg F (22.2 deg C) dry bulb for indoor design cooling and indoor design heating conditions. Design to 50% RH for conserved organic materials, and to 30% RH for conserved metals. Temperature operating range must be 70 deg F (21.1 deg C) to 74 deg F (23.3 deg C) for indoor cooling and heating conditions. Relative humidity operating range must be 47% RH to 53% RH for conserved organic materials, and 27% RH to 33% RH for conserved organic materials. and 27% RH to 33% RH for conserved metals. Provide fume hoods and/or ventilated safety cabinets as required by the end user.         Fire Protection and Life       Provide per Chapter 3 & 4.         Safety       Provide per Chapter 3 with the additions of cable reels and local power panels.         Lighting       Provide per Chapter 3 with the addition of SL, 25 fc (250 lux) ambient and 75 fc (750 lux) task, dimmable controls, and occupancy sensors.         Communication       Telephone       Provide per Chapter 3.         Provide per Chapter 3 with the addition of SL, 25 fc (250 lux) ambient and 75 fc (750 lux) task, dimmable controls, and occupancy sensors.		Ceiling	Exposed structure - paint.
dry bulb for indoor design cooling and indoor design heating conditions. Design to 50% RH for conserved organic materials, and to 30% RH for conserved metals. Temperature operating range must be 70 deg F (21.1 deg C) to 74 deg F (23.3 deg C) for indoor cooling and heating conditions. Relative humidity operating range must be 47% RH to 53% RH for conserved organic materials, and 27% RH to 33% RH for conserved metals. Provide fume hoods and/or ventilated safety cabinets as required by the end user.Fire Protection and Life SafetyProvide per Chapter 3 & 4.PowerProvide per Chapter 3 with the additions of cable reels and local power panels.LightingProvide per Chapter 3 with the addition of SL, 25 fc (250 lux) ambient and 75 fc (750 lux) task, dimmable controls, and occupancy sensors.CommunicationTelephone DataProvide per Chapter 3.	Plumbing	station. Provide stainless steel industrial trough sink(s) with hot and cold water supply and cleanouts. Provide emergency eyewash stations adjacent to sinks. Provide floor drains where required by user that connect to separate chemical containment system that includes holding tank(s) for Underwater Archaeology. Provide compressed air system with air dryer. Coordinate locations of air drops with user. Verify if	
Safety       Provide per Chapter 3 with the additions of cable reels and local power panels.         Lighting       Provide per Chapter 3 with the addition of SL, 25 fc (250 lux) ambient and 75 fc (750 lux) task, dimmable controls, and occupancy sensors.         Communication       Telephone       Provide per Chapter 3.         Data       Provide per Chapter 3.	HVAC	dry bulb for indoor design cooling and indoor design heating conditions. Design to 50% RH for conserved organic materials, and to 30% RH for conserved metals. Temperature operating range must be 70 deg F (21.1 deg C) to 74 deg F (23.3 deg C) for indoor cooling and heating conditions. Relative humidity operating range must be 47% RH to 53% RH for conserved organic materials, and 27% RH to 33% RH for conserved metals. Provide fume hoods and/or ventilated safety cabinets	
Power       Provide per Chapter 3 with the additions of cable reels and local power panels.         Lighting       Provide per Chapter 3 with the addition of SL, 25 fc (250 lux) ambient and 75 fc (750 lux) task, dimmable controls, and occupancy sensors.         Communication       Telephone       Provide per Chapter 3.         Data       Provide per Chapter 3.		Provide per Chapter 3 & 4.	
panels.         Lighting       Provide per Chapter 3 with the addition of SL, 25 fc (250 lux) ambient and 75 fc (750 lux) task, dimmable controls, and occupancy sensors.         Communication       Telephone       Provide per Chapter 3.         Data       Provide per Chapter 3.	•	Provide per (	Chapter 3 with the additions of cable reels and local power
LightingProvide per Chapter 3 with the addition of SL, 25 fc (250 lux) ambient and 75 fc (750 lux) task, dimmable controls, and occupancy sensors.CommunicationTelephoneProvide per Chapter 3.DataProvide per Chapter 3.	-		
Data         Provide per Chapter 3.	Lighting		
Data         Provide per Chapter 3.	Communication	Telephone	Provide per Chapter 3.
		-	
		CATV	

Security	IDS	Provide per Chapter 3 & 4.
	ACS	Provide per Chapter 3 & 4.
	CCTV	Provide per Chapter 3 & 4.
Acoustics		
Furnishings and	Stainless ste	el work tables (open shelf beneath), shelving and storage
Equipment	cabinets as required for tools/glassware, flammable storage cabinets, corrosive material storage cabinets, flat files, vacuum freeze dryer, large chest freezer, refrigerator, microscope (bench-mounted or freestanding), drying oven.	
Special Requirements	Provide deionized water supply. Overhead crane. Fume hood. Provide viewing glass between adjacent Demonstration Lab and Administrative Space.	
Adjacencies/Location within Facility	UA - X-Ray Room, UA - Cold Storage, UA - Collections Storage.	
	For use during project execution by the appropriate Service agency	
Occupancy	Staff	
	Other	
Min. net ft <sup>2</sup> (m <sup>2</sup> )		

Description / Usage	UA - Photo R	coom.
5-		
Ceiling Height	10 ft. (3.0m)	clear minimum.
Windows		
Doors	Oversize - Pa	air 3 ft 6 inch (1.0m) wide x 8 ft. (2.4m) high.
Interior Construction /		
Built-In Equipment		
Finishes	Walls	Paint - eggshell/satin finish - dark gray.
	Floor	Sealed concrete.
	Base	Resilient.
	Ceiling	Exposed structure - paint dark gray.
Plumbing		
HVAC	Provide per Chapter 3. Critical area. Design to 72 deg F (22.2 deg C) dry bulb and 50% RH for indoor design cooling conditions, and 68 deg F (20 deg C) dry bulb and 40% RH for indoor design heating conditions. Temperature and relative humidity operating ranges must be 70 deg F (21.1 deg C) to 74 deg F (23.3 deg C) and 45% RH to 53% RH for indoor cooling conditions, and 66 deg F (18.9 deg C) to 70 deg F (21.1 deg C) and 37% RH to 45% RH for indoor heating conditions.	
Fire Protection and Life Safety	Provide per (	Chapter 3 & 4.
Power	Provide per (	Chapter 3.
Lighting	Provide per Chapter 3 with the addition of SL, 5 fc ( 50 lux) ambient, 50 fc (500 lux) task, and dimmable controls.	
Communication	Telephone	Provide per Chapter 3.
	Data	Provide per Chapter 3.
	CATV	
Security	IDS	Provide per Chapter 3 & 4.
	ACS	Provide per Chapter 3 & 4.
	ССТУ	Provide per Chapter 3 & 4.
Acoustics		
Furnishings and		
Equipment		
Special Requirements	Light stations	s, camera mounts.
Adjacencies/Location	UA - Conservation Lab.	
within Facility		

#### Table E-72 HRF – UA – Photo Room

	For use duri	For use during project execution by the appropriate Service agency	
Occupancy	Staff		
	Other		
Min. net ft <sup>2</sup> (m <sup>2</sup> )			

Description / Usage	UA - Cold St	orage
Ceiling Height	10 ft. (3.0m)	clear minimum.
Windows		
Doors	Oversize - Pa	air 3 ft 6 inch (1.0m) wide x 8 ft. (2.4m) high.
Interior Construction /		
Built-In Equipment		
Finishes	Walls	Paint - eggshell/satin finish.
	Floor	Sealed concrete.
	Base	Resilient.
	Ceiling	Exposed structure - paint.
Plumbing		
HVAC	Provide per Chapter 3. Critical area. Design to -25 deg F (-31.7 deg C) dry bulb for indoor design cooling and indoor design heating conditions. Temperature operating range must be -30 deg F (-34.4 deg C) to -20 deg F (-28.9 deg C) for indoor cooling and heating conditions. Verify and coordinate with user if microclimate/microenvironment is desired and/or recommended to satisfy these conditions.	
Fire Protection and Life Safety	Provide per (	Chapter 3 & 4.
Power	Provide per (	Chapter 3.
Lighting	Provide per Chapter 3 with the addition of SL, 5 fc (50 lux) ambient and 30 fc (300 lux) task, multi-level switching, and occupancy sensors.	
Communication	Telephone	
	Data	
	CATV	
Security	IDS	Provide per Chapter 3 & 4.
	ACS	Provide per Chapter 3 & 4.
	ССТУ	Provide per Chapter 3 & 4.
Acoustics		
Furnishings and		
Equipment		
Special Requirements		
Adjacencies/Location within Facility	UA -Conserv	ation Lab, UA - X-Ray, Processing Area.

# Table E-73 HRF – UA – Cold Storage

	For use duri	For use during project execution by the appropriate Service agency	
Occupancy	Staff		
	Other		
Min. net ft <sup>2</sup> (m <sup>2</sup> )			

<b>_</b>		
Description / Usage	UA - X-Ray F	Room
Ceiling Height	10 ft. (3.0m)	clear minimum.
Windows		
Doors	Oversize - Pa	air 3 ft 6 inch (1.0m) wide x 8 ft. (2.4m) high.
Interior Construction /		
Built-In Equipment		
Finishes	Walls	Epoxy paint - eggshell/satin finish.
	Floor	Sealed concrete.
	Base	Resilient.
	Ceiling	Exposed structure - paint.
Plumbing		
HVAC	Provide per Chapter 3. Critical area. Design to 72 deg F (22.2 deg C) dry bulb and 50% RH for indoor design cooling conditions, and 68 deg F (20 deg C) dry bulb and 40% RH for indoor design heating conditions. Temperature and relative humidity operating ranges must be 70 deg F (21.1 deg C) to 74 deg F (23.3 deg C) and 45% RH to 53% RH for indoor cooling conditions, and 66 deg F (18.9 deg C) to 70 deg F (21.1 deg C) and 37% RH to 45% RH for indoor heating conditions.	
Fire Protection and Life Safety	Provide per C	Chapter 3.
Power	Provide per C	Chapter 3.
Lighting	Provide per Chapter 3 with the addition of an avg. of 100 fc (1000 lux) ambient.	
Communication	Telephone	
	Data	
	CATV	
Security	IDS	
	ACS	
	ссти	
Acoustics		1
Furnishings and Equipment		
Special Requirements	Provide spac	e for x-ray machine.
Adjacencies/Location within Facility		vation Lab, UA - Cold Storage, Processing.

# Table E-74 HRF – UA – X-Ray Room

	For use duri	For use during project execution by the appropriate Service agency	
Occupancy	Staff		
	Other		
Min. net ft <sup>2</sup> (m <sup>2</sup> )			

Table E-75 HRF – UA – Chemical Storage
--

Description / Hoors	UA - Chemic	al Storogo
Description / Usage	UA - Chemic	ar Storage.
Ceiling Height	10 ft. (3.0m) clear minimum.	
Windows		
Doors	Oversize - Pa	air 3 ft 6 inch (1.0m) wide x 8 ft. (2.4m) high.
Interior Construction /		
Built-In Equipment		
Finishes	Walls	Epoxy paint - semi-gloss finish.
	Floor	Sealed concrete.
	Base	Resilient.
	Ceiling	Exposed structure - paint.
Plumbing		Chapter 3 and 4. Provide emergency eyewash station.
-	Provide floor	drain that connects to separate chemical containment
	system that i	ncludes holding tank(s) for Underwater Archaeology.
HVAC	Provide per 0	Chapter 3.
Fire Protection and Life	Provide per Chapter 3 & 4.	
Safety		
Power	Provide per Chapter 3.	
Lighting	Provide per Chapter 3.	
Communication	Telephone	
	Data	
	CATV	
Security	IDS	
	ACS	
	ССТУ	
Acoustics		
Furnishings and	Flammable s	torage cabinets, corrosive cabinets, expended chemical
Equipment	storage.	
Special Requirements		
Adjacencies/Location	Exterior acce	ess (for deliveries), UA - Conservation Lab.
within Facility		
	For use during project execution by the appropriate Service agency	
Occupancy	Staff	
	Other	
Min. net ft <sup>2</sup> (m <sup>2</sup> )		

Table E-76 HRF – UA – Outdoor	<b>Treatment Tanks and Equipme</b>	ent Storage
-------------------------------	------------------------------------	-------------

Description / Usage	UA - Outdoor Treatment Tanks and Equipment Storage. Covered, open		
	area necessary for off-gassing of tanks and outdoor equipment storage		
	(pallets, vats, etc.).		
Ceiling Height	15 ft. (4.6m)	clear minimum.	
Windows			
Doors			
Interior Construction /			
Built-In Equipment			
Finishes	Walls	Exterior.	
	Floor	Sealed concrete.	
	Base		
	Ceiling		
Plumbing	-	Chapter 3 and 4. Provide drains and chemical spill	
-	containment	for outdoor treatment tanks. Provide hose bibbs. Consider	
	rainwater col	ection system (with associated hose bibbs). Provide freeze	
	proof hydran	s in lieu of hose bibbs where climate demands. Connect	
	drains to sep	arate chemical containment system that includes holding	
	tank(s) for U	nderwater Archaeology. Provide compressed air system	
	with air dryer	with air dryer. Coordinate locations of air drops with user.	
НУАС			
Fire Protection and Life	Provide per 0	Chapter 3.	
Safety			
Power	Provide per 0	Chapter 3.	
Lighting	Provide per Chapter 3 with the addition of an avg. of 0.6 fc (6 lux) and		
5 5	occupancy sensors with integrated photocell.		
Communication	Telephone		
	Data		
	CATV		
Security	IDS		
	ACS		
	ссти		
Acoustics			
Furnishings and			
Equipment			
Special Requirements	Chemical spill containment area required.		
Adjacencies/Location	UA - Conservation Lab.		
within Facility			
	<u> </u>		

	For use during project execution by the appropriate Service agency	
Occupancy	Staff	
	Other	
Min. net ft <sup>2</sup> (m <sup>2</sup> )		

Table E-77 HRF – UA – OI	ject Receiving/Processing
--------------------------	---------------------------

Description / Usage Ceiling Height Windows Doors		Receiving/Processing. OPTION: May include provision for over/changing area for decontamination of personnel and	
Windows	artifacts.		
Windows			
Windows	15 ft. (4.6m)		
		ciear minimum.	
Doors			
	Overhead co	iling door - 12 ft. (3.7m) x 12 ft. (3.7m).	
Interior Construction /	Overhead cra	ane.	
Built-In Equipment			
Finishes	Walls	Epoxy paint - eggshell/satin finish.	
	Floor	Sealed concrete.	
	Base	Resilient.	
	Ceiling	Exposed structure - paint.	
Plumbing	Provide per (	Chapter 3 and 4. Provide washing machine hook-up.	
		ver for personnel decontamination. Connect floor drain from	
		parate chemical containment system that includes holding	
	( )	nderwater Archaeology. Provide restroom in changing	
	area.		
HVAC		Chapter 3. Critical area. Design to 72 deg F (22.2 deg C)	
		50% RH for indoor design cooling conditions, and 68 deg F	
	· · ·		
	Temperature and relative humidity operating ranges must be 70 deg F (21.1 deg C) to 74 deg F (23.3 deg C) and 45% RH to 53% RH for		
		-	
	-		
	Provide per C	Shapter 3 & 4.	
-	Drouide per Chapter 2		
	· · · ·		
Lighting			
	ambient, 50 fc (500 lux) task, and bi-level or multi-level switching.		
	<b>_</b>		
Communication			
		Provide per Chapter 3.	
Security	IDS	Provide per Chapter 3 & 4.	
	ACS		
	CCTV	Provide per Chapter 3 & 4.	
Acoustics			
Furnishings and Equip.	Work tables (stainless steel), stools. Forklift. Washer and drver.		
Special Requirements			
opecial requirements	· · · · · · · · · · · · · · · · · · ·		
opecial requirements			
Adjacencies/Location	UA - Conserv	vation Lab, Loading Dock	
Acoustics Furnishings and Equip.	<ul> <li>(20 deg C) dry bulb and 40% RH for indoor design heating conditions. Temperature and relative humidity operating ranges must be 70 deg F</li> <li>(21.1 deg C) to 74 deg F (23.3 deg C) and 45% RH to 53% RH for indoor cooling conditions, and 66 deg F (18.9 deg C) to 70 deg F (21.1 deg C) and 37% RH to 45% RH for indoor heating conditions. Provide clothes dryer exhaust.</li> <li>Provide per Chapter 3 &amp; 4.</li> <li>Provide per Chapter 3 with the additions of SL, 5 - 25 fc (50 to 250 lux) ambient, 50 fc (500 lux) task, and bi-level or multi-level switching.</li> <li>Telephone Provide per Chapter 3.</li> <li>Data Provide per Chapter 3.</li> <li>CATV</li> <li>IDS Provide per Chapter 3 &amp; 4.</li> </ul>		

	For use during project execution by the appropriate Service agency	
Occupancy	Staff	
	Other	
Min. net ft <sup>2</sup> (m <sup>2</sup> )		

Description / Usage	IIA - Hozarda	ous Material. Room for isolation of incoming artifacts which
Description / Usage	may contain hazardous materials (i.e.; radium).	
Coiling Hoight	15 ft. (4.6m) clear minimum.	
Ceiling Height	15 II. (4.011)	
Windows		
Doors	Overhead co	iling door - 12 ft. (3.7m) x 12 ft. (3.7m)
Interior Construction / Built-In Equipment		
Finishes	Walls	Epoxy paint - eggshell/satin finish.
	Floor	Sealed concrete.
	Base	Resilient.
	Ceiling	Exposed structure - paint.
Plumbing		
HVAC	Provide per 0	Chapter 3.
Fire Protection and Life	Provide per 0	Chapter 3 & 4.
Safety		
Power	Provide per Chapter 3 with the addition of cable reels.	
Lighting	Provide per Chapter 3 with the additions of SL, 5 - 25 fc (50 to 250 lux) ambient, 50 fc (500 lux) task, bi-level or multi-level switching. and occupancy sensors.	
Communication	Telephone Provide per Chapter 3.	
	Data	Provide per Chapter 3.
	CATV	
Security	IDS	
	ACS	
	ССТУ	
Acoustics		
Furnishings and	Storago cabi	note and chalving as required. Large work tables, stools
Equipment	Storage cabinets and shelving, as required. Large work tables, stools, hazaradous material containers, as required.	
Special Requirements Adjacencies/Location	LIA - Object I	Pacajuing/Processing Leading Dock
within Facility	UA - Object Receiving/Processing, Loading Dock.	
	For use during project execution by the appropriate Service agency	
Occupancy	Staff	
	Other	
Min. net ft <sup>2</sup> (m <sup>2</sup> )		

Description / Usage	Entries/Vesti	bules. Provide optional employee entrances as required.	
Ceiling Height	8 ft. (2.4m) minimum.		
Windows	Consider sto	refront system for vision and daylighting into lobbies.	
Doors			
Interior Construction /	Provide rece	ssed walk-off mat system. Bulletin boards.	
Built-In Equipment			
Finishes	Walls	Plaster or GWB - painted (exterior finishes could carry into vestibule).	
	Floor	Hard surface (stone/porcelain tile).	
	Base	Coordinate with floor finish and/or storefront system.	
	Ceiling	Plaster or GWB - painted, decorative ceiling treatment.	
Plumbing		· · · · · · · · · · · · · · · · · · ·	
HVAC	Provide per (	Chapter 3.	
Fire Protection and Life		Chapter 3. Provide flush-mounted fire alarm/mass	
Safety	notification s	ystem remote annunciator and microphone station at main	
	entrance vestibule.		
Power	Provide per Chapter 3.		
Lighting	Provide per Chapter 3 with the addition of an avg. of 0.6 fc (6 lux) and		
	photocell controlled.		
Communication	Telephone		
	Data		
	CATV		
Security	IDS	Provide per Chapter 3 & 4.	
	ACS	Provide per Chapter 3 & 4.	
	ССТУ	Provide per Chapter 3 & 4.	
Acoustics		•	
Furnishings and	Lockers (half	-height), display cases.	
Equipment			
Special Requirements	Provide locker area for visitor item storage.		
Adjacencies/Location			
within Facility			
	For use during project execution by the appropriate Service agency		
Occupancy	Staff		
	Other		
Min. net ft <sup>2</sup> (m <sup>2</sup> )			

#### Table E-79 HRF - Entries/Vestibule

Table E-80	HRF – Publ	ic Restroom
------------	------------	-------------

Ceiling Height       8 ft. (2.4m) minimum.         Windows       Doors         Interior Construction /       Sink vanities, toilet partitions, mirrors, toilet accessories.         Built-In Equipment       Sink vanities, toilet partitions, mirrors, toilet accessories.         Finishes       Walls         Ceramic or porcelain tile (full-height). Provide water-resistant GWB at wet walls.         Floor       Porcelain tile.         Base       Ceramic or porcelain tile.         Ceiling       ACT and/or painted GWB (eggshell/satin finish).         Plumbing       Provide per Chapter 3. Provide af loor drain.         HVAC       Provide per Chapter 3.         Fire Protection and Life       Provide per Chapter 3.         Safety       Provide per Chapter 3.         Power       Provide per Chapter 3 with the addition of emergency lighting with battery backup .         Communication       Telephone         Data       CATV         Security       IDS         ACS       CCTV         Acoustics       Furnishings and Equipment         Special Requirements       Coordinate with Facility Manager when determining soap and paper product dispensing preferences.         Adjacencies/Location       Entries         within Facility       For use during project execution by the appropriate	Description / Usage	Public Restro	ooms. Men's and Women's toilet rooms.
Windows       Doors         Interior Construction /       Sink vanities, toilet partitions, mirrors, toilet accessories.         Built-In Equipment       Sink vanities, toilet partitions, mirrors, toilet accessories.         Finishes       Walls       Ceramic or porcelain tile (full-height). Provide water-resistant GWB at wet walls.         Floor       Porcelain tile.       Base         Ceiling       ACT and/or painted GWB (eggshell/satin finish).         Plumbing       Provide per Chapter 3. Provide wall-mounted urinals, floor-mounted toilets, and lavatories. Provide a floor drain.         HVAC       Provide per Chapter 3.         Fire Protection and Life       Safety         Power       Provide per Chapter 3.         Lighting       Provide per Chapter 3.         Lighting       Provide per Chapter 3.         Communication       Telephone         Data       CATV         Security       IDS         ACS       CCTV         Acoustics       Furnishings and         Equipment       Coordinate with Facility Manager when determining soap and paper product dispensing preferences.         Adjacencies/Location       Entries         Within Facility       For use during project execution by the appropriate Service agen         Occupancy       Staff	Description / Usage		Sonis. Mens and Women's tollet rooms.
Doors         Sink vanities, toilet partitions, mirrors, toilet accessories.           Built-In Equipment         Sink vanities, toilet partitions, mirrors, toilet accessories.           Finishes         Walls         Ceramic or porcelain tile (full-height). Provide water-resistant GWB at wet walls.           Floor         Porcelain tile.         Base           Ceramic or porcelain tile.         Base         Ceramic or porcelain tile.           Ceiling         ACT and/or painted GWB (eggshell/satin finish).           Plumbing         Provide per Chapter 3.         Provide vall-mounted urinals, floor-mounted toilets, and lavatories. Provide vall-mounted urinals, floor-mounted toilets, and lavatories. Provide per Chapter 3.           Safety         Provide per Chapter 3.           Power         Provide per Chapter 3.           Lighting         Provide per Chapter 3.           Lighting         Provide per Chapter 3.           Communication         Telephone           Data         CATV           Security         IDS           ACS         CCTV           Acoustics         Furnishings and           Equipment         Coordinate with Facility Manager when determining soap and paper product dispensing preferences.           Adjacencies/Location         Entries           within Facility         For use during project execution by the app	Ceiling Height	8 ft. (2.4m) m	ninimum.
Interior Construction / Built-In Equipment       Sink vanities, toilet partitions, mirrors, toilet accessories.         Finishes       Walls       Ceramic or porcelain tile (full-height). Provide water- resistant GWB at wet walls.         Floor       Porcelain tile.         Base       Ceramic or porcelain tile.         Ceiling       ACT and/or painted GWB (eggshell/satin finish).         Plumbing       Provide per Chapter 3. Provide wall-mounted urinals, floor-mounted toilets, and lavatories. Provide a floor drain.         HVAC       Provide per Chapter 3.         Fire Protection and Life       Provide per Chapter 3.         Safety       Provide per Chapter 3.         Power       Provide per Chapter 3.         Lighting       Provide per Chapter 3.         Communication       Telephone         Data       CATV         Security       IDS         ACS       CCTV         Accustics       Furnishings and Equipment         Special Requirements       Coordinate with Facility Manager when determining soap and paper product dispensing preferences.         Adjacencies/Location       Entries         Within Facility       For use during project execution by the appropriate Service agen         Occupancy       Staff	Windows		
Built-In Equipment       Valls       Ceramic or porcelain tile (full-height). Provide water-resistant GWB at wet walls.         Floor       Porcelain tile.         Base       Ceramic or porcelain tile.         Ceiling       ACT and/or painted GWB (eggshell/satin finish).         Plumbing       Provide per Chapter 3. Provide wall-mounted urinals, floor-mounted toilets, and lavatories. Provide a floor drain.         HVAC       Provide per Chapter 3.         Fire Protection and Life       Provide per Chapter 3.         Safety       Power         Power       Provide per Chapter 3.         Lighting       Provide per Chapter 3.         Communication       Telephone         Data       CATV         Security       IDS         ACS       CCTV         Acoustics       Furnishings and         Equipment       Coordinate with Facility Manager when determining soap and paper product dispensing preferences.         Adjacencies/Location       Entries         Within Facility       For use during project execution by the appropriate Service agen         Occupancy       Staff	Doors		
Finishes       Walls       Ceramic or porcelain tile (full-height). Provide water-resistant GWB at wet walls.         Floor       Porcelain tile.         Base       Ceramic or porcelain tile.         Ceiling       ACT and/or painted GWB (eggshell/satin finish).         Plumbing       Provide per Chapter 3. Provide wall-mounted urinals, floor-mounted toilets, and lavatories. Provide a floor drain.         HVAC       Provide per Chapter 3.         Fire Protection and Life       Provide per Chapter 3.         Safety       Provide per Chapter 3.         Power       Provide per Chapter 3.         Lighting       Provide per Chapter 3.         Communication       Telephone         Data       CATV         Security       IDS         ACS       CCTV         Acoustics       Furishings and Equipment         Special Requirements       Coordinate with Facility Manager when determining soap and paper product dispensing preferences.         Adjacencies/Location       Entries         within Facility       For use during project execution by the appropriate Service agen         Occupancy       Staff	Interior Construction /	Sink vanities	, toilet partitions, mirrors, toilet accessories.
resistant GWB at wet walls.         Floor       Porcelain tile.         Base       Ceramic or porcelain tile.         Ceiling       ACT and/or painted GWB (eggshell/satin finish).         Plumbing       Provide per Chapter 3. Provide wall-mounted urinals, floor-mounted toilets, and lavatories. Provide a floor drain.         HVAC       Provide per Chapter 3.         Fire Protection and Life       Provide per Chapter 3.         Safety       Provide per Chapter 3.         Power       Provide per Chapter 3.         Lighting       Provide per Chapter 3.         Communication       Telephone         Data       CATV         Security       IDS         Accs       CCTV         Acoustics       Furnishings and         Equipment       Special Requirements         Special Requirements       Coordinate with Facility Manager when determining soap and paper product dispensing preferences.         Adjacencies/Location       Entries         Within Facility       For use during project execution by the appropriate Service agen         Occupancy       Staff	Built-In Equipment		
Floor       Porcelain tile.         Base       Ceramic or porcelain tile.         Ceiling       ACT and/or painted GWB (eggshell/satin finish).         Plumbing       Provide per Chapter 3.       Provide a floor drain.         HVAC       Provide per Chapter 3.       Provide a floor drain.         HVAC       Provide per Chapter 3.       Provide a floor drain.         HVAC       Provide per Chapter 3.       Provide per Chapter 3.         Safety       Provide per Chapter 3.       Provide per Chapter 3.         Lighting       Provide per Chapter 3.       Provide per Chapter 3.         Communication       Telephone       Data         Data       CATV       Security       IDS         Security       IDS       CCTV         Accs       CCTV       Accs         Furnishings and Equipment       Coordinate with Facility Manager when determining soap and paper product dispensing preferences.       Adjacencies/Location         Within Facility       For use during project execution by the appropriate Service agen Occupancy         Staff       For use during project execution by the appropriate Service agen Occupancy	Finishes	Walls	· · · · · · · · · · · · · · · · · · ·
Base       Ceramic or porcelain tile.         Ceiling       ACT and/or painted GWB (eggshell/satin finish).         Plumbing       Provide per Chapter 3. Provide af loor drain.         HVAC       Provide per Chapter 3.         Fire Protection and Life       Provide per Chapter 3.         Safety       Power         Power       Provide per Chapter 3.         Lighting       Provide per Chapter 3.         Lighting       Provide per Chapter 3.         Communication       Telephone         Data       CATV         Security       IDS         ACS       CCTV         Acoustics       Furnishings and         Equipment       Coordinate with Facility Manager when determining soap and paper product dispensing preferences.         Adjacencies/Location       Entries         within Facility       For use during project execution by the appropriate Service agen         Occupancy       Staff			resistant GWB at wet walls.
Ceiling         ACT and/or painted GWB (eggshell/satin finish).           Plumbing         Provide per Chapter 3. Provide wall-mounted urinals, floor-mounted toilets, and lavatories. Provide a floor drain.           HVAC         Provide per Chapter 3.           Fire Protection and Life         Provide per Chapter 3.           Safety         Power           Provide per Chapter 3.           Lighting         Provide per Chapter 3.           Communication         Telephone           Data         CATV           Security         IDS           ACS         CCTV           Acoustics         Furnishings and Equipment           Special Requirements         Coordinate with Facility Manager when determining soap and paper product dispensing preferences.           Adjacencies/Location within Facility         For use during project execution by the appropriate Service agen Occupancy		Floor	Porcelain tile.
Plumbing       Provide per Chapter 3. Provide wall-mounted urinals, floor-mounted toilets, and lavatories. Provide a floor drain.         HVAC       Provide per Chapter 3.         Fire Protection and Life       Provide per Chapter 3.         Safety       Power         Power       Provide per Chapter 3.         Lighting       Provide per Chapter 3.         Communication       Telephone         Data       CATV         Security       IDS         ACS       CCTV         Acoustics       Furnishings and         Equipment       Sopecial Requirements         Special Requirements       Coordinate with Facility Manager when determining soap and paper product dispensing preferences.         Adjacencies/Location       Entries         Within Facility       For use during project execution by the appropriate Service agen Occupancy         Staff       Other		Base	Ceramic or porcelain tile.
toilets, and lavatories. Provide a floor drain.         HVAC       Provide per Chapter 3.         Fire Protection and Life       Provide per Chapter 3.         Safety       Provide per Chapter 3.         Lighting       Provide per Chapter 3 with the addition of emergency lighting with battery backup .         Communication       Telephone         Data       CATV         Security       IDS         ACS       CCTV         Acoustics       Furnishings and Equipment         Special Requirements       Coordinate with Facility Manager when determining soap and paper product dispensing preferences.         Adjacencies/Location       Entries         within Facility       For use during project execution by the appropriate Service agen         Occupancy       Staff			
HVAC       Provide per Chapter 3.         Fire Protection and Life       Provide per Chapter 3.         Safety       Provide per Chapter 3.         Power       Provide per Chapter 3.         Lighting       Provide per Chapter 3 with the addition of emergency lighting with battery backup .         Communication       Telephone         Data       CATV         Security       IDS         ACS       CCTV         Acoustics       Furnishings and Equipment         Special Requirements       Coordinate with Facility Manager when determining soap and paper product dispensing preferences.         Adjacencies/Location       Entries         Within Facility       For use during project execution by the appropriate Service agen Occupancy         Staff       Other	Plumbing		
Fire Protection and Life       Provide per Chapter 3.         Safety       Provide per Chapter 3.         Power       Provide per Chapter 3 with the addition of emergency lighting with battery backup .         Communication       Telephone         Data       CATV         Security       IDS         ACS       CCTV         Acoustics       Furnishings and Equipment         Special Requirements       Coordinate with Facility Manager when determining soap and paper product dispensing preferences.         Adjacencies/Location within Facility       For use during project execution by the appropriate Service agen         Occupancy       Staff			
Safety       Provide per Chapter 3.         Lighting       Provide per Chapter 3 with the addition of emergency lighting with battery backup.         Communication       Telephone         Data       CATV         Security       IDS         ACS       CCTV         Acoustics       Furnishings and Equipment         Special Requirements       Coordinate with Facility Manager when determining soap and paper product dispensing preferences.         Adjacencies/Location within Facility       Entries         Occupancy       Staff         Other       Other	HVAC		
Power       Provide per Chapter 3.         Lighting       Provide per Chapter 3 with the addition of emergency lighting with battery backup .         Communication       Telephone         Data       CATV         Security       IDS         ACS       CCTV         Acoustics       CCTV         Furnishings and       Equipment         Special Requirements       Coordinate with Facility Manager when determining soap and paper product dispensing preferences.         Adjacencies/Location       Entries         Within Facility       For use during project execution by the appropriate Service agen         Occupancy       Staff	Fire Protection and Life	Provide per (	Chapter 3.
Lighting       Provide per Chapter 3 with the addition of emergency lighting with battery backup .         Communication       Telephone         Data       CATV         Security       IDS         ACS       CCTV         Acoustics       CCTV         Furnishings and       Equipment         Special Requirements       Coordinate with Facility Manager when determining soap and paper product dispensing preferences.         Adjacencies/Location       Entries         Within Facility       For use during project execution by the appropriate Service agen         Occupancy       Staff	Safety		
battery backup .         Communication       Telephone         Data       CATV         Security       IDS         ACS       CCTV         Acoustics       CCTV         Furnishings and       Equipment         Special Requirements       Coordinate with Facility Manager when determining soap and paper product dispensing preferences.         Adjacencies/Location within Facility       Entries         For use during project execution by the appropriate Service agen         Occupancy       Staff         Other       Other	Power	• •	
Communication       Telephone         Data       Data         CATV       CATV         Security       IDS         ACS       CCTV         Acoustics       CCTV         Furnishings and       Equipment         Special Requirements       Coordinate with Facility Manager when determining soap and paper product dispensing preferences.         Adjacencies/Location       Entries         within Facility       For use during project execution by the appropriate Service agen         Occupancy       Staff         Other       Other	Lighting		
Data         CATV         Security       IDS         ACS         CCTV         Acoustics         Furnishings and         Equipment         Special Requirements         Coordinate with Facility Manager when determining soap and paper product dispensing preferences.         Adjacencies/Location         within Facility         For use during project execution by the appropriate Service agen         Occupancy       Staff         Other			
CATV         Security       IDS         ACS         CCTV         Acoustics         Furnishings and         Equipment         Special Requirements         Coordinate with Facility Manager when determining soap and paper product dispensing preferences.         Adjacencies/Location         within Facility         For use during project execution by the appropriate Service agen         Occupancy       Staff	Communication	Telephone	
Security       IDS         ACS       CCTV         Acoustics       Furnishings and         Equipment       Coordinate with Facility Manager when determining soap and paper product dispensing preferences.         Adjacencies/Location within Facility       Entries         For use during project execution by the appropriate Service agen         Occupancy       Staff         Other       Other		Data	
ACS         CCTV         Acoustics         Furnishings and         Equipment         Special Requirements         Coordinate with Facility Manager when determining soap and paper product dispensing preferences.         Adjacencies/Location within Facility         For use during project execution by the appropriate Service agen         Occupancy       Staff         Other		CATV	
CCTV         Acoustics         Furnishings and         Equipment         Special Requirements         Coordinate with Facility Manager when determining soap and paper product dispensing preferences.         Adjacencies/Location within Facility         For use during project execution by the appropriate Service agen         Occupancy       Staff         Other	Security	IDS	
Acoustics       Furnishings and         Equipment       Equipment         Special Requirements       Coordinate with Facility Manager when determining soap and paper product dispensing preferences.         Adjacencies/Location within Facility       Entries         For use during project execution by the appropriate Service agen         Occupancy       Staff         Other       Other		ACS	
Furnishings and       Equipment         Special Requirements       Coordinate with Facility Manager when determining soap and paper product dispensing preferences.         Adjacencies/Location within Facility       Entries         For use during project execution by the appropriate Service agen         Occupancy       Staff         Other		ССТУ	
Equipment       Coordinate with Facility Manager when determining soap and paper product dispensing preferences.         Adjacencies/Location within Facility       Entries         For use during project execution by the appropriate Service agen Occupancy       Staff         Other       Other	Acoustics		
product dispensing preferences.         Adjacencies/Location within Facility       Entries         For use during project execution by the appropriate Service agen         Occupancy       Staff         Other	-		
within Facility         For use during project execution by the appropriate Service agen         Occupancy       Staff         Other	Special Requirements		
For use during project execution by the appropriate Service agen           Occupancy         Staff           Other         Other	-		
Occupancy Staff Other		For use during project execution by the appropriate Service agency	
Other	Occupancy		
		Other	
Min. net ft <sup>-</sup> (m <sup>-</sup> )	Min. net ft <sup>2</sup> (m <sup>2</sup> )		

Table E-81	HRF – Staff	Restrooms
------------	-------------	-----------

Description / Usage	Staff Restroo	oms. Toilet facilities for faciility staff.	
Joseff Plient, Couge			
Ceiling Height	8 ft. (2.4m) n	8 ft. (2.4m) minimum.	
Windows			
Doors			
Interior Construction /	Sink vanities	, toilet partitions (at multiple toilets), lockers, mirrors, toilet	
Built-In Equipment	accessories.		
Finishes	Walls	Ceramic or porcelain tile (full-height). Provide water-	
		resistant GWB at wet walls.	
	Floor	Porcelain tile.	
	Base	Ceramic or porcelain tile.	
	Ceiling	ACT and/or painted GWB (eggshell/satin finish).	
Plumbing		Chapter 3. Provide wall-mounted urinals, floor-mounted	
_		avatories. Provide a floor drain.	
HVAC	Provide per (	Chapter 3.	
Fire Protection and Life	Provide per (	Chapter 3.	
Safety			
Power	Provide per Chapter 3.		
Lighting	Provide per (	Provide per Chapter 3 with the addition of emergency lighting with	
	battery backup.		
Communication	Telephone		
	Data		
	CATV		
Security	IDS		
	ACS		
	ССТУ		
Acoustics			
Furnishings and			
Equipment			
Special Requirements	Coordinate with Facility Manager when determining soap and paper		
	product dispensing preferences.		
Adjacencies/Location	Administrativ	Administrative areas (non-public areas).	
within Facility			
	For use during project execution by the appropriate Service agency		
Occupancy	Staff		
	Other		
Min. net ft <sup>2</sup> (m <sup>2</sup> )			

Table E-82	HRF –	Janitorial	Space
------------	-------	------------	-------

Description / Usage	Janitorial Spa	ace. Space for custodial supplies and equipment.
Ceiling Height	8 ft. (2.4m) clear minimum.	
Windows		
Doors		
Interior Construction /	Include mop/	/broom rack, utility shelf.
Built-In Equipment		
Finishes	Walls	Ceramic tile wainscot (48 ft. high; 1.2m) or fiber-reinforced or rigid vinyl panel wall protection wainscot (4 ft. high; 1.2m). Epoxy paint - semi-gloss finish above.
	Floor	Porcelain tile or sealed concrete.
	Base	Porcelain or ceramic tile (coordinate with wall/floor).
	Ceiling	Exposed structure - paint.
Plumbing	Provide per Chapter 3. Provide a mop sink, floor drain, and keyed hose bibb.	
HVAC	Provide per Chapter 3.	
Fire Protection and Life	Provide per Chapter 3.	
Safety		
Power	Provide per Chapter 3.	
Lighting	Provide per Chapter 3.	
Communication	Telephone	
	Data	
	CATV	
Security	IDS	
	ACS	
	ссти	
Acoustics		
Furnishings and Equipment	Storage cabinet (optional).	
Special Requirements		
Adjacencies/Location within Facility	Restrooms, Public areas.	
	For use during project execution by the appropriate Service agency	
Occupancy	Staff	
	Other	
Min. net ft <sup>2</sup> (m <sup>2</sup> )		

Description / Usage	Facilities Management Storage. Space used to store surplus building		
	products/supplies such as light bulbs, paints, cleaning and paper		
	products.		
Ceiling Height	8 ft. (2.4m) c	8 ft. (2.4m) clear minimum	
Windows			
Doors			
Interior Construction /			
Built-In Equipment			
Finishes	Walls	Paint - eggshell/satin finish.	
	Floor	Sealed concrete.	
	Base	Resilient.	
	Ceiling	Exposed structure - paint.	
Plumbing			
HVAC	Provide per	Chapter 3.	
Fire Protection and Life	Provide per (	Provide per Chapter 3.	
Safety			
Power	Provide per (	Provide per Chapter 3.	
Lighting	Provide per	Provide per Chapter 3.	
Communication	Telephone		
	Data		
	CATV		
Security	IDS		
	ACS		
	ССТУ		
Acoustics			
Furnishings and	Storage cabi	Storage cabinets, flammable cabinets, as required.	
Equipment	g		
Special Requirements			
Adjacencies/Location	Facility Mana	Facility Manager office, Loading dock.	
within Facility			
·	For use dur	For use during project execution by the appropriate Service agency	
Occupancy	Staff		
	Other		
Min. net ft <sup>2</sup> (m <sup>2</sup> )			

#### Table E-84 HRF – Elevators

Description / Usage	Elevators. E	levator meeting all IBC requirements at each floor.	
Ceiling Height	8 ft. (2.4) mir	8 ft. (2.4) minimum.	
Windows			
Doors			
Interior Construction /			
Built-In Equipment			
Finishes	Walls	Stainless steel or plastic laminate panels.	
	Floor	Hard surface (stone/porcelain tile, etc.) or resilient.	
		Continue adjacent space floor finish.	
	Base	Stainless steel (cab finish).	
	Ceiling	Panels as offered by elevator manufacturer.	
Plumbing	Provide per (	Chapter 3.	
HVAC	Provide per (	Chapter 3.	
Fire Protection and Life	Provide per (	Chapter 3.	
Safety			
Power	Provide per (	Chapter 3.	
Lighting	Provide per Chapter 3 with the addition of an avg. of 5 fc (50 lux)		
	ambient.		
Communication	Telephone	Provide per Chapter 3.	
	Data		
	CATV		
Security	IDS		
	ACS		
	ССТУ		
Acoustics			
Furnishings and			
Equipment			
Special Requirements		1	
Adjacencies/Location	Entries, publi	Entries, public areas.	
within Facility			
	For use during project execution by the appropriate Service agency		
Occupancy	Staff		
	Other		
Min. net ft <sup>2</sup> (m <sup>2</sup> )			

Table E-85	HRF – Freight	Elevator
------------	---------------	----------

Description / Usage	Freight Fleva	ator. Elevator used to convey oversize displays, artifacts,	
Description / Usage	equipment, etc.		
Ceiling Height			
Windows			
Doors	_		
Interior Construction /	_		
Built-In Equipment		Ctainland staal namela (nyayida haaka fay nyataatiya hlankat	
Finishes	Walls	Stainless steel panels (provide hooks for protective blanket installation).	
	Floor	Resilient or sealed concrete.	
	Base	Stainless steel.	
	Ceiling	Panels as offered by elevator manufacturer.	
Plumbing	Provide per (	Chapter 3.	
HVAC	Provide per (	Chapter 3.	
Fire Protection and Life	Provide per (	Chapter 3.	
Safety			
Power	Provide per (	Provide per Chapter 3.	
Lighting	Provide per Chapter 3 with the addition of an avg. of 5 fc (50 lux) ambient.		
Communication	Telephone	Provide per Chapter 3.	
	Data		
	CATV		
Security	IDS		
	ACS		
	ССТУ		
Acoustics			
Furnishings and			
Equipment			
Special Requirements			
Adjacencies/Location	Loading docl	Loading dock.	
within Facility	3.000		
, 	For use duri	For use during project execution by the appropriate Service agency	
Occupancy	Staff		
	Other		
Min. net ft <sup>2</sup> (m <sup>2</sup> )			

Table E-86 HRF –	Elevator Equipment Room
------------------	-------------------------

Description / Usage	Elevator Equ	ipment Room(s). Room housing required elevator
Description / Usage	equipment.	
Ceiling Height	Exposed - 8 ft. (2.4) clear minimum.	
Windows		
Doors		
Interior Construction /		
Built-In Equipment		
Finishes	Walls	Paint - eggshell/satin finish.
	Floor	Sealed concrete.
	Base	Resilient.
	Ceiling	Exposed structure - paint.
Plumbing	Provide per C	
HVAC	Provide per C	Chapter 3.
Fire Protection and Life	Provide per Chapter 3.	
Safety		
Power	Provide per Chapter 3.	
Lighting	Provide per Chapter 3.	
Communication	Telephone	
	Data	
	CATV	
Security	IDS	
	ACS	
	ССТУ	
Acoustics		
Furnishings and		
Equipment		
Special Requirements		
Adjacencies/Location	Elevator, Freight Elevator.	
within Facility		
	For use during project execution by the appropriate Service agency	
Occupancy	Staff	
	Other	
Min. net ft <sup>2</sup> (m <sup>2</sup> )		

Table E-87	HRF – Stairwells
------------	------------------

Description / Usage	Stairwells	
Ceiling Height	Varies.	
Windows		
Doors		
Interior Construction /		
Built-In Equipment		
Finishes	Walls	Paint - eggshell/satin finish.
	Floor	Sealed concrete with resilient stair system (treads, risers)
	Base	Resilient.
	Ceiling	Exposed structure - paint.
Plumbing		
HVAC	Provide per Chapter 3.	
Fire Protection and Life	Provide per Chapter 3.	
Safety		
Power		
Lighting	Provide per Chapter 3.	
Communication	Telephone	
	Data	
	CATV	
Security	IDS	
	ACS	
	ССТУ	
Acoustics		
Furnishings and Equipment		
Special Requirements	Locate per Life Safety requirements.	
Adjacencies/Location		
within Facility		
	For use during project execution by the appropriate Service agency	
Occupancy	Staff	
	Other	
Min. net ft <sup>2</sup> (m <sup>2</sup> )		

Description / Usage	Electrical Ro	om. Room housing electrical panels and equipment.
Ceiling Height	8 ft. (2.4m) c	lear minimum.
Windows		
Doors		
Interior Construction /		
Built-In Equipment		
Finishes	Walls	Paint - eggshell/satin finish.
	Floor	Sealed concrete.
	Base	Resilient.
	Ceiling	Exposed structure - paint.
Plumbing		
HVAC	Provide per (	Chapter 3.
Fire Protection and Life	Provide per Chapter 3.	
Safety		
Power	Provide per Chapter 3.	
Lighting	Provide per Chapter 3.	
Communication	Telephone	
	Data	
	CATV	
Security	IDS	
	ACS	
	ССТУ	
Acoustics		
Furnishings and		
Equipment		
Special Requirements		
Adjacencies/Location		
within Facility		
-	For use dur	ing project execution by the appropriate Service agency
Occupancy	Staff	
	Other	
Min. net ft <sup>2</sup> (m <sup>2</sup> )		

Table E-89	HRF –	Telecommunications/Server Room
------------	-------	--------------------------------

Description / Usage	Telecommun	ications/Server Room. Room to house communications	
Description / Usage	distribution. May include SIPR and JWICS.		
Ceiling Height	9 ft. (2.7m) clear minimum.		
Windows			
Doors			
Interior Construction /			
Built-In Equipment	Walls	Deint eggebell/estin finish	
Finishes	Floor	Paint - eggshell/satin finish. Sealed concrete.	
	Base	Resilient.	
	Ceiling	Exposed structure - paint.	
Plumbing			
HVAC	Provide per (		
Fire Protection and Life	Provide per (	Chapter 3.	
Safety			
Power	Provide per Chapter 3.		
Lighting		Chapter 3 with the addition of 50 fc (500 lux) per	
	telecommunications UFC, and bi-level or multi-level switching.		
Communication	Telephone		
	Data	Coordinate requirements for exrtra server racks for	
		separate system for artifact area.	
	CATV		
Security	IDS		
	ACS		
	ССТУ		
Acoustics			
Furnishings and			
Equipment			
Special Requirements	1		
Adiacencies/Location	ESS Closet		
within Facility			
	For use during project execution by the appropriate Service age		
Occupancy	Staff		
	Stan		
	Other		
Min. net ft <sup>2</sup> (m <sup>2</sup> )			

Description / Usage	Server Room	. May co-locate with IT personnel.
		, , , , , , , , , , , , , , , , , , ,
Ceiling Height	8 ft. (2.4m) minimum.	
Windows		
Doors		
Interior Construction /		
Built-In Equipment		
Finishes	Walls	Paint - eggshell/satin finish.
	Floor	Resilient.
	Base	Resilient.
	Ceiling	ACT.
Plumbing		
HVAC	Provide per 0	Chapter 3.
Fire Protection and Life	Provide per Chapter 3.	
Safety		
Power	Provide per Chapter 3.	
Lighting		Chapter 3 with the addition of 50 fc (500 lux) per
	telecommunications UFC, and bi-level or multi-level switching.	
Communication	Telephone Provide per Chapter 3.	
	Data	Provide per Chapter 3. Coordinate requirements with
		telcom room for additional servers.
	CATV	
Security	IDS	
	ACS	
	ССТУ	
Acoustics		
Furnishings and		
Equipment		
Special Requirements		
Adjacencies/Location		
within Facility		
	For use during project execution by the appropriate Service agency	
Occupancy	Staff	
	Other	
Min. net ft <sup>2</sup> (m <sup>2</sup> )		

### Table E-91 HRF – ESS Closet

Description / Usage	ESS Closet	Room to house electronic security system equipment.	
beschphon / osuge			
Ceiling Height	8 ft. (2.4m) c	lear minimum	
Windows	, , ,		
Doors			
Interior Construction /			
Built-In Equipment			
Finishes	Walls	Paint - eggshell/satin finish	
	Floor	Sealed concrete.	
	Base	Resilient.	
	Ceiling	Exposed structure - paint.	
Plumbing			
HVAC	Provide per 0	Chapter 3.	
Fire Protection and Life	Provide per 0	Provide per Chapter 3.	
Safety			
Power	Provide per Chapter 3.		
Lighting	Provide per Chapter 3 with the addition of 50 fc (500 lux) per telecommunications UFC, and bi-level or multi-level switching.		
Communication	Telephone		
	Data		
	CATV		
Security	IDS	Provide per Chapter 3 & 4.	
	ACS	Provide per Chapter 3 & 4.	
	ССТУ	Provide per Chapter 3 & 4.	
Acoustics			
Furnishings and			
Equipment			
Special Requirements			
Adjacencies/Location	Telecom Room		
within Facility			
	For use during project execution by the appropriate Service agency		
Occupancy	Staff		
	Other		
Min. net ft <sup>2</sup> (m <sup>2</sup> )			

Description / Usage	Mechanical H	coom. Room housing HVAC equipment.	
Ceiling Height	9 ft. (2.7m) cl	ear minimum.	
Windows			
Doors			
Interior Construction /			
Built-In Equipment			
Finishes	Walls	Paint - eggshell/satin finish.	
	Floor	Sealed concrete.	
	Base	Resilient.	
	Ceiling	Exposed structure - paint.	
Plumbing	Provide per C		
HVAC	Provide per C	Chapter 3.	
Fire Protection and Life	Provide per C	Provide per Chapter 3.	
Safety			
Power	Provide per C	Chapter 3.	
Lighting	Provide per Chapter 3.		
Communication	Telephone		
	Data		
	CATV		
Security	IDS		
	ACS		
	ССТУ		
Acoustics			
Furnishings and			
Equipment			
Special Requirements			
Adjacencies/Location			
within Facility			
	For use during project execution by the appropriate Service agency		
Occupancy	Staff		
	Other		
Min. net ft <sup>2</sup> (m <sup>2</sup> )			

## Table E-92 HRF – Mechanical Room

Description / Usage	Shipping/Re	ceiving. Receiving, unpacking and packing of all packages.
Ceiling Height	10 ft. (3.0m) clear minimum.	
Windows		
Doors	Mininum 8 ft. (2.4m) wide x 8 ft. (2.4m) high rolling door.	
Interior Construction /		
Built-In Equipment		
Finishes	Walls	Impact resistant wallcovering wainscot (4 ft. (1.2m) high), epoxy paint (eggshell/satin finish) above.
	Floor	Sealed concrete.
	Base	Resilient.
	Ceiling	Exposed structure - paint.
Plumbing		
HVAC	Provide per Chapter 3.	
Fire Protection and Life	Provide per Chapter 3.	
Safety		
Power	Provide per Chapter 3.	
Lighting	Provide per Chapter 3 with the addition of an avg. of 30 fc (300 lux) ambient and bi-level or multilevel switching.	
Communication	Telephone	
	Data	
	CATV	
Security	IDS	Provide per Chapter 3 & 4.
	ACS	Provide per Chapter 3 & 4.
	ССТУ	Provide per Chapter 3 & 4.
Acoustics		
Furnishings and		
Equipment		
Special Requirements	1	
Adjacencies/Location	Loading doc	k.
within Facility	-	
	For use dur	ing project execution by the appropriate Service agency
Occupancy	Staff	
	Other	
Min. net ft <sup>2</sup> (m <sup>2</sup> )		

# Table E-93 HRF – Shipping/Receiving

Description / Usage	Recycling Room. Easily accessible room dedicated to collection and storage of materials for recycling. Includes paper, corrugated		
	cardboard, glass, plastics and metals.		
Ceiling Height	8 ft. (2.4m) clear minimum.		
Windows			
Doors			
Interior Construction /			
Built-In Equipment			
Finishes	Walls	Epoxy paint - eggshell/satin finish.	
	Floor	Sealed concrete.	
	Base	Resilient.	
	Ceiling	Exposed structure - paint.	
Plumbing			
HVAC	Provide per Chapter 3.		
Fire Protection and Life	Provide per Chapter 3.		
Safety			
Power	Provide per Chapter 3.		
Lighting	Provide per Chapter 3.		
Communication	Telephone		
	Data		
	CATV		
Security	IDS		
	ACS		
	ссти		
Acoustics			
Furnishings and Equipment			
Special Requirements	Coordinate recycling container sizes used by HRF.		
Adjacencies/Location within Facility	Loading dock.		
	For use during project execution by the appropriate Service agency		
Occupancy	Staff		
	Other		
Min. net ft <sup>2</sup> (m <sup>2</sup> )			

Description / Usage	Equipment Storage Area. General storage area for forklift, pallet jacks	
beschption / osuge	and carts to support facility.	
Ceiling Height	15 ft. (4.6m) clear minimum.	
Windows		
Doors	Overhead coiling door - 12 ft (3.7m) x 12 ft. (3.7m).	
Interior Construction /		
Built-In Equipment		
Finishes	Walls	Epoxy paint - eggshell/satin finish.
	Floor	Sealed concrete.
	Base	Resilient.
	Ceiling	Exposed structure - paint.
Plumbing	Ĭ	,
HVAC	Provide per Chapter 3.	
Fire Protection and Life	Provide per Chapter 3.	
Safety		
Power	Provide per Chapter 3.	
Lighting	Provide per Chapter 3 with vacancy sensor.	
Communication	Telephone	
	Data	
	CATV	
Security	IDS	
	ACS	
	ССТУ	
Acoustics		
Furnishings and		
Equipment		
Special Requirements		
Adjacencies/Location	Loading dock.	
within Facility		
	For use during project execution by the appropriate Service agency	
Occupancy	Staff	
	Other	
Min. net ft <sup>2</sup> (m <sup>2</sup> )		

Description / Usage	Loading Doc	k(s). Area for shipping/receiving as well as building waste	
Description / Usage	removal.		
Ceiling Height	Varies.		
Windows			
Doors	Minimum 8 ft. (2.4m) wide x 8 ft. (2.4m) high coiling overhead door.		
Doors	Provide personnel door.		
Interior Construction /			
Built-In Equipment			
Finishes	Walls	High Performance Architectural Coating (HIPAC). Service	
Finisnes	<b>vv</b> alis	corridors leading to loading dock to receive impact	
		resistant wallcovering wainscot (4 ft. (1.2m) high).	
	Floor	Sealed concrete.	
	Base		
	Ceiling	Exposed structure - paint.	
<u> Diumbina</u>		· · ·	
Plumbing	Provide per Chapter 3. Provide washing machine hook-up if required by		
	end user. If restroom is required in this area by end user, verify if		
	shower is also required.		
HVAC	Provide per Chapter 3. If loading dock is enclosed, provide a unit heater		
	or infrared heater at the entrance of the loading dock, and a vehicle		
	exhaust removal system for trucks.		
Fire Protection and Life	Provide per (	Chapter 3.	
Safety			
Power	Provide per Chapter 3. Provide washer and dryer connections.		
Lighting	Provide per Chapter 3 with the addition of an avg. of 10 fc (100 lux) and		
	photocell controlled.		
Communication	Telephone		
	Data		
	CATV		
Security	IDS	Provide per Chapter 3 & 4.	
	ACS	Provide per Chapter 3 & 4.	
	ССТУ	Provide per Chapter 3 & 4.	
Acoustics			
Furnishings and			
Equipment			
Special Requirements			
Adjacencies/Location			
within Facility			

	For use during project execution by the appropriate Service agency	
Occupancy	Staff	
	Other	
Min. net ft <sup>2</sup> (m <sup>2</sup> )		